

CRYSTAL SPECIFICATION

Customer : _______华强聚丰______

Customer P/N : _____

TKD P/N : <u>CD05M024576RD1</u>

Product Description : 49S-24.576-20-20

Issue Date : <u>2018.12.28</u>

CUSTOMER'S APPROVAL

APPROVAL	CHECKED	CONFORM

(PLEASE RETURN A COPY WITH APPOVAL

Hubei TKD Electronic Technology Co.,LTD

湖北泰晶电子科技股份有限公司

APPROVED	DESIGNER
代 伟	苏婷婷

SALE: TEL: 0722-3309660 FAX: 0722-3309768 QCD: TEL: 0722-3308231 FAX: 0722-3309768 FAE: TEL: 0755-27328651 FAX: 0755-27328001



New revision 2018-12-28 Sutingting DailWei	REV.	Description of Revision History	Date	Designer	Checked By



CRYSTAL SPECIFICATION

Description: Quartz Crystal
 Nominal Frequency: 24.576000MHz
 Oscillation Mode: Fundamental

4. Cutting Mode: AT cut

5. Measurement Instrument: S&A 250B(Measured FL)

6. Electrical Characteristics: [1]Operation Conditions:

Item	Symbol	MIN.	TYP.	MAX.	Unit	Condition
Operating Temperature Range	Topt	-40		85	$^{\circ}$	
Storage Temperature Range	Tstg	-55		105	$^{\circ}$	
Load Capacitance	CL		20		pF	
Drive Level	DL	0.1		100	uW	

[2]Frequency Stability:

[]						
Item	Symbol	MIN.	TYP.	MAX.	Unit	Condition
Tolerance	dF/Fo	-20		20	ppm	Refer to Center Frequency@25±3℃
Stability Over Temperature	dF/F25	-30		30	ppm	Refer to Operating Temperature @-40~+85℃
Aging	dF/F25	-3		3	ppm	Per Year

dF/Fo:Frequency Deviation Refer to Center Frequency dF/F25:Frequency Deviation Refer to 25°C Frequency

[3]Electrical Performance:

Item	Symbol	MIN.	TYP.	MAX.	Unit	Condition
Equivalent Series Resistance	ESR			30	Ω	@Series
Shunt Capacitance	C0			7	pF	
Insulation Resistance	IR	500			ΜΩ	@DC 100 Volt

7. Marking:Laser

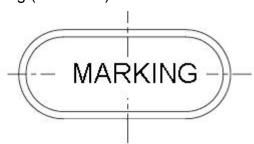
TKD :Company Logo

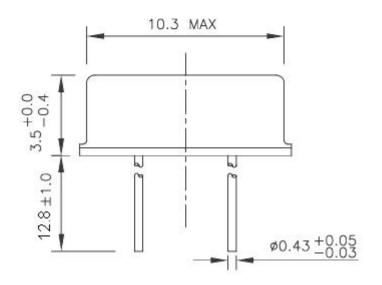
24.576:Nominal Frequency

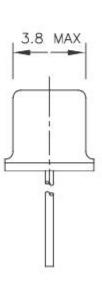
TKD24.576

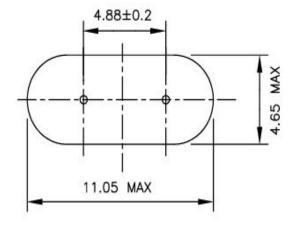


8. Outline drawing (unit: mm)











9. Reliability	Specification	
Test Item	Condition of test	Performance
rest item	Condition of lest	Requirements
Tensile Strength	The unit's lead wire should withstand a tensile force applied to the	ne There should be no
Termination	termination in the direction of its draw-out axis of up to 100	g abnormalities detected on
	maintained as is for 10±2s	the unit
Solder ability	The lead is immersed in a 235±5℃ solder bath within 2±0	5 A new uniform coating of
	seconds.	solder shall cover min
		mun 95% of the surface
		being immersed.
Vibration	Endurance condition by a frequency sweep shall be made. The	(1).Frequency
	entire frequency range from 10HZ to 50HZ and return to	Change:±5ppm
	10HZ,shall be transverseb in 1min. Amplitude(total	(2).Resistance:±15%
	excursion):1.5mm this motion shall be applied for a period of 2h	
D	each of 3 mutually perpendicular axes(a total of 6h)	(4) 5
Drop	Form 70cm height 3 times on 3cm hard wooden floor	(1).Frequency
		Change:±5ppm
Shock	Peak acceleration:981m/s ² duration of the pulse :6ms thro	(2).Resistance:±15%
SHOCK	successive shocks shall be applied in both direction of 3 mutua	` ' ' '
	perpendicular axes(a total of 18 shocks)	(2).Resistance:±15%
Damp heat	The unit shall be stored at a temperature of 40±2°C with relati	` '
Damp neat	humidity of 90%to95% for 48h, then it shall be subjected	, , , ,
	standard atmospheric conditions for 1 \sim 2h after which	•
	measurement shall be made.	(2).1 (colotarioc.± 10 /0
Dry heat	The unit shall be stored at a temperature of 100℃±5℃ for 24	h, (1).Frequency
	then it shall be subjected to standard atmospheric conditions	or Change:±5ppm
	1 \sim 2h after which measurement shall be made.	(2).Resistance:±15%
Cold	The unit shall be stored at a temperature of-40°C±5°C for 48h, the	en (1).Frequency
	it shall be subjected to standard atmospheric conditions $$ for 1 \sim 2	th Change:±5ppm
	after which measurement shall be made.	(2).Resistance:±15%
Aging	The unit shall be stored at a temperature of $85^\circ\!\!\!\mathrm{C}\pm\!\!\!5^\circ\!\!\!\mathrm{C}$ for 7d then	t Refer to verdict
	shall be subjected to standard atmospheric conditions $$ for 1 \sim 2h	specification
	after which measurement shall be made.	
Temperature	The unit shall be subjected to 5 successive change of temperatu	
cycling	cycles, each as show in table below,then it shall be subjected	
	standard atmospheric conditions for 1 \sim 2h after which	:h
	measurement shall be made	
	Temperature Duration	
	1 -40°C±3°C 30min	
	2 Standard atmospheric Within 30s	
	conditions	
	3 100°C±3°C 30min	
	4 Standard atmospheric Within 30s	
	conditions	



Test Item	Condition of test	Performance Requirements	
Sealing	The crystal filter unit shall be immersed in a industry alcohol for		
	5±0.5 minutes then 25±3℃ 1~2 Hr before testing	Resistance>500MΩ	
Resistance to	J	Refer to verdict	i
soldering heat		specification	
	PEAK 10S MAX		
	265 TO 200 TO 200 TO 150 TO 40 TO 90 S 60TO 120 S 25 TO Peak : 360s TIME (Seconds) Total : 420S		
	Reflow soldering cure see the chart.		
	Soldering iron method:		
	Bit temperature: 350 ℃±10 ℃		
	Application time of soldering iron:5s Max		



