


DATASHEET

1.8mm Round Subminiature Chip Phototransistor

PT42-21B/TR8



Features

- Fast response time
- High photo sensitivity
- Small junction capacitance
- Package in 12mm tape on 7" diameter reels.
- Pb free
- The product itself will remain within RoHS compliant version.

Descriptions

• PT42-21B/TR8 is a phototransistor in miniature SMD package which is molded in a black plastic with spherical top view lens.

The device is spectrally matched to infrared emitting diode.

Applications

- Miniature switch
- Counters and sorter
- Position sensor
- Infrared applied system

Device Selection Guide

Part Category	Chip Material	Lens Color	
PT	Silicon	Black	

il.

www.everlight.com

Copyright © 2013, Everlight All Rights Reserved. Release Date : 6/22/2013. Issue No:DPT-0000225 Rev:4

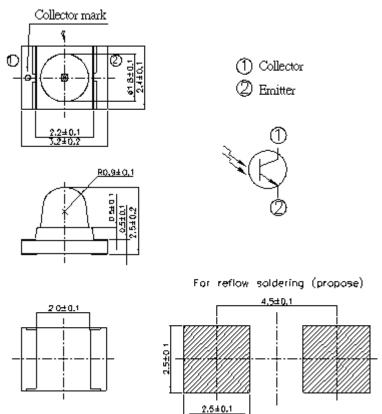
Revision : 4

Release Date:2013-07-05 13:57:05.0

LifecyclePhase: Approved Expired Period: Forever



Package Dimensions



Notes: 1. All dimensions are in millimeters

2.Tolerances unless dimensions ±0.1mm

Absolute Maximum Ratings (Ta=25)

Parameter	Symbol	Rating	Units	
Collector-Emitter Voltage	V_{CEO}	30	V	
Emitter-Collector-Voltage	V_{ECO}	5	V	
Collector Current	I_{C}	20	mA	
Operating Temperature	T_{opr}	-25 ~ +85		
Storage Temperature	T_{stg}	-40 ~ +85		
Soldering Temperature	T_{sol}	260		
Power Dissipation at(or below) 25 Free Air Temperature	P_d	75	mW	

Notes: *1:Soldering time 5 seconds.

Revision

: 4 LifecyclePhase:

Expired Period: Forever

Release Date:2013-07-05 13:57:05.0



Electro-Optical Characteristics (Ta=25

Parameter	Symbol	Condition	Min	Тур	Max	Unit				
Rang Of Spectral Bandwidth	0.5		730		1100	nm				
Wavelength Of Peak Sensitivity	P			940		nm				
Collector-Emitter Breakdown Voltage	$\mathrm{BV}_{\mathrm{CEO}}$	$I_C=100 \mu A$ $Ee=0mW/cm^2$	30			V				
Emitter-Collector Breakdown Voltage	BV _{ECO}	$I_E=100 \mu A$ $Ee=0 \text{mW/cm}^2$	5			V				
Collector-Emitter Saturation Voltage	V _{CE(sat)}	I _C =2mA Ee=1mW/cm ²			0.4	V				
Collector Dark Current	I_{CEO}	V _{CE} =20V Ee=0mW/cm ²			100	nA				
On State Collector Current	$I_{C(ON)}$	$V_{CE}=5V$ $Ee=1 \text{mW/cm}^2$	1.7	3.0		mA				

LifecyclePhase: Expired Period: Forever

Copyright © 2013, Everlight All Rights Reserved. Release Date : 5/28/2013. Issue No:DPT-0000225 Rev:4



Typical Electro-Optical Characteristics Curves

Fig.1 Spectral Sensitivity

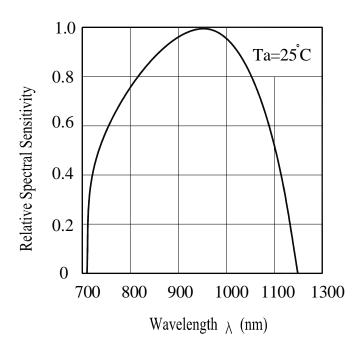


Fig.2 Collector Current vs. Irradiance

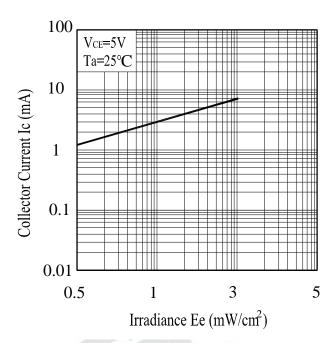
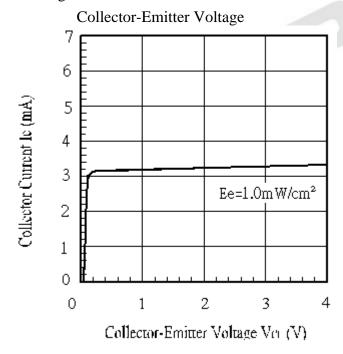


Fig.3 Collector Current vs.



4

Revision

www.everlight.com

Copyright © 2013, Everlight All Rights Reserved. Release Date : 5/28/2013. Issue No:DPT-0000225 Rev:4

: 4 LifecyclePhase:

Expired Period: Forever

Release Date: 2013-07-05 13:57:05.0

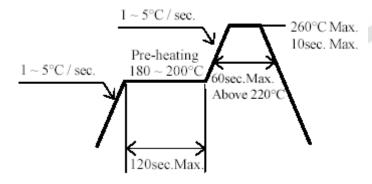


Precautions For Use

1. Over-current-proof

Customer must apply resistors for protection, otherwise slight voltage shift will cause big current change (Burn out will happen).

- 2. Storage
 - 2.1 Do not open moisture proof bag before the products are ready to use.
 - or less and 90%RH or less. 2.2 Before opening the package, the LEDs should be kept at 30
 - 2.3 The LEDs should be used within a year.
 - 2.4 After opening the package, the LEDs should be kept at 30 or less and 60% RH or less.
 - 2.5 The LEDs should be used within 168 hours (7 days) after opening the package.
 - 2.6 If the moisture absorbent material (silica gel) has faded away or the LEDs have exceeded the storage time, baking treatment should be performed using the following conditions. Baking treatment: 60±5 for 24 hours.
- 3. Soldering Condition
- 3.1 Pb-free solder temperature profile



- 3.2 Reflow soldering should not be done more than two times.
- 3.3 When soldering, do not put stress on the LEDs during heating.

Copyright © 2013, Everlight All Rights Reserved. Release Date : 5/28/2013. Issue No:DPT-0000225 Rev:4

3.4 After soldering, do not warp the circuit board.

5

Revision

www.everlight.com

Release Date: 2013-07-05 13:57:05.0

Expired Period: Forever

: 4 LifecyclePhase:

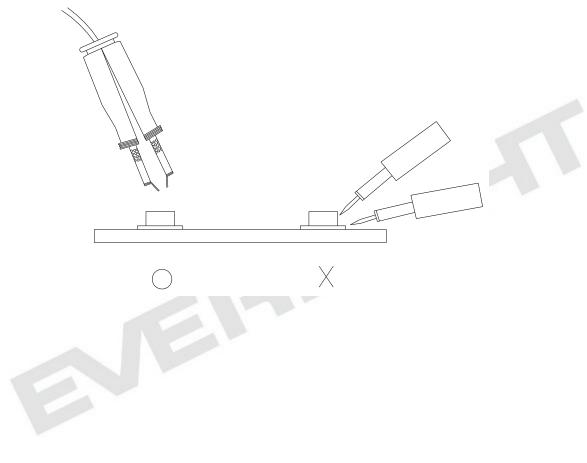


4. Soldering Iron

Each terminal is to go to the tip of soldering iron temperature less than 350 seconds within once in less than the soldering iron capacity 25W. Leave two seconds and more intervals, and do soldering of each terminal. Be careful because the damage of the product is often started at the time of the hand solder.

5.Repairing

Repair should not be done after the LEDs have been soldered. When repairing is unavoidable, a double-head soldering iron should be used (as below figure). It should be confirmed beforehand whether the characteristics of the LEDs will or will not be damaged by repairing.



6

Revision

www.everlight.com

Release Date: 2013-07-05 13:57:05.0

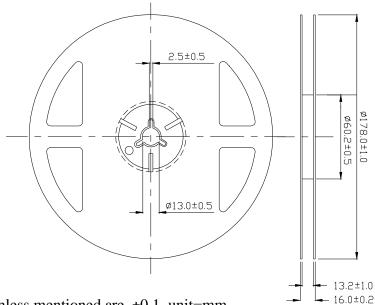
Expired Period: Forever

: 4 LifecyclePhase:

Copyright © 2013, Everlight All Rights Reserved. Release Date : 5/28/2013. Issue No:DPT-0000225 Rev:4

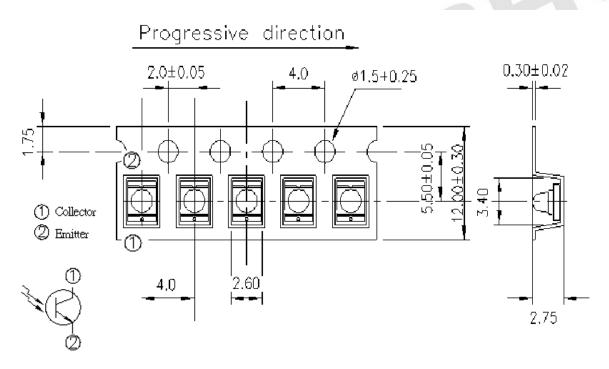


Package Dimensions



Note: The tolerances unless mentioned are ±0.1, unit=mm.

Carrier Tape Dimensions: (Quantity: 1000PCS/Reel)



Note: The tolerances unless mentioned are ±0.1, unit=mm.

7

www.everlight.com

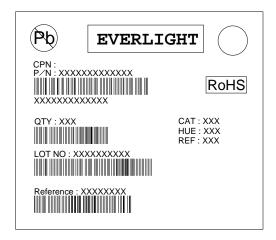
Revision : 4 Release Date:2013-07-05 13:57:05.0

LifecyclePhase: Approved Expired Period: Forever

Copyright © 2013, Everlight All Rights Reserved. Release Date : 5/28/2013. Issue No:DPT-0000225 Rev:4



Label Form Specification



CPN: Customer's Production Number

P/N : Production Number QTY: Packing Quantity

CAT: Ranks

HUE: Peak Wavelength

REF: Reference

LOT No: Lot Number

Notes

- 1. Above specification may be changed without notice. EVERLIGHT will reserve authority on material change for above specification.
- 2. When using this product, please observe the absolute maximum ratings and the instructions for using outlined in these specification sheets. EVERLIGHT assumes no responsibility for any damage resulting from use of the product which does not comply with the absolute maximum ratings and the instructions included in these specification sheets.
- These specification sheets include materials protected under copyright of EVERLIGHT
 corporation. Please don't reproduce or cause anyone to reproduce them without EVERLIGHT's
 consent.

Copyright © 2013, Everlight All Rights Reserved. Release Date : 5/28/2013. Issue No:DPT-0000225 Rev:4

8

www.everlight.com

Release Date:2013-07-05 13:57:05.0

Expired Period: Forever