

www.vishay.com

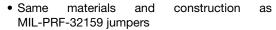
Vishay Dale

Thick Film Chip Resistors, Zero Ohm Jumper, **Industrial / High Reliability**



MATERIAL SPECIFICATIONS					
Resistive element	Conductive metal				
Encapsulation	Ероху				
Substrate	96 % alumina				
Termination	Solder-coated nickel barrier				
Solder finish	Pure tin or tin / lead solder alloy				

FEATURES





• Undergoes group A testing to MIL-PRF-32159 (precap visual inspection, thermal shock, DC resistance, 100 % visual inspection) prior to RoHS shipping



HALOGEN

FREE

- Termination: tin / ead wraparound termination over nickel barrier. Also available lead (Pb)-free wraparound terminations
- · Capability to develop specific reliability programs designed to customer requirements
- · Size, packaging and materials can be customized for special customer requirements
- Operating temperature range: -65 °C to +155 °C
- Material categorization: for definitions of compliance please see www.vishay.com/doc?99912

Note

This datasheet provides information about parts that are RoHS-compliant and / or parts that are non RoHS-compliant. For example, parts with lead (Pb) terminations are not RoHS-compliant. Please see the information / tables in this datasheet for details

STANDARD ELECTRICAL SPECIFICATIONS							
GLOBAL MODEL	HISTORICAL MODEL	CASE SIZE	POWER RATING (1) P _{70 °C} W	CURRENT RATING A	MAXIMUM RESISTANCE Ω		
RCWP020199	RCWP-0201-99	0201	0.05	0.5	50m		
RCWP030299	RCWP-0302-99	0302	0.04	1.1	30m		
RCWP040299	RCWP-0402-99	0402	0.05	1.2	30m		
RCWP050299	RCWP-0502-99	0502	0.05	1.3	30m		
RCWP054099	RCWP-540-99	0504	0.08	2.2	20m		
RCWP060399	RCWP-0603-99	0603	0.10	1.5	30m		
RCWP055099	RCWP-550-99	0505	0.125	2.2	20m		
RCWP057599	RCWP-575-99	0705 ⁽²⁾	0.15	2.7	20m		
RCWP510099	RCWP-5100-99	1005	0.20	2.8	25m		
RCWP120699	RCWP-1206-99	1206	0.25	3.2	25m		
RCWP515099	RCWP-5150-99	1505	0.35	2.1	35m		
RCWP110099	RCWP-1100-99	1010	0.50	5.0	20m		
RCWP121099	RCWP-1210-99	1210	0.50	5.0	20m		
RCWP722599	RCWP-7225-99	2208	0.60	2.5	35m		
RCWP201099	RCWP-2010-99	2010	0.80	5.7	25m		
RCWP251299	RCWP-2512-99	2512	1.0	6.3	25m		

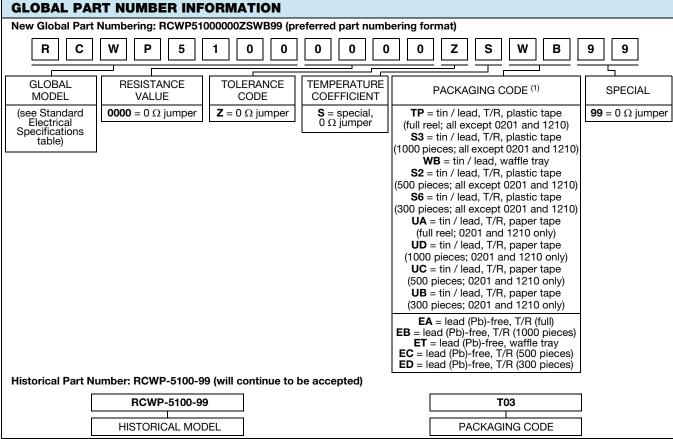
Notes

⁽¹⁾ Power rating depends on the max. temperature at the solder point, the component placement density and the substrate material

⁽²⁾ MIL case size 0705 and EIA case size 0805 are dimensionally the same

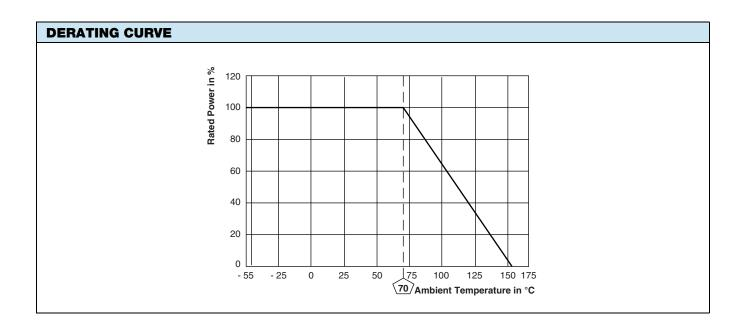


www.vishay.com



Notes

- For additional information on packaging, refer to the Surface Mount Resistor Packaging document (www.vishay.com/doc?31543)
- (1) Tape and reel packaging with plastic tape standard for all case sizes except 0201 and 1210. For the 0201 and 1210 case sizes, the product is only offered in tape and reel packaging with paper tape

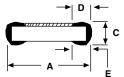




Vishay Dale

DIMENSIONS in inches (millimeters)





			΄ Ε			
GLOBAL	A	B	C	D	E	
MODEL	(LENGTH)	(WIDTH)	(HEIGHT)	(TOP TERM)	(BOTTOM TERM)	
RCWP020199	0.024 ± 0.002	0.012 ± 0.002	0.009 ± 0.002	0.006 ± 0.003	0.006 + 0.002 - 0.004	
	(0.61 ± 0.05)	(0.30 ± 0.05)	(0.23 ± 0.05)	(0.15 ± 0.08)	(0.15 + 0.05 - 0.10)	
RCWP030299	0.034 ± 0.004	0.021 ± 0.003	0.013 ± 0.003	0.007 ± 0.005	0.008 ± 0.005	
	(0.86 ± 0.10)	(0.53 ± 0.08)	(0.33 ± 0.08)	(0.18 ± 0.13)	(0.20 ± 0.13)	
RCWP040299	0.039 ± 0.003	0.020 ± 0.003	0.013 ± 0.003	0.010 ± 0.005	0.010 ± 0.005	
	(0.99 ± 0.08)	(0.51 ± 0.08)	(0.33 ± 0.08)	(0.25 ± 0.13)	(0.25 ± 0.13)	
RCWP050299	0.055 ± 0.005	0.023 ± 0.003	0.015 ± 0.003	0.010 ± 0.005	0.015 ± 0.005	
	(1.40 ± 0.13)	(0.58 ± 0.08)	(0.38 ± 0.08)	(0.25 ± 0.13)	(0.38 ± 0.13)	
RCWP054099	0.055 ± 0.005	0.040 ± 0.005	0.020 ± 0.005	0.010 ± 0.005	0.010 ± 0.005	
	(1.40 ± 0.13)	(1.02 ± 0.13)	(0.51 ± 0.13)	(0.25 ± 0.13)	(0.25 ± 0.13)	
RCWP055099	0.055 ± 0.005	0.050 ± 0.005	0.020 ± 0.005	0.010 ± 0.005	0.015 ± 0.005	
	(1.40 ± 0.13)	(1.27 ± 0.13)	(0.51 ± 0.13)	(0.25 ± 0.13)	(0.38 ± 0.13)	
RCWP057599	0.080 ± 0.005	0.050 ± 0.005	0.020 ± 0.005	0.016 ± 0.008	0.015 ± 0.005	
	(2.03 ± 0.13)	(1.27 ± 0.13)	(0.51 ± 0.13)	(0.41 ± 0.20)	(0.38 ± 0.13)	
RCWP060399	0.063 ± 0.005	0.032 ± 0.005	0.018 ± 0.005	0.012 ± 0.005	0.015 ± 0.005	
	(1.60 ± 0.13)	(0.81 ± 0.13)	(0.46 ± 0.13)	(0.30 ± 0.13)	(0.38 ± 0.13)	
RCWP110099	0.105 ± 0.005	0.100 ± 0.005	0.020 ± 0.005	0.015 ± 0.005	0.015 ± 0.005	
	(2.67 ± 0.13)	(2.54 ± 0.13)	(0.51 ± 0.13)	(0.38 ± 0.13)	(0.38 ± 0.13)	
RCWP120699	0.125 ± 0.005	0.063 ± 0.005	0.020 ± 0.005	0.015 ± 0.005	0.015 ± 0.005	
	(3.18 ± 0.13)	(1.60 ± 0.13)	(0.51 ± 0.13)	(0.38 ± 0.13)	(0.38 ± 0.13)	
RCWP121099	0.126 ± 0.008	0.098 ± 0.008	0.022 ± 0.002	0.016 ± 0.008	0.018 ± 0.008	
	(3.20 ± 0.20)	(2.50 ± 0.20)	(0.55 ± 0.05)	(0.40 ± 0.20)	(0.45 ± 0.20)	
RCWP201099	0.197 ± 0.006	0.098 ± 0.005	0.020 ± 0.005	0.020 ± 0.005	0.020 ± 0.005	
	(5.00 ± 0.15)	(2.49 ± 0.13)	(0.51 ± 0.13)	(0.51 ± 0.13)	(0.51 ± 0.13)	
RCWP251299	0.250 ± 0.006	0.124 ± 0.005	0.020 ± 0.005	0.020 ± 0.005	0.020 ± 0.005	
	(6.35 ± 0.15)	(3.15 ± 0.13)	(0.51 ± 0.13)	(0.51 ± 0.13)	(0.51 ± 0.13)	
RCWP510099	0.105 ± 0.005	0.050 ± 0.005	0.020 ± 0.005	0.015 ± 0.005	0.015 ± 0.005	
	(2.67 ± 0.13)	(1.27 ± 0.13)	(0.51 ± 0.13)	(0.38 ± 0.13)	(0.38 ± 0.13)	
RCWP515099	0.155 ± 0.005	0.050 ± 0.005	0.020 ± 0.005	0.015 ± 0.005	0.015 ± 0.005	
	(3.94 ± 0.13)	(1.27 ± 0.13)	(0.51 ± 0.13)	(0.38 ± 0.13)	(0.38 ± 0.13)	
RCWP722599	0.230 ± 0.005	0.075 ± 0.005	0.020 ± 0.005	0.020 ± 0.005	0.020 ± 0.005	
	(5.84 ± 0.13)	(1.91 ± 0.13)	(0.51 ± 0.13)	(0.51 ± 0.13)	(0.51 ± 0.13)	



Legal Disclaimer Notice

Vishay

Disclaimer

ALL PRODUCT, PRODUCT SPECIFICATIONS AND DATA ARE SUBJECT TO CHANGE WITHOUT NOTICE TO IMPROVE RELIABILITY, FUNCTION OR DESIGN OR OTHERWISE.

Vishay Intertechnology, Inc., its affiliates, agents, and employees, and all persons acting on its or their behalf (collectively, "Vishay"), disclaim any and all liability for any errors, inaccuracies or incompleteness contained in any datasheet or in any other disclosure relating to any product.

Vishay makes no warranty, representation or guarantee regarding the suitability of the products for any particular purpose or the continuing production of any product. To the maximum extent permitted by applicable law, Vishay disclaims (i) any and all liability arising out of the application or use of any product, (ii) any and all liability, including without limitation special, consequential or incidental damages, and (iii) any and all implied warranties, including warranties of fitness for particular purpose, non-infringement and merchantability.

Statements regarding the suitability of products for certain types of applications are based on Vishay's knowledge of typical requirements that are often placed on Vishay products in generic applications. Such statements are not binding statements about the suitability of products for a particular application. It is the customer's responsibility to validate that a particular product with the properties described in the product specification is suitable for use in a particular application. Parameters provided in datasheets and / or specifications may vary in different applications and performance may vary over time. All operating parameters, including typical parameters, must be validated for each customer application by the customer's technical experts. Product specifications do not expand or otherwise modify Vishay's terms and conditions of purchase, including but not limited to the warranty expressed therein.

Except as expressly indicated in writing, Vishay products are not designed for use in medical, life-saving, or life-sustaining applications or for any other application in which the failure of the Vishay product could result in personal injury or death. Customers using or selling Vishay products not expressly indicated for use in such applications do so at their own risk. Please contact authorized Vishay personnel to obtain written terms and conditions regarding products designed for such applications.

No license, express or implied, by estoppel or otherwise, to any intellectual property rights is granted by this document or by any conduct of Vishay. Product names and markings noted herein may be trademarks of their respective owners.

Mouser Electronics

Authorized Distributor

Click to View Pricing, Inventory, Delivery & Lifecycle Information:

Vishay:

RCWP12060000ZSWB99 RCWP20100000ZSEB99 RCWP11000000ZSED99