# APPROVAL SHEET

 Customer Name :

 Customer P/N :

 Frequency : 8.000000 MHz

 Aker Approved P/N: CXAN-008000-3D12X40

 Aker MPN : CXAN-008000-3D12X40

 Rev. : 1

 ISSUE DATE : Aug.26.2019

APPROVED	CHECKED	PREPARED					
Lei		Kiku					
APPROVED BY CU	APPROVED BY CUSTOMER						

# AKER TECHNOLOGY CO., LTD.

ADDRESS: NO 11-3, Jianguo Rd., T.E.P.Z , Tanzi Dist., Taichung City 427, Taiwan.

TEL: 886-4-25335978 FAX: 886-4-25336011

Web: www.aker.com.tw

**RoHS** compliant



CUST. P/N	:		
Aker Approved P/N	:	CXAN-0080	000-3D12X40
APPROVED	:	Xtal	SHEET: 1 of 9
PREPARED	:	Kiku	REV . : 1

	ı		
Rev.	Date	Reviser	Revise contents
1	2019/8/26	Kiku	Initial Released



CUST. P/N	:		
Aker Approved P/N	:	CXAN-0080	000-3D12X40
APPROVED	:	Xtal	SHEET: 2 of 9
PREPARED	:	Kiku	REV . : 1

#### SMD CRYSTAL SPECIFICATION

#### 1. ELECTRICAL CHARACTERISTICS

■ Standard atmospheric conditions

Unless otherwise specified, the standard range of atmospheric conditions for making measurement and tests are as follow:

Ambient temperature: 25±5℃

Relative humidity : 40%~70%

If there is any doubt about the results, measurement shall be made within the following limits:

Ambient temperature: 25±3℃

Relative humidity : 40%~70%

■ AKER Model: CXAN-321

Oscillation Model : Fundamental

■ Cutting Model : AT CUT

■ Measurement Equipment : 350A(Measured FL)

■ Insulation Resistance: More than 500M ohms at DC 100V

	Electrical Spec				
Symbol	Min.	Тур.	Max.	Units.	Notes
FL	<u> </u>	3.000000	)	MHz	
		±20		ppm	at 25°C ± 3°C
		±30		ppm	Operating Temp (Refer 25°C)
CL		12		pF	
		±3		ppm	First Year
	-40	~	85	$^{\circ}\mathbb{C}$	
<u> </u>	-55	~	125	$^{\circ}\mathbb{C}$	
DL			100	uW	
Rr			500	Ω	
C0			3	pF	
	FL CL DL Rr	CL -40 -55 DL Rr	Symbol       Min.       Typ.         FL       8.000000         ±20       ±30         CL       12         ±3       -40       ~         -55       ~         DL       Rr	Symbol       Min.       Typ.       Max.         FL $8.000000$ $\pm 20$ $\pm 30$ CL $12$ $\pm 3$ $-40$ $\sim$ $85$ $-55$ $\sim$ DL $100$ Rr $500$	Symbol         Min.         Typ.         Max.         Units.           FL $8.000000$ MHz $\pm 20$ ppm $\pm 30$ ppm           CL         12         pF $\pm 3$ ppm $-40$ $\sim$ 85 $^{\circ}$ C $-55$ $\sim$ 125 $^{\circ}$ C           DL         100         uW           Rr         500         Ω


<sup>\*</sup>Please kindly be noted that AKER DO NOT guarantee parts quality which involves human security application.\*



CUST. P/N	:		
Aker Approved P/N	:	CXAN-0080	000-3D12X40
APPROVED	:	Xtal	SHEET: 3 of 9
PREPARED	:	Kiku	REV . : 1

(Unit:mm)

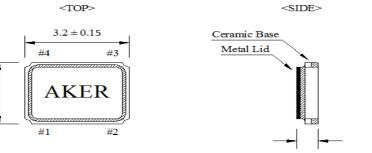
### 2. MARKING:

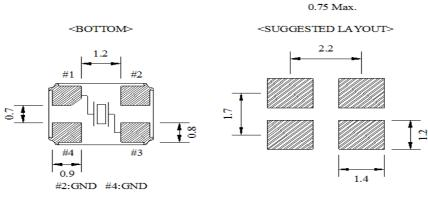


AKER LOGO. → Production line code

Vaan	2007	2008	2009	2010
Year	2011	2012	2013	2014
	2015	2016	2017	2018
Month.	2019	2020	2021	2022
	2023	2024	2025	2026
JAN	Α	N	a	n
FEB	В	P	b	р
MAR	С	Q	С	q
APR	D	R	d	r
MAY	Е	S	е	S
JUN	F	Т	f	t
JUL	G	U	g	u
AUG	Н	V	h	ν
SEP	J	w	j	w
OCT	K	X	k	х
NOV	L	Y	1	у
DEC	M	Z	m	Z

### 3. DIMENSION:

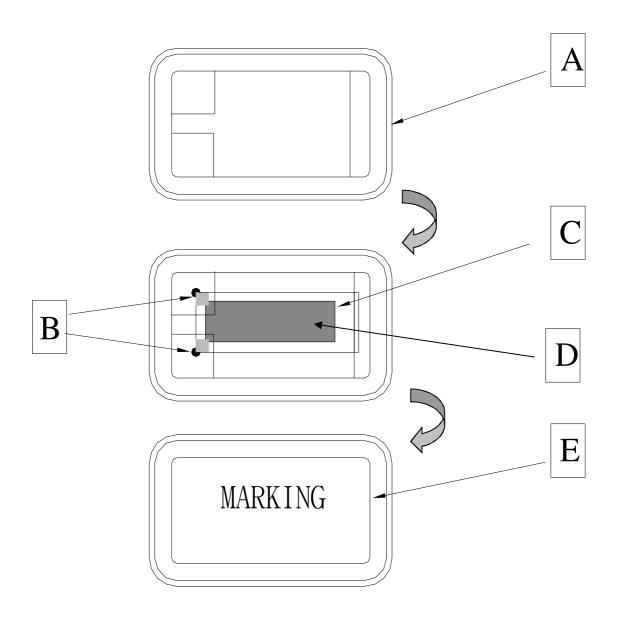






CUST. P/N	:		
Aker Approved P/N	:	CXAN-0080	000-3D12X40
APPROVED	:	Xtal	SHEET: 4 of 9
PREPARED	:	Kiku	REV . : 1

### 4. STRUCTURE ILLUSTRATION



	COMPONENTS	MATERIALS	CO	MPONENTS	MATERIALS
A	Base (Package)	Ceramic(Al <sub>2</sub> O <sub>3</sub> )+Kovar(Fe/Co/Ni)	D	Electrode	Cr / Ag
В	Conductive adhesive	Ag / Silicon resin	Е	Lid	Fe/Co/Ni
С	Crystal blank	SiO <sub>2</sub>			



CUST. P/N	:		
Aker Approved P/N	:	CXAN-0080	000-3D12X40
APPROVED	:	Xtal	SHEET: 5 of 9

Kiku

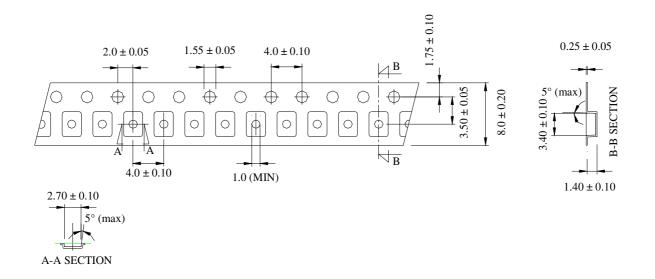
#### 5. PACKING:

TAPE SPECIFICATION

(Unit:mm)

1

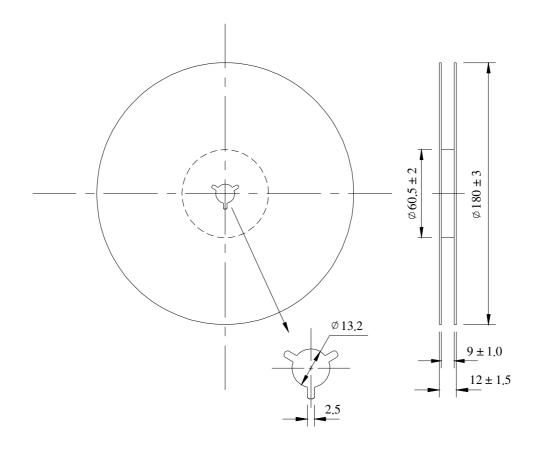
REV.



PREPARED

#### **OUTLINE DIMENSION**

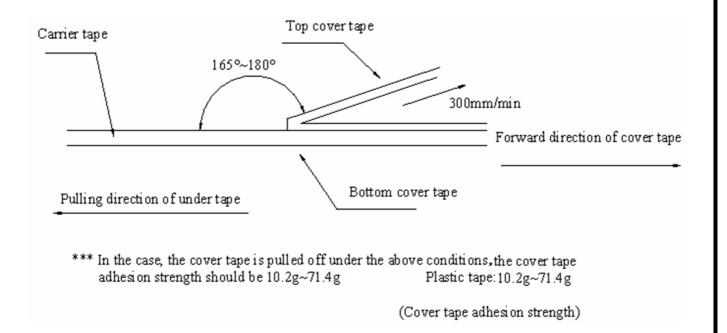
(Unit:mm)



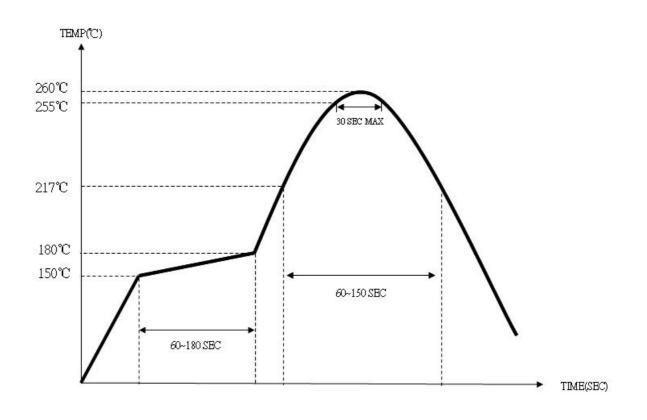


CUST. P/N	:		
Aker Approved P/N	:	CXAN-0080	000-3D12X40
APPROVED	:	Xtal	SHEET: 6 of 9
PREPARED	:	Kiku	REV . : 1

#### **6. COVER TAPE ADHESION STRENGTH:**



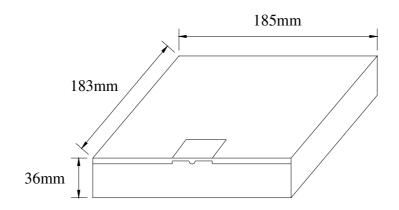
### 7. SOLDERING REFLOW PROFILE





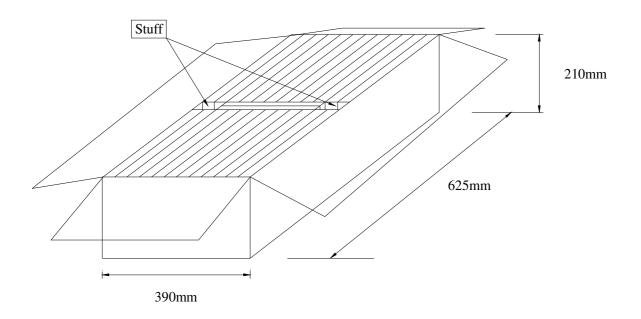
CUST. P/N	:		
Aker Approved P/N	:	CXAN-0080	000-3D12X40
APPROVED	•	Xtal	SHEET: 7 of 9
PREPARED	:	Kiku	REV . : 1

## 8. PACKING:



BOX = 3000 PCS / REEL(MAX)





SMD product packs 32 BOX=The outside box packs (3000 PCS \*32 BOX = 96000 PCS)(MAX)



CUST. P/N	:		
Aker Approved P/N	:	CXAN-0080	000-3D12X40
APPROVED	:	Xtal	SHEET: 8 of 9
PREPARED	:	Kiku	REV . : 1

#### 9. MECHANICAL PERFORMANCE

TEST ITEMS	TEST METHODS AND TEST CONDITION	PERFORMANCE
9.1 Drop Test	The specimen is measured for its frequency and resistance before the test. It is then dropped from a hight of 100 cm or more as a free fall object onto a hard wooden plate of 30mm or more in thickness.  ( in accordance with JIS-C0044 )	
9.2 Vibration Test	The specimen is measured for its frequency and resistance before the test. Most them into X,Y and Z axes, respectively, for the vibration test. Vibration condition: Frequency range; 20 ~ 2000HZ Peak to peak amplitude: 1.52 mm Peak acceleration: 20G Sweep time: 20 minute / axis Pendicular total test time: 4 hours	To satisfy the electrical performance .
9.3 Resistance to Soldering Test	( in accordance with MIL-STD-883F: 2007.3 )  The specimen is measured for its frequency and resistance before the test. Place the specimen on the belt of the converynace and let it pass through the reflow with the presetted temperature condition.  After passing twice the reflow place, the specimen under the referee condition for -~2 hours and then measure its electrical performance.  Temperature Condition of IR Simulation:  The temperature range of the preheated section is setted at 150 ~ 180°C for 60~120 sec. For the next section the temperature range is setted at 217~260°C for 45~90 sec. and within this time range the specimen should be able to sustain at the peak temperature, 260+/-3°C , for 10 sec long.  ( in accordance with JESD22-B106-B )	
9.4 Fine Leak Test	Place the specimen in a pressurized container and pressurize it with the detection gas (mixed gas consisting of 95% or more helium) for at least 2 hours. Complete the measurement of the concentration of helium within 30 min after taking it out from the pressurized container.	Less than $1.0 * 10^{-8} \text{ atm.c.c. / sec,}$ Helium
	pressurized container.  ( in accordance with MIL-STD-883F: 1014.11 )  The referee condition.  Temperature $25 \pm 2 \degree C$ Humidity $44 \degree 55 \%$ Pressure $86 \degree 106 \text{ kPa}$ ( in accordance with MIL-STD-883E: 1014. 9 )	



CUST.	D/N	
COSI.	1/11	•

Aker Approved P/N: CXAN-008000-3D12X40

APPROVED : Xtal SHEET : 9 of 9

PREPARED : Kiku REV . : 1

## 10. CLIMATIC RESISTANCE

TEST ITEMS	TEST METHODS AND TEST CONDITION	PERFORMANCE
10.1 Low Temp Exposure Test	The specimen is measured for its frequency and resistance before the test.  Place the specimen in the chamber and kept it at the temperature of $-40 \pm 3^{\circ}$ C for $168 \pm 6$ hours.  Take the specimen out of the chamber and measure itselectrical performance after leaving $1^{\circ}$ 2 hours under the referee condition.  ( in accordance with JIS-C0020 )	
10.2 Aging Test	The specimen is measured for its frequency and resistance before the test . Place the specimen in the testing chamber and keep it at the temperature of $+125 \pm 3^{\circ}\mathbb{C}$ for $720 \pm 48$ hours. And then take the specimen out of the chamber and measure its electrical performance after leaving for $1^{\circ}$ 2 hours under the referee condition . ( in accordance with JIS-C0021 )	To satisfy the electrical performance .
10.3 High Temperature & High Humidty	The specimen is measured for its frequency and resistance before the test . Place the specimen in the testing chamber and kept it at the temperature of $+85 \pm 5$ °C and humidity of $85 \pm 5$ % for $168 \pm 6$ hours.and then take the specimen out and measure its electrical performance after leaving for $1^{\sim}$ 2 hours under the referee condition. ( in accordance with MIL-STD-883F: 1004.7 )	
10.4 Temperature Cycle Test	The specimen is measured for its frequency and resistance before the test . Subject the specimen to the 100 cycles of temperature ranges stated below . High temp . + 125 $\pm$ 3 °C (15 $\pm$ 3 min).    Low temp55 $\pm$ 3 °C (15 $\pm$ 3 min).    Measure its electrical performance after leaving it for 1 ~ 2 hours under the referee condition . ( in accordance with MIL-STD-883F: 1010.8 )	