

2PB710ARL; **2PB710ASL**

50 V, 500 mA PNP general-purpose transistors

Rev. 01 — 29 October 2008

Product data sheet

Product profile

1.1 General description

PNP general-purpose transistors in a small SOT23 (TO-236AB) Surface-Mounted Device (SMD) plastic package.

Table 1. **Product overview**

Type number[1]	Package	Package	
	Nexperia	JEDEC	
2PB710ARL	SOT23	TO-236AB	2PD602ARL
2PB710ASL			2PD602ASL
2PB710ARL/DG	SOT23	TO-236AB	2PD602ARL/DG
2PB710ASL/DG			2PD602ASL/DG

^{[1] /}DG: halogen-free

1.2 Features

- General-purpose transistors
- Two current gain selections
- AEC-Q101 qualified
- Small SMD plastic package

1.3 Applications

■ General-purpose switching and amplification

1.4 Quick reference data

Table 2. Quick reference data

Symbol	Parameter	Conditions	Min	Тур	Max	Unit
V_{CEO}	collector-emitter voltage	open base	-	-	-50	V
I _C	collector current		-	-	-500	mA
h _{FE} D	DC current gain	$V_{CE} = -10 \text{ V};$ $I_{C} = -150 \text{ mA}$	<u>[1]</u>			
	h _{FE} group R		120	-	240	
	h _{FE} group S		170	-	340	

^[1] Pulse test: $t_p \le 300~\mu s;~\delta \le 0.02.$



2. Pinning information

Table 3. Pinning

Table 3.	Finning		
Pin	Description	Simplified outline	Graphic symbol
1	base		_
2	emitter		3
3	collector	1 2	1—
			2 sym013

3. Ordering information

Table 4. Ordering information

Type number[1]	Package		
	Name	Description	Version
2PB710ARL	·-	plastic surface-mounted package; 3 leads	SOT23
2PB710ASL			
2PB710ARL/DG			
2PB710ASL/DG			

[1] /DG: halogen-free

4. Marking

Table 5. Marking codes

Type number	Marking code ^[1]
2PB710ARL	SE*
2PB710ASL	SD*
2PB710ARL/DG	SU*
2PB710ASL/DG	ST*

[1] * = -: made in Hong Kong

* = p: made in Hong Kong

* = t: made in Malaysia

* = W: made in China

5. Limiting values

Table 6. Limiting values

In accordance with the Absolute Maximum Rating System (IEC 60134).

Symbol	Parameter	Conditions	Min	Max	Unit
V_{CBO}	collector-base voltage	open emitter	-	-60	V
V_{CEO}	collector-emitter voltage	open base	-	-50	V
V_{EBO}	emitter-base voltage	open collector	-	-5	V
I _C	collector current		-	-500	mA
I _{CM}	peak collector current	single pulse; $t_p \le 1 \text{ ms}$	-	-1	А
I _{BM}	peak base current	single pulse; $t_p \le 1 \text{ ms}$	-	-200	mA
P _{tot}	total power dissipation	$T_{amb} \le 25 ^{\circ}C$	<u>[1]</u> -	250	mW
Tj	junction temperature		-	150	°C
T _{amb}	ambient temperature		-55	+150	°C
T _{stg}	storage temperature		-65	+150	°C

^[1] Device mounted on an FR4 Printed-Circuit Board (PCB), single-sided copper, tin-plated and standard footprint.

6. Thermal characteristics

Table 7. Thermal characteristics

Symbol	Parameter	Conditions	Min	Тур	Max	Unit
$R_{th(j-a)}$	thermal resistance from junction to ambient	in free air	[1] _	-	500	K/W

^[1] Device mounted on an FR4 PCB, single-sided copper, tin-plated and standard footprint.

7. Characteristics

Table 8. Characteristics

 T_{amb} = 25 °C unless otherwise specified.

Symbol	Parameter	Conditions	N	Vlin	Тур	Max	Unit
I_{CBO}	collector-base cut-off	$V_{CB} = -60 \text{ V}; I_{E} = 0 \text{ A}$	-		-	-10	nA
	current	$V_{CB} = -60 \text{ V; } I_E = 0 \text{ A;}$ $T_j = 150 \text{ °C}$	-	•	-	-5	μΑ
I _{EBO}	emitter-base cut-off current	$V_{EB} = -5 \text{ V}; I_C = 0 \text{ A}$	-	•	-	-10	nA
h _{FE}	DC current gain	$V_{CE} = -10 \text{ V};$ $I_{C} = -500 \text{ mA}$	[1] 4	40	-	-	
	h _{FE} group R	$V_{CE} = -10 \text{ V};$ $I_{C} = -150 \text{ mA}$	[1] 1	120	-	240	
	h _{FE} group S	$V_{CE} = -10 \text{ V};$ $I_{C} = -150 \text{ mA}$	[1] 1	170	-	340	
V _{CEsat}	collector-emitter saturation voltage	$I_C = -300 \text{ mA};$ $I_B = -30 \text{ mA}$	[1] -	•	-	-600	mV

© Nexperia B.V. 2017. All rights reserved

Table 8. Characteristics ...continued $T_{amb} = 25 \,^{\circ}C$ unless otherwise specified.

Symbol	Parameter	Conditions	Min	Тур	Max	Unit
V_{BEsat}	base-emitter saturation voltage	$I_C = -300 \text{ mA};$ $I_B = -30 \text{ mA}$	<u>[1]</u> -	-	-1.5	V
f _T	transition frequency	$V_{CE} = -10 \text{ V};$ $I_{C} = -50 \text{ mA};$ $f = 100 \text{ MHz}$				
	h _{FE} group R		120	-	-	MHz
	h _{FE} group S		140	-	-	MHz
C _c	collector capacitance	$V_{CB} = -10 \text{ V};$ $I_E = i_e = 0 \text{ A};$ $f = 1 \text{ MHz}$	-	-	15	pF

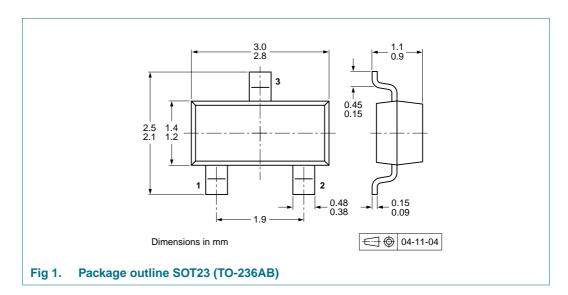
^[1] Pulse test: $t_p \le 300~\mu s;~\delta \le 0.02.$

8. Test information

8.1 Quality information

This product has been qualified in accordance with the Automotive Electronics Council (AEC) standard *Q101 - Stress test qualification for discrete semiconductors*, and is suitable for use in automotive applications.

9. Package outline



2PB710AXL_1 © Nexperia B.V. 2017. All rights reserved

10. Packing information

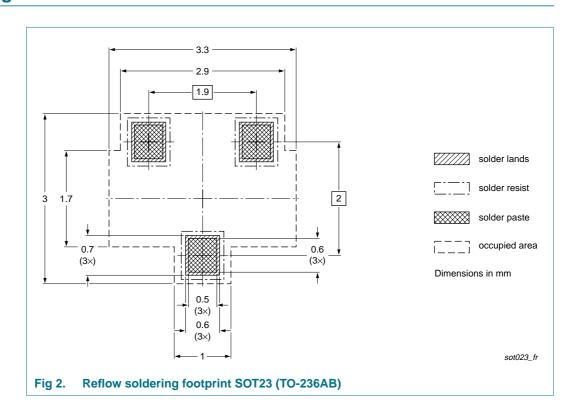
Table 9. Packing methods

The indicated -xxx are the last three digits of the 12NC ordering code.[1]

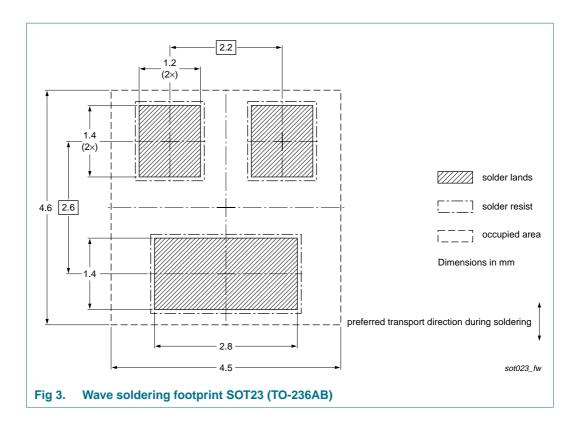
Type number[2]	Package	Description	Packing	Packing quantity		
			3000	10000		
2PB710ARL	SOT23	4 mm pitch, 8 mm tape and reel	-215	-235		
2PB710ASL						
2PB710ARL/DG						
2PB710ASL/DG						

- [1] For further information and the availability of packing methods, see Section 14.
- [2] /DG: halogen-free

11. Soldering



2PB710AXL_1 © Nexperia B.V. 2017. All rights reserved



12. Revision history

Table 10. Revision history

Document ID	Release date	Data sheet status	Change notice	Supersedes
2PB710AXL_1	20081029	Product data sheet	-	-

PB710AXL_1 ® Nexperia B.V. 2017. All rights reserved

13. Legal information

13.1 Data sheet status

Document status[1][2]	Product status[3]	Definition
Objective [short] data sheet	Development	This document contains data from the objective specification for product development.
Preliminary [short] data sheet	Qualification	This document contains data from the preliminary specification.
Product [short] data sheet	Production	This document contains the product specification.

- [1] Please consult the most recently issued document before initiating or completing a design.
- [2] The term 'short data sheet' is explained in section "Definitions"
- [3] The product status of device(s) described in this document may have changed since this document was published and may differ in case of multiple devices. The latest product status information is available on the Internet at URL http://www.nexperia.com.

13.2 Definitions

Draft — The document is a draft version only. The content is still under internal review and subject to formal approval, which may result in modifications or additions. Nexperia does not give any representations or warranties as to the accuracy or completeness of information included herein and shall have no liability for the consequences of use of such information.

Short data sheet — A short data sheet is an extract from a full data sheet with the same product type number(s) and title. A short data sheet is intended for quick reference only and should not be relied upon to contain detailed and full information. For detailed and full information see the relevant full data sheet, which is available on request via the local Nexperia sales office. In case of any inconsistency or conflict with the short data sheet, the full data sheet shall prevail.

13.3 Disclaimers

General — Information in this document is believed to be accurate and reliable. However, Nexperia does not give any representations or warranties, expressed or implied, as to the accuracy or completeness of such information and shall have no liability for the consequences of use of such information.

Right to make changes — Nexperia reserves the right to make changes to information published in this document, including without limitation specifications and product descriptions, at any time and without notice. This document supersedes and replaces all information supplied prior to the publication hereof.

Suitability for use — Nexperia products are not designed, authorized or warranted to be suitable for use in medical, military, aircraft, space or life support equipment, nor in applications where failure or malfunction of a Nexperia product can reasonably be expected to result in personal injury, death or severe property or environmental

damage. Nexperia accepts no liability for inclusion and/or use of Nexperia products in such equipment or applications and therefore such inclusion and/or use is at the customer's own risk.

Applications — Applications that are described herein for any of these products are for illustrative purposes only. Nexperia makes no representation or warranty that such applications will be suitable for the specified use without further testing or modification.

Limiting values — Stress above one or more limiting values (as defined in the Absolute Maximum Ratings System of IEC 60134) may cause permanent damage to the device. Limiting values are stress ratings only and operation of the device at these or any other conditions above those given in the Characteristics sections of this document is not implied. Exposure to limiting values for extended periods may affect device reliability.

Terms and conditions of sale — Nexperia products are sold subject to the general terms and conditions of commercial sale, as published at http://www.nexperia.com/profile/terms, including those pertaining to warranty, intellectual property rights infringement and limitation of liability, unless explicitly otherwise agreed to in writing by Nexperia. In case of any inconsistency or conflict between information in this document and such terms and conditions, the latter will prevail.

No offer to sell or license — Nothing in this document may be interpreted or construed as an offer to sell products that is open for acceptance or the grant, conveyance or implication of any license under any copyrights, patents or other industrial or intellectual property rights.

Quick reference data — The Quick reference data is an extract of the product data given in the Limiting values and Characteristics sections of this document, and as such is not complete, exhaustive or legally binding.

13.4 Trademarks

Notice: All referenced brands, product names, service names and trademarks are the property of their respective owners.

14. Contact information

For more information, please visit: http://www.nexperia.com

For sales office addresses, please send an email to: salesaddresses@nexperia.com

© Nexperia B.V. 2017. All rights reserved

15. Contents

1	Product profile
1.1	General description
1.2	Features
1.3	Applications
1.4	Quick reference data
2	Pinning information
3	Ordering information
4	Marking
5	Limiting values
6	Thermal characteristics
7	Characteristics
8	Test information
8.1	Quality information
9	Package outline
10	Packing information
11	Soldering 5
12	Revision history
13	Legal information 8
13.1	Data sheet status
13.2	Definitions 8
13.3	Disclaimers
13.4	Trademarks 8
14	Contact information
15	Contents