



Bi-directional TVS Diodes Array

SOT-23 Plastic-Encapsulate ESD Protection Diodes

DESCRIPTION

The SMxxOC Series is designed for applications requiring transient overvoltage protection capability. They are intended for use in voltage and ESD sensitive equipment such as computers, printers, business machines, communication systems, medical equipment and other applications. These devices are ideal for situations where board space is at a premium.

This series has been specifically designed to protect sensitive components which are connected to power, data and transmission lines from overvoltage caused by ESD(electrostatic discharge), CDE (Cable Discharge Events), and EFT (electrical fast transients).

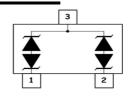
Features

- ♦ 130 Watts Peak Pulse Power per (8/20µs)
- ◆ IEC61000-4-2 (ESD) ±15kV (air), ±8kV (contact)
- ◆ IEC61000-4-4 (EFT) 40A (5/50ns)
- Protects two bidirectional line
- Low clamping voltage
- ◆ Low leakage current
- ♦ Working voltages : 5.0V, 12V
- Meets MSL 1 Requirements

Pin Configuration



Circuit Diagram



Applications

- Cell Phone Handsets and Accessories
- Microprocessor based equipment
- Personal Digital Assistants (PDA's)
- Notebooks, Desktops, and Servers
- Portable Instrumentation
- Networking and Telecom
- Serial and Parallel Ports
- Quick charger

Mechanical Characteristics

◆ Package: SOT-23

◆ Flammability Rating: UL 94V-0

◆ Terminal: Matte tin plated.

 ◆ High temperature soldering guaranted: 260 ℃/10s

Packaging: Tape and Reel

Absolute Maximum Ratings (T_A=25°C unless otherwise specified)

Parameter	Symbol	Value	Unit
ESD per IEC 61000-4-2 (Air) ESD per IEC 61000-4-2 (Contact)	Vesd	± 30 ± 20	KV
Peak Pulse Power(tp=8/20us waveform)	P _{PP}	130	W
Operating Temperature	T _{OPT}	−55 to +150	°C
Storage Temperature	Tstg	−55 to +150	°C
Lead Solder Temperature – Maximum (10 Second Duration)	TL	260(10 sec.)	°C

The above data are for reference only.

DN:T20506A0



SMxxOC Series

Bi-directional TVS Diodes Array

Electrical Characteristics (TA=25°C unless otherwise specified)

PART NUMBER	DEVICE MARKING	V _{RWM} (V) (max.)	V _B (V) (min.)	I _T (mA)	V _C @1A (V) (max.)	(V (max.)		I _R (μΑ) (max.)	C _T (pF) (max.)
SM05OC	CO05	5.0	5.6	1	8.5	16.0	8	1	15
SM12OC	CO12	12.0	13.3	1	19	26.0	5	0.2	15

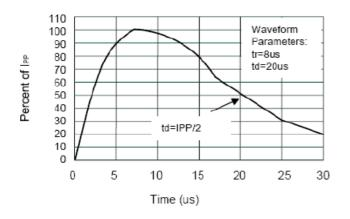
The above data are for reference only.

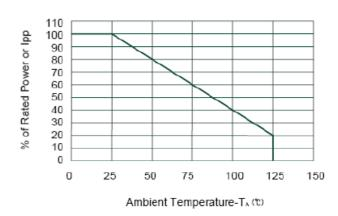


SMxxOC Series

Bi-directional TVS Diodes Array

ELECTRICAL CHARACTERISTICS CURVE





Pulse Waveform

Power Derating Curve

The curve above is for reference only.

http://www.microdiode.com Rev:2020A0 Page :3

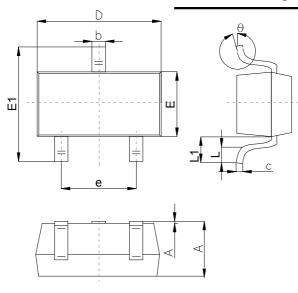




Bi-directional TVS Diodes Array

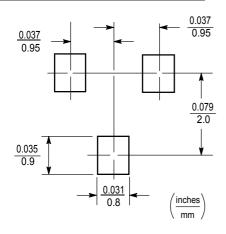
Outlitne Drawing

SOT-23 Package Outline Dimensions



Symbol	Dimens	ions In Mi	llimeters
Symbol	Min	Тур	Max
Α	1.00		1.40
A1			0.10
b	0.35		0.50
С	0.10		0.20
D	2.70	2.90	3.10
Е	1.40		1.60
E1	2.4		2.80
е		1.90	
L	0.10		0.30
L1	0.4		
θ	0°		10°

Suggested Pad Layout



Note

- 1. Controlling dimension:in/millimeters.
- 2. General tolerance: ±0.05mm.
- 3. The pad layout is for reference purposes only.

Important Notice and Disclaimer

Microdiode Electronics (Jiangsu) reserves the right to make changes to this document and its products and specifications at any time without notice. Customers should obtain and confirm the latest product information and specifications before final design, purchase or use.

Microdiode Electronics (Jiangsu) makes no warranty, representation or guarantee regarding the suitability of its products for any particular purpose, not does Microdiode Electronics (Jiangsu) assume any liability for application assistance or customer product design. Microdiode Electronics (Jiangsu) does not warrant or accept any liability with products which are purchased or used for any unintended or unauthorized application.

No license is granted by implication or otherwise under any intellectual property rights of Microdiode Electronics (Jiangsu).

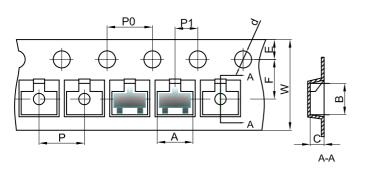
Microdiode Electronics (Jiangsu) products are not authorized for use as critical components in life support devices or systems without express written approval of Microdiode Electronics (Jiangsu).



Bi-directional TVS Diodes Array

SOT-23 Tape and Reel

SOT-23 Embossed Carrier Tape

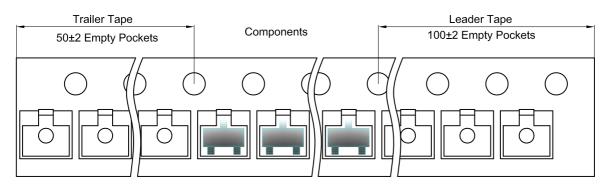


Packaging Description:

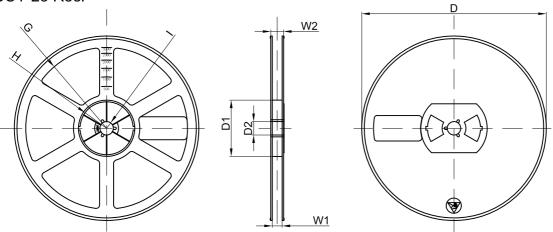
SOT-23 parts are shipped in tape. The carrier tape is made from a dissipative (carbon filled) polycarbonate resin. The cover tape is a multilayer film (Heat Activated Adhesive in nature) primarily composed of polyester film,adhesive laye,sealant, and anti-static sprayed agent. These reeled parts In standard option are shipped with 3,000 units per 7" or 17.8cm diameter reel. The reels are clear in color and is made of polystyrene plastic (anti-static coated).

Dimensions are in millimeter										
Pkg type A B C d E F P0 P P1 W								W		
SOT-23	3.15	2.77	1.22	Ø1.50	1.75	3.50	4.00	4.00	2.00	8.00

SOT-23 Tape Leader and Trailer







Dimensions are in millimeter								
Reel Option D D1 D2 G H I W1 W2								W2
7"Dia	Ø178.00	54.40	13.00	R78.00	R25.60	R6.50	9.50	12.30

REEL	Reel Size	Box	Box Size(mm)	Carton	Carton Size(mm)	G.W.(kg)
3000 pcs	7 Inch	45,000 pcs	203×203×195	180,000 pcs	438×438×220	

http://www.microdiode.com Rev:2020A0 Page :5