




Connector for Internal Serial Transmission

FI-R Series

CONNECTOR MB-0153-4 June 2013



High-speed serial transmission such as LVDS, TMDS (HDMI), and PCI Express are widely used in applications in a variety of markets including the personal computer, TV, consumer device, copier, and medical device markets.

In these applications connectors not only need to have the ability to transmit signals at high speed, but they also must have the durability, ease of mating, and variety of options to respond to the demands of all designs.

The FI-R is the ideal connector series to meet these demands.

Features

•0.5mm terminal pitch, 3.8mm height connector, compact design with 21, 31, 41, and 51 positions.

- •Stable mating with large mating guides on the plug.
- •Strong PCB retention with solder hold-downs on the receptacle.
- •Impedance matching: 100 ohm. Ground reinforced by shell structure and hold-downs.
- •Receptacle options include with and without shell, and right-angle and straight types, all with a common footprint.
- •Mechanical lock to prevent mis-mating and accidental unmating.

•Plug options for discrete wire crimping, fine coaxial wire soldering, and FFC to suit a variety of needs.

•VESA standard connector for TV LCD interface.

2/15

General Specification

Receptacle

A1. <u>FI-RE**S-HF</u> (Right-angle, shell type) A2. <u>FI-RE**S-VF</u> (Straight, shell type)

No. of Contacts: 21, 31, 41, 51pos.

Contact Resistance: 50m ohm max.

Dielectric Withstanding Voltage: AC500Vr.m.s, 1 minute

Operating Temperature: -40Deg. C to +80Deg. C Rated Current: AC, DC 0.8A per terminal Insulation Resistance: 100M ohm min. Pitch: 0.5mm

Plug, Crimp Type

- B1. <u>FI-RE**HL</u> (Mechanical lock, shell type)
- B2. FI-RC3-1A-1E-15000 (Crimp for upper contact)
- B3. FI-RC3-1B-1E-15000 (Crimp for lower contact)

No. of Contacts: 21, 31, 41, 51pos.

Contact Resistance: 50m ohm max.

Dielectric Withstanding Voltage: AC500Vr.m.s, 1 minute

Operating Temperature: -40Deg. C to +80Deg. C Rated Current: AC, DC 0.7A per terminal

Insulation Resistance: 100M ohm min.

Pitch: 0.5mm

Applicable Cable: 30, 32, 36 AWG

Plug, Solder Type

C1. <u>FI-RE**CL</u> (Mechanical lock, shell type)

C2. <u>FI-RE**CL-SH2-3000</u> (Cover shell for solder type)

No. of Contacts: 21, 31, 41, 51pos.

Contact Resistance: 50m ohm max.

Dielectric Withstanding Voltage: AC500Vr.m.s, 1 minute

Operating Temperature: -40Deg. C to +80Deg. C Rated Current: AC, DC 0.7A per terminal

Insulation Resistance: 100M ohm min.

Pitch: 0.5mm

Applicable Cable: Coaxial cable 40 AWG





Materials and Finishes

Receptacle

A1.	FI-RE**S-HF	(Right-angle,	shell type)
-----	-------------	---------------	-------------

Component	Material / Finish	
Contact	Copper alloy / Contact area Au, SMT Terminal area Sn plating	
Insulator	Heat resistant plastic / None	
Shell	Stainless steel / None	

A2. <u>FI-RE**S-VF</u> (Straight, shell type)

Component	Material / Finish]
Contact	Copper alloy / Contact area Au, SMT Terminal area Sn plating	
Insulator	Heat resistant plastic / None	. S.
Shell	Stainless steel / None]

Plug, Crimp Type

B1. <u>FI-RE**HL</u> (Mechanical lock, shell type)

Component	Material / Finish	
Press Fit Shell	Copper alloy / Sn plating	A A A A
Insulator	Heat resistant plastic / None	4
Lock Spring	Stainless steel / None	

B2. FI-RC3-1A-1E-15000 (Crimp for upper contact)

Component	Material / Finish	
Contact	Phosphor bronze / Contact area Au, Terminal area Sn plating	



B3. FI-RC3-1B-1E-15000 (Crimp for lower contact)

Component	Material and Finish	
Contact	Phosphor bronze / Contact area Au,	
	Terminal area Sn plating	10

Materials and Finishes

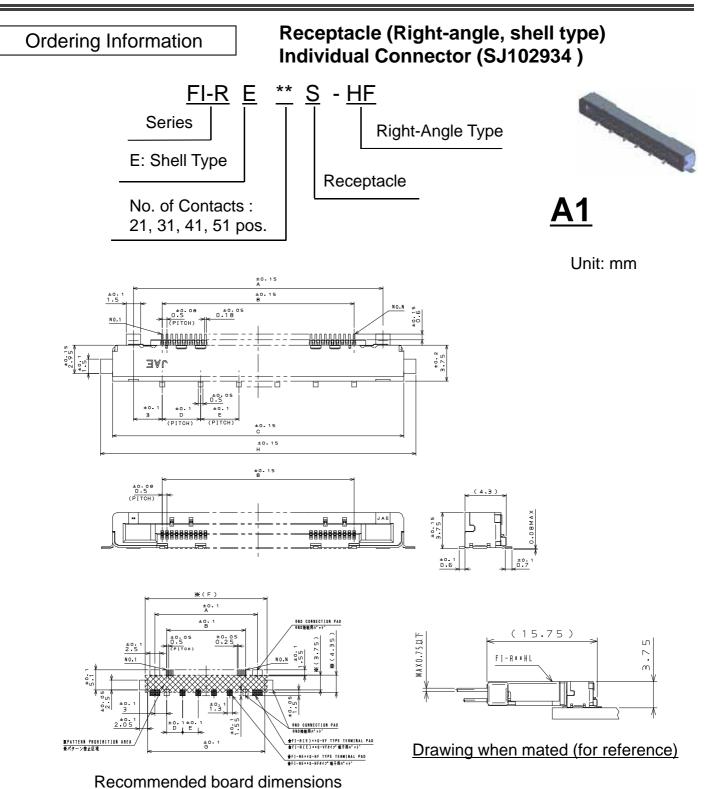
Plug, Solder Type

C1. <u>FI-RE**CL</u> (Mechanical lock, shell type)

Component	Material / Finish	
Contact	Copper alloy / Contact area Au,	
	Terminal area Sn plating	
Press Fit Shell	Copper alloy / Sn plating	
Insulator	Heat resistant plastic / None	
Lock Spring	Stainless steel / None	

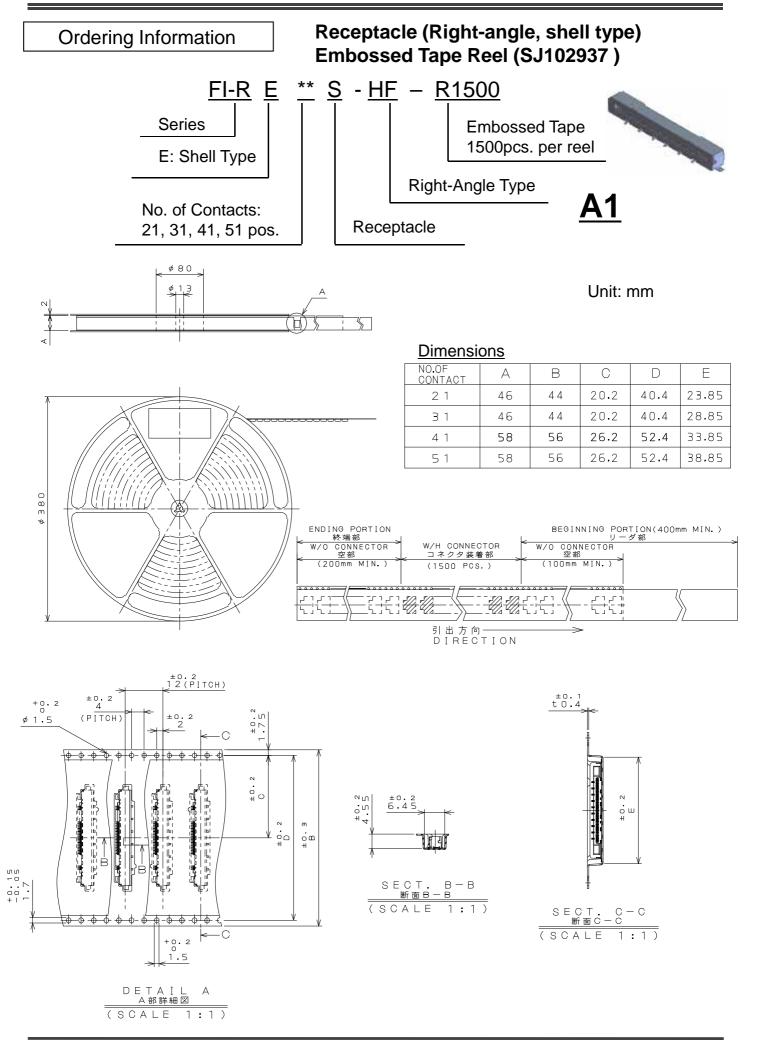
C2. <u>FI-RE**CL-SH2-3000</u> (Cover shell for solder type)

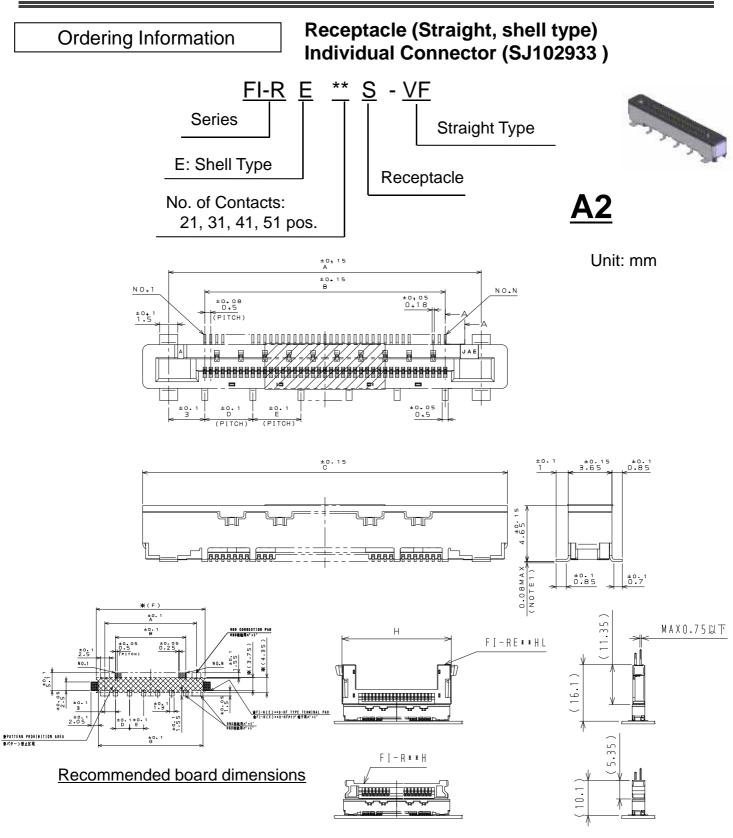
Component	Material / Finish	2 - 2 -
Cover Shell	Stainless steel / None	1



Dimensions

DEMENSION NO.OF CONTACTS(N)	А	В	С	D	E	F	G	Н
2 1	16	10	20.35	з		20.95	19.75	22.85
3 1	2 1	15	25.35	4		25.95	24.75	27.85
4 1	26	20	30.35	4	4	30.95	29.75	32.85
5 1	31	25	35.35	5	5	35.95	34.75	37.85



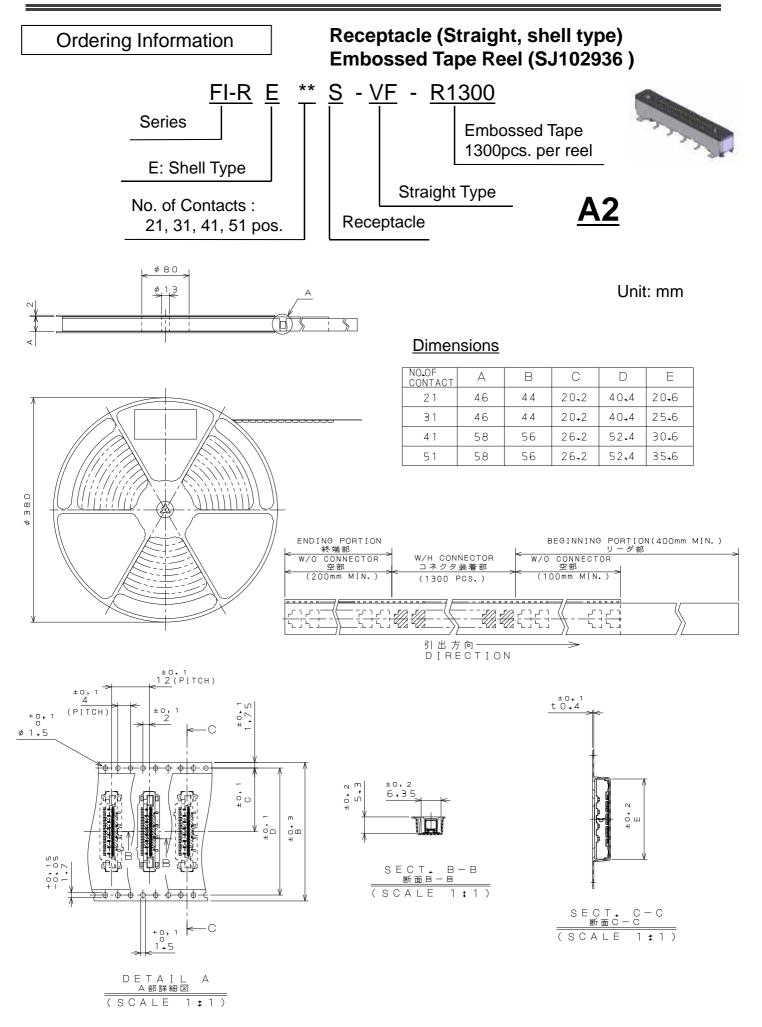


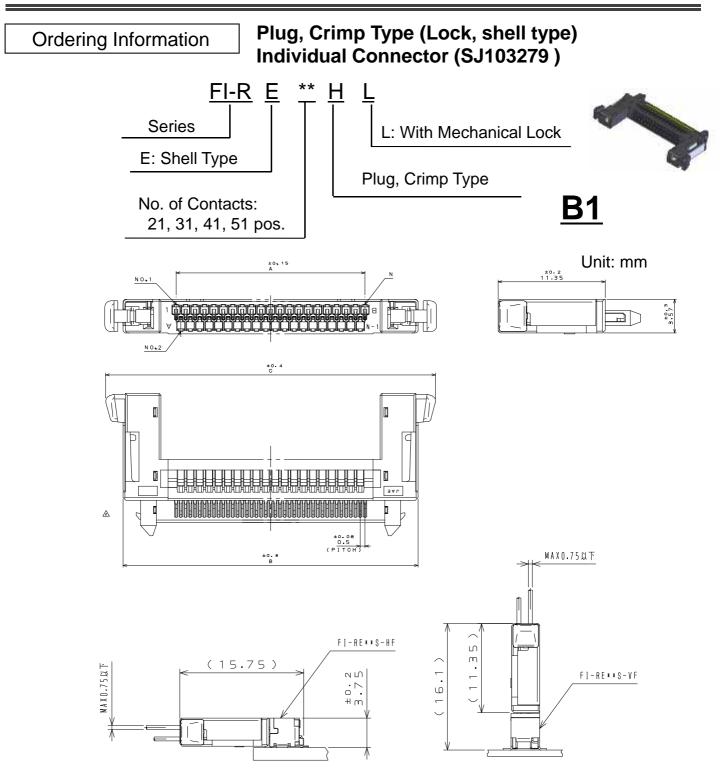
Drawing when mated (for reference)

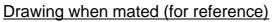
Dimensions

D E M E N S I O N C O N T A C T S (N)	А	В	С	D	E	F	G	н
2 1	16	10	20.35	З		20,95	19.75	21.25
3 1	2 1	15	25.35	4		25.95	24.75	26.25
4 1	26	20	30.35	4	4	30.95	29.75	31.25
5 1	Э 1	25	35.35	5	Б	35.95	34.75	36.25

JAE PMK Div. Proprietary. Copyright © 2013, Japan Aviation Electronics Industry, Ltd.

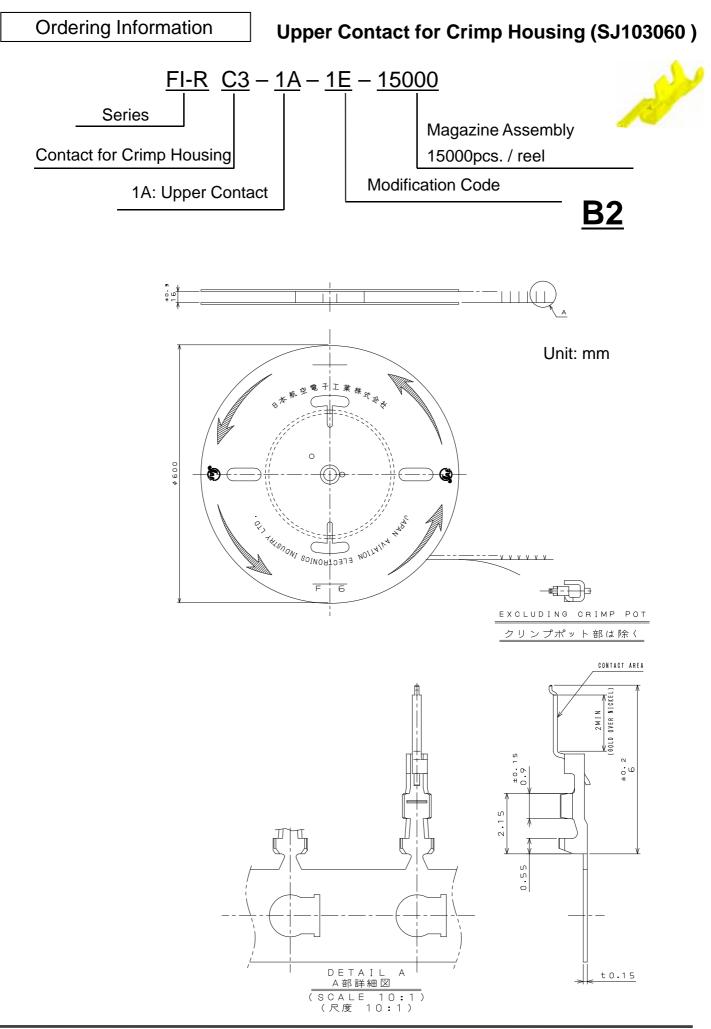


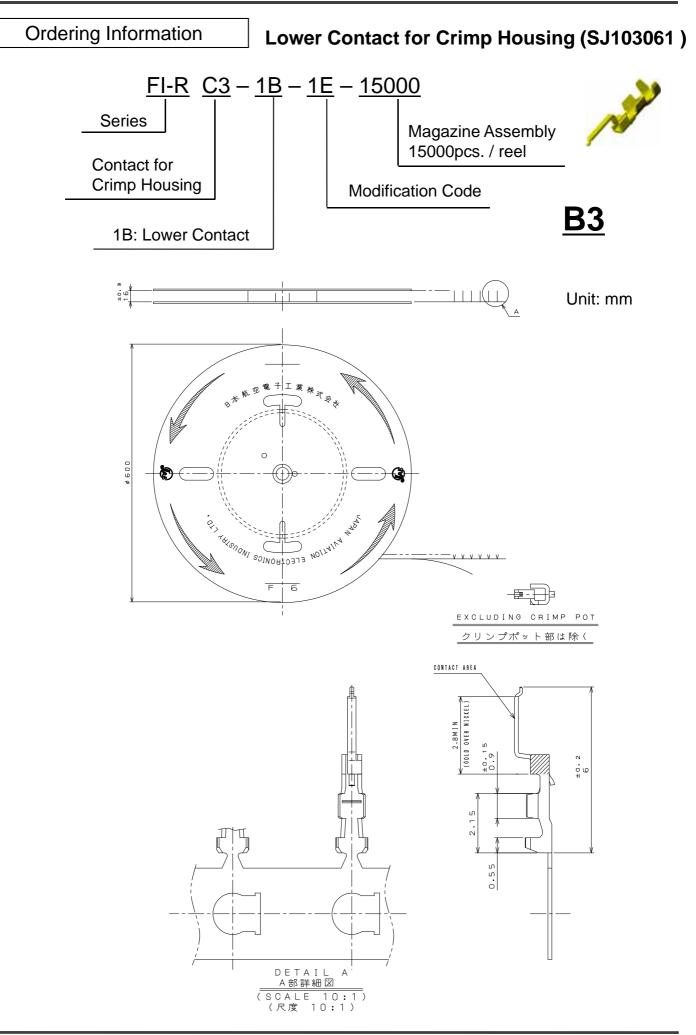


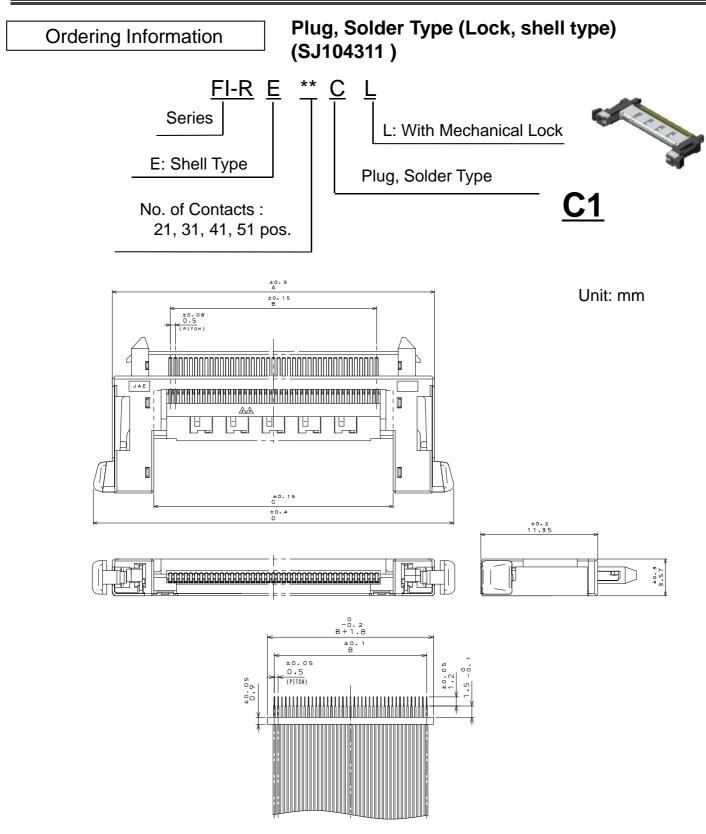


Dimensions

D E M E N S I O N O O F C O N T A C T S (N)	A	В	С
2 1	10	21.25	24.95
3 1	15	26.25	29.95
4 1	20	31.25	34.95
5 1	25	36.25	39,95





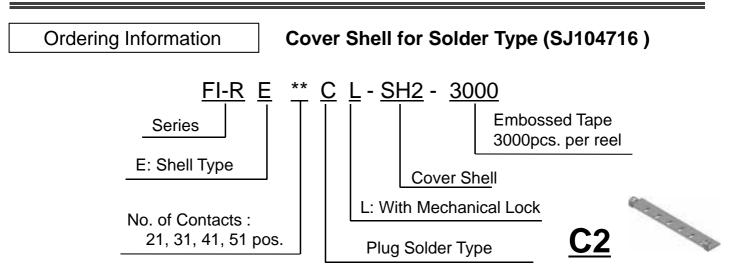


Drawing when cable is connected (for reference)

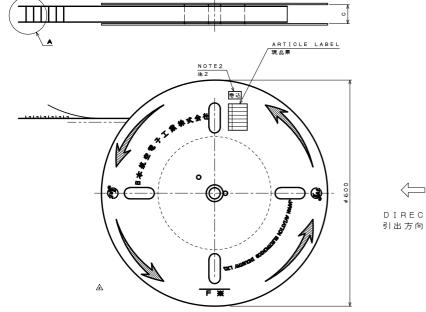
Dimensions

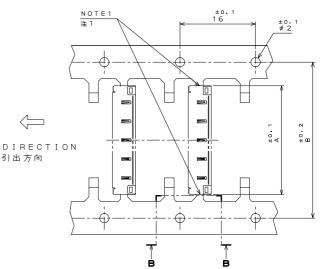
DIMENSION NO.OF CONTACTS(N)	А	В	С	D
21	21.25	10.0	13.2	24.95
31	26.25	15.0	18.2	29.95
4 1	31.25	20.0	23.2	34.95
51	36.25	25.0	28.2	39.95

JAE PMK Div. Proprietary. Copyright © 2013, Japan Aviation Electronics Industry, Ltd.



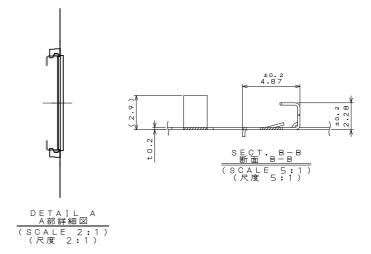
Unit: mm





Dimensions

NO,OF CONTACT 芯数	А	В	С
2 1	13.0	19.0	26.0
31	18.0	28.0	40.0
4 1	23.0	35.0	50.0
51	28.0	34.0	40.0



Lineup

Receptacle





Number of	Туре	Mounting	Part Number	Reel
Contacts		Direction		Part Number
21	Shell	Right-angle	FI-RE21S-HF	FI-RE21S-HF-R1500
		Straight	FI-RE21S-VF	FI-RE21S-VF-R1300
31	Shell	Right-angle	FI-RE31S-HF	FI-RE31S-HF-R1500
		Straight	FI-RE31S-VF	FI-RE31S-VF-R1300
41	Shell	Right-angle	FI-RE41S-HF	FI-RE41S-HF-R1500
		Straight	FI-RE41S-VF	FI-RE41S-VF-R1300
51	Shell	Right-angle	FI-RE51S-HF	FI-RE51S-HF-R1500
		Straight	FI-RE51S-VF	FI-RE51S-VF-R1300

Plug, Crimp Type



Number of Contacts	Туре	Mechanical Lock	Part Number
21	Shell	Yes	FI-RE21HL
31	Shell	Yes	FI-RE31HL
41	Shell	Yes	FI-RE41HL
51	Shell	Yes	FI-RE51HL



Plug, Solder Type

Number of Contacts	Туре	Mechanical Lock	Part Number	Cover Shell Part Number
21	Shell	Yes	FI-RE21CL	FI-RE21CL-SH2-3000
31			FI-RE31CL	FI-RE31CL-SH2-3000
41			FI-RE41CL	FI-RE41CL-SH2-3000
51			FI-RE51CL	FI-RE51CL-SH2-3000

Related Documents

·Contact Crimp Tool (Manual)

Part Number: CT150-4C-FIR Handling Instruction: T700276

· Contact Crimp Tool (Semi-automatic machine)

Press Machine

Part Number: CT215-4B Handling Instruction: T707064

Applicator

Part Number: 350-FI-2B Handling Instruction: T703263

Notice:

1. The values specified in this brochure are only for reference. The products and their specifications are subject to change without notice. Contact our sales staff for further information before considering or ordering any of our products. For purchase, a product specification must be agreed upon.

2. Users are requested to provide protection circuits and redundancy circuits to ensure safety of the equipment, and sufficiently review the suitability of JAE's products to the equipment.

3. The products presented in this brochure are designed for the uses recommended below.

We strongly suggest you contact our sales staff when considering use of any of the products in any other way than the recommended applications or for a specific use that requires an extremely high reliability.

(1) Applications that require consultation:

(i) Please contact us if you are considering use involving a quality assurance program that you specify or that is peculiar to the industry, such as:

Automotive electrical components, train control, telecommunications devices (mainline), traffic light control, electric power, combustion control, fire prevention or security systems, disaster prevention equipment, etc.

(ii) We may separately give you our support with a quality assurance program that

you specify, when you think of a use such as:

Aviation or space equipment, submarine repeaters, nuclear power control systems, medical equipment for life support, etc.

(2) Recommended applications include:

Computers, office appliances, telecommunications devices (terminals, mobile units), measuring equipment, audiovisual equipment, home electric appliances, factory automation equipment, etc.

Japan Aviation Electronics Industry, Limited

* The specifications in this brochure are subject to change without notice. Please contact JAE for information.