■ NTC熱敏電阻器 NTC THERMISTOR

● 概述

這是一種負温度系數電阻器,其阻值 隨環境温度的升高而降低,這種熱敏 電阻是由2種或4種鐵,鎳、鈷、錳或 銅的金屬氧化物經過成型并在高温(1200℃至1500℃)下燒結而制得。

• NTC熱敏電阻的主要技術參數

- * 零功率電阻值Rt 在規定温度下,采用引起電阻變化 相對于總的測量誤差來説可以忽略 不計的測量功率測得電阻值。
- * 額定零功率電阻值P₂₅ 熱敏電阻器的設計電阻值,通常是 指25℃時測得的零功率電阻值并標 志在熱敏電阻器上面。

* B值

B 值是負温度系數熱敏電阻器的熱 敏指數,它被定儀爲兩個温度下零 功率電阻值的自然對數之差與這兩 個温度倒數之差的比值:即:

$$B{=}ln\;\frac{R_{\scriptscriptstyle T1}}{R_{\scriptscriptstyle T2}}/(\frac{1}{T_{\scriptscriptstyle 1}}{-}\frac{1}{T_{\scriptscriptstyle 2}}){=}\;\frac{T_{\scriptscriptstyle 1}\,T_{\scriptscriptstyle 2}}{T_{\scriptscriptstyle 2}{\cdot}\,T_{\scriptscriptstyle 1}}ln\;\frac{R_{\scriptscriptstyle T1}}{R_{\scriptscriptstyle T2}}$$

式中: R_{T1} - 温度爲T1 時的零功率電 阻值

> R_{T2} -温度爲T2時的零功率電 阻值

除非特别指出,B值是由25℃(298. 15K)和50℃(323.15K)的零功率 電阻值計算而得到的,B值在工作温 度範圍内并不是一個嚴格的常數。

* 零功率電阻温度系數 а т

指在規定温度下,熱敏電阻器的零功率電阻隨温度的變化率與它的零功率電阻之比,即:

$$\alpha_{T} = \frac{1}{R_{T}} \frac{DR_{T}}{DT} = -\frac{B}{T_{2}}$$

式中: α_τ-温度爲T時的零功率電阻 温度系數

R--温度爲T時的零功率電阻

T-温度(以K表示)

B-B值

OUTLINE

This is a Negative Temperature Coefficient Resistor Whose resistance changes with ambient temperature changes. Thermistor comprises 2or 4 kinds of metal oxides of iron, nickel,cobalt, manganese and copper, being shaped and Sintered at high temperature(1200°C to 1500°C)

Critical Technical Parameters of NTC Thermistor

Rt---Resistance Value at Zero-power

It's a resistance which is got at a fixed temperature on a basis of a testing power which causes resistance to Vary in a range which can be ignored in relation to the total testing eror.

R25---Resistance Value at Rated Zero-power The design resistance of the thermistor usually refers to the resistance value got at Zero-power at $25\,^\circ\!\!\!\!\!\!^\circ$, which is usually indicated on the thermistor.

B Value

B value stands for the thermal exponent at a negative temperature coefficient. It's defined as a ratio of the balance between the natural logarithms of resistance values at zero-power to the balance between the reciprocals of the two temperatures. The formula is as below:

$$B = \ln \frac{R_{T1}}{R_{T2}} / (\frac{1}{T_1} - \frac{1}{T_2}) = \frac{T_1 T_2}{T_2 - T_1} \ln \frac{R_{T1}}{R_{T2}}$$

In this formula: $R_{\scriptscriptstyle T1}$ is the resistance at Zero-power when the temperature is $T_{\scriptscriptstyle 1}$

 R_{12} is the resistance at Zero-power when the temperature is T_2 Unless otherwise specified, B value is got by calculating the Zero-power resistances at $25\,^{\circ}\mathrm{C}$ ($298.15\mathrm{K}$) and $50\,^{\circ}\mathrm{C}$ ($323.15\mathrm{K}$) . It's not a firm constant within the range of working temperature.

Resistance-to-Temperature Coefficient at Zero-power It refers to the ratio of changes of a thermistor. Resistance value at Zero-powerwhen The temperature, to the resistance value at Zero-power The formula is as below:

$$\alpha_T = \frac{1}{R_T} \frac{DR_T}{DT} = -\frac{B}{T_2}$$

In this formula, " α " stands for the resistance-temperature coefficient at Zero-power when the temperature is T: $R_{\scriptscriptstyle T}$ stands for the resistance value at Zero-power when the temperature is T

T stands for thetemperature(in K)

B stands for B value

風華高科

* 最大穩態電流 [...

在環境温度爲25℃時充許施加在 熱敏電阻器上的最大連續電流。

* 耗散系數 δ

在規定的環境温度下,熱敏電阻器 耗散功率變化與其相應温度變化之 比,即: $\delta = \triangle P/\triangle T$,在工作温 度範圍内, δ 隨環境温度變化而有 所變化。

* 熱時間常數 τ

在零功率條件下,當温度發生突變時,熱敏電阻體温度變化了始末兩個温度差的63.2%所需的時間。 т與熱敏電阻器的熱容量C成正比,與其耗散系數 δ 成反比,即: $\tau = C / \delta$

■應用範圍

適用于轉換電源、開關電源、UPS 電源、各類電加熱器、電子節能燈、 電子鎮流器、各種電子裝置電源電 路的保護以及彩色顯示管、白熾燈 及其它照明燈具的燈絲保護。

Max. steady state current. I max.

The maximum allowable continuous current passing through thermistor at 25° C.

Dissipation Coefficient δ

It's the ratio of the changes with a thermistor dissipation power, in a pre-set ambient temperature, to the changes with the temperature. The formula is as below: $\delta = \triangle P/\triangle T$, δ changes in response when the ambient temperature changes, within the ranges of the working temperature.

Thermal Time Constant

At Zero-power and when amutatio occurs with the temperature, the time "t", which is-spent for finishing 63.2% of the gap between the beginning temperature and the ending temperature in the thermistor. is directly proportional to "c",the heat capacity of the thermistor, and is inversely proportional to δ , the dissip ation constant. That is " τ =C/ δ " .

APPLICATIONS

Conversion power supply, switch power, UPS power, Kinds of electric heter, electronic energy-saving lamps, electronic ballast etc all kinds of power cicuit proterction of electronic equipments, filament proterction of CRT, bulb and other lighting lamps.

■ 抑制浪涌電流負温度系數(NTC)熱敏電阻器 Surge-Arrestor NTC Thermistor

• 特性

* 體積小、功率大、抑制浪涌 電流能力强

* 反應速度快

* B值大,殘余電阻小、 壽命長、可靠性高、 系列安全,工作圍寬。

FEATURES

Small in size, high-powered, and very capable of bringing down the surge current;

Quick in reaction;

High in B value and low in residual current;

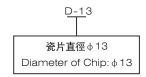
Long service life and high reliability;

High coefficient of safety and wide range of application.

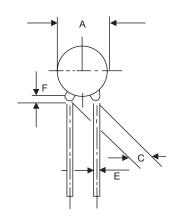
• 訂貨方式 HOW TO ORDER

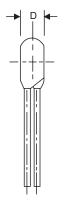


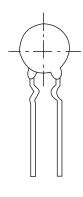




● 外型尺寸 DIMENSIONS (mm)







尺寸(mm)

規格 Type	A _{MAX}	C ± 1	D _{MAX}	E±0.05	F _{MAX}
D-20	22	7.5/10	7	1.0	4
D-15	16.5	7.5	6	1.0	4
D-13	14.5	7.5	6	0.8	4
D-11	12.5	7.5	5	0.8	4
D-9	10.5	7.5	5	0.8	4
D-7	8.5	5.0	5	0.5	4

* 注: 對于芯片直徑 < Φ13, 工作電流 <2A的規格, E可取0.6。

Remarks: "E"value may be 0.6 for resistors for which the chip's diameter is ≤13 and the working current is ≤2A.



● 電性能 SPECIFICATIONS & PROPERTIES

型號 Model	R25℃ ±20%(Ω)	最大穩態 電流(A) Max. Steady- current(A)	最大電流時近 似電阻值(Ω) Approx R of Max.Cur.(Ω)	耗散系數 Power Dissipation coe- fficient(mW/℃)	時間常數 Time Constant (s)
NTC 5D-7	5	2	0.241	10	30
NTC 8D-7	8	1.5	0.436	9	28
NTC 10D-7	10	1	0.572	9	27
NTC 16D-7	16	0.7	0.897	9	27
NTC 22D-7	22	0.6	1.083	8	27
NTC 2.5D-9	2.5	4	0.128	11	35
NTC 3D-9	3	4	0.133	11	35
NTC 5D-9	5	3	0.236	11	35
NTC 8D-9	8	2	0.382	11	34
NTC 10D-9	10	2	0.467	11	34
NTC 16D-9	16	1	0.688	11	32
NTC 22D-9	22	1	0.899	11	30
NTC 25D-9	25	1	0.914	12	30
NTC 35D-9	35	1	1.103	12	30
NTC 50D-9	50	1	1.265	11	30
NTC 60D-9	60	1	1.521	11	30
NTC 80D-9	80	0.8	2.108	11	30
NTC 100D-9	100	0.8	2.576	11	30
NTC 120D-9	120	0.8	3.115	11	30
NTC 200D-9	200	0.5	5.900	10	32
NTC 300D-9	300	0.5	9.150	10	32
NTC 2.5D-11	2.5	5	0.120	13	46
NTC 3D-11	3	5	0.126	13	45
NTC 5D-11	5	4	0.228	13	45
NTC 8D-11	8	3	0.301	13	45
NTC 10D-11	10	3	0.395	14	47
NTC 16D-11	16	2	0.488	14	50
NTC 2.5D-13	2.5	6	0.099	13	60
NTC 3D-13	3	6	0.112	14	60
NTC 5D-13	5	5	0.136	15	68
NTC 8D-13	8	4	0.256	15	65
NTC 10D-13	10	4	0.271	15	65
NTC 16D-13	16	3	0.368	16	60
NTC 3D-15	3	7	0.094	18	76
NTC 4D-15	4	6	0.128	20	76
NTC 5D-15	5	6	0.132	20	76
NTC 8D-15	8	5	0.196	20	80
NTC 10D-15	10	5	0.255	20	85
NTC 16D-15	16	4	0.307	19	77
NTC 3D-20	3	8	0.079	24	100
NTC 5D-20	5	7	0.106	23	87
NTC 8D-20	8	6	0.157	23	105
NTC 10D-20	10	6	0.194	23	118