

GC8!) & 'D'UghjW9bWUdgi 'UhY'9G8'DfchYWjcb'D]cXYg'

DESCRIPTION

The ESD5Z24 is designed to protect voltage sensitive components from ESD and transient voltage events. Excellent clamping capability, low leakage, and fast response time, make these parts ideal for ESD protection on designs where board space is at a premium. Because of its small size, it is suited for use in cellular phones, portable devices, digital cameras, power supplies and many other portable applications.

Features

- ◆ IEC61000-4-2 Level 4 ESD Protection
- Protects one directional I/O line
- Low clamping voltage
- Working voltages: 24V
- Low leakage current

AUf_]b[.)G

Applications

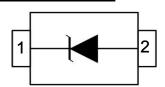
- ♦ Microprocessor based equipment
- Personal Digital Assistants (PDA's)
- Notebooks, Desktops, and Servers
- Portable Instrumentation
- Peripherals
- Pagers

Din Configuration





7]fWi]h8]U[fUa



Mechanical Characteristics

◆ Package: SOD-523

◆ Flammability Rating: UL 94V-0

 ◆ High temperature soldering guaranted: 260 ℃/10s

Page:1

Packaging: Tape and Reel

Absolute Maximum Ratings (T_A=25°C unless otherwise specified)

Parameter	Symbol	Value	Unit	
ESD per IEC 61000-4-2 (Air)	VESD	± 15	KV	
ESD per IEC 61000-4-2 (Contact)	A E 9 D	± 8	ľζV	
Total Power Dissipation on FR-5 Board (Note 1) @ Ta=25°C	P_{D}	150	mW	
Operating Temperature	Торт	−55 to +125	°C	
Storage Temperature	Тѕтс	−55 to +150	°C	
Lead Solder Temperature – Maximum (10 Second Duration)	TL	260(10S)	°C	

hese ratings are limiting values above which the serviceability of the diode may be impaired **Bch/.**1.FR-5=1.0x0.75x0.62 in

2. The above data above is for reference only.

DN:T20317A0





Transient Voltage Suppressors

Electrical Characteristics (TA=25°C unless otherwise specified)

Symbol	Param	Test Condition	Min	Тур	Max	Units
V_{RWM}	Reverse Working Voltage				24	V
V_{BR}	Reverse Breakdown Voltage	I _T = 1mA	26			٧
I _R	Reverse Leakage Current	V _{RWM} = 24V			5	μΑ
V _C	Clamping Voltage	$I_{PP} = 1A, t_p = 8/20 \mu s$			35	V
CJ	Junction Capacitance	V _R = 0V, f = 1MHz			50	pF

The above data are for reference only.



ELECTRICAL CHARACTERISTICS CURVE

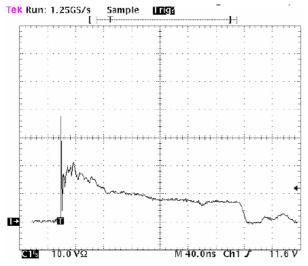


Figure 1. ESD Clamping Voltage Screenshot Positive 8 kV contact per IEC 61000-4-2

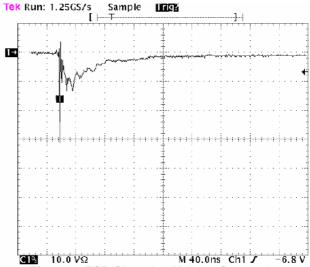


Figure 2. ESD Clamping Voltage Screenshot Negative 8 kV contact per IEC 61000-4-2

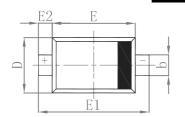
The above data are for reference only.

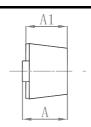
http://www.microdiode.com Rev:2020A0 Page :3

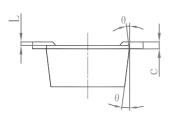


Outlitne Drawing

SOD-523 Package Outline Dimensions

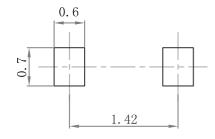






Symbol	Dimensions In Millimeters		Dimensions In Inches		
Syllibol	Min	Max	Min	Max	
Α	0.510	0.770	0.020	0.031	
A1	0.500	0.700	0.020	0.028	
b	0.250	0.350	0.010	0.014	
С	0.080	0.150	0.003	0.006	
D	0.750	0.850	0.030	0.033	
E	1.100	1.300	0.043	0.051	
E1	1.500	1.700	0.059	0.067	
E2	0.200 REF		0.008 REF		
Ĺ	0.010	0.070	0.001	0.003	
K	7° REF		7° REF		

Suggested Pad Layout



Note:

- 1.Controlling dimension:in/millimeters.
- 2.General tolerance: ±0.05mm.
- $3. \\ The pad layout is for reference purposes only.$

PACKAGE SPECIFICATIONS

Package	Reel Size	Reel DIA. (mm)	Q'TY/Reel (pcs)	Box Size (mm)	QTY/Box (pcs)	Carton Size (mm)	Q'TY/Carton (pcs)
SOD-523	7'	178	3000	183×188×80	18,000	386×265×215	108,000

Important Notice and Disclaimer

Microdiode Electronics (Jiangsu) reserves the right to make changes to this document and its products and specifications at any time without notice. Customers should obtain and confirm the latest product information and specifications before final design, purchase or use.

Microdiode Electronics (Jiangsu) makes no warranty, representation or guarantee regarding the suitability of its products for any particular purpose, not does Microdiode Electronics (Jiangsu) assume any liability for application assistance or customer product design. Microdiode Electronics (Jiangsu) does not warrant or accept any liability with products which are purchased or used for any unintended or unauthorized application.

No license is granted by implication or otherwise under any intellectual property rights of Microdiode Electronics (Jiangsu).

Microdiode Electronics (Jiangsu) products are not authorized for use as critical components in life support devices or systems without express written approval of Microdiode Electronics (Jiangsu).