

# **ULTRA LOW CAPACITANCE STEERING DIODE/TVS ARRAY**



### **DESCRIPTION**

The PLR0524 is an ultra low capacitance steering diode/TVS array. This device is designed to protect computing applications such as gigabit Ethernet, HDMI, USB(1.0-3.0) and DVI interfaces as well as telecommunication equipment and systems. The PLR0524 is available in the space-saving DFN-10 package configuration.

This device meets the IEC 61000-4-2 (ESD), 61000-4-2 (EFT) and 61000-4-4 (Surge) requirements. At higher operating frequencies or faster edge rates, insertion loss and signal integrity are a major concern. This device in conjunction with passive components integrated into a TVS/filter network can be used for EMI/RFI protection.

#### **FEATURES**

- Compatible with IEC 61000-4-2 (ESD): Air 15kV, Contact 8kV
- Compatible with IEC 61000-4-4 (EFT): 40A 5/50ns
- Compatible with IEC 61000-4-5 (Lightning): 5A 8/20μs
- ESD Protection > 25 kilovolts
- Low Leakage Current < 0.5μA
- Protects 4 Lines
- Ultra Low Capacitance: 0.7pF Typical(I/O to GND)
- RoHS Compliant
- REACH Compliant

### MECHANICAL CHARACTERISTICS

- Molded JEDEC DFN-10 Package
- Approximate Weight: 7 milligrams
- Lead-Free Pure-Tin Plating (Annealed)
- Solder Reflow Temperature:

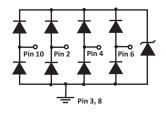
Pure-Tin - Sn, 100: 260-270°C

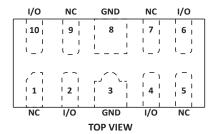
- 8mm Tape and Reel Per EIA Standard 481
- Flammability Rating UL 94V-0

### **APPLICATIONS**

- Gigabit Ethernet
- DVI Interface
- High-Speed Data Line ESD Protection
- FireWire, SATA & PCIe Interfaces
- IEEE 1394 to 3.2Gbps
- USB 1.0, USB 2.0 & USB 3.0
- HDMI 1.4 & 2.0 Interfaces

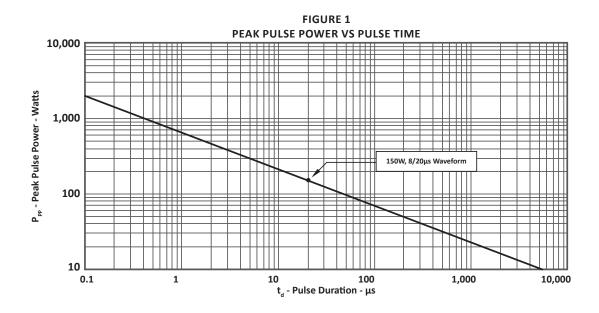
## **CIRCUIT DIAGRAM & PIN CONFIGURATION**

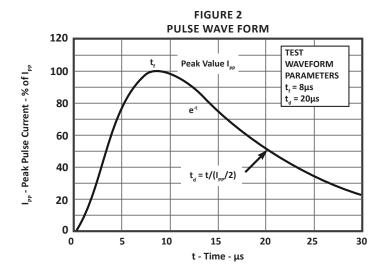


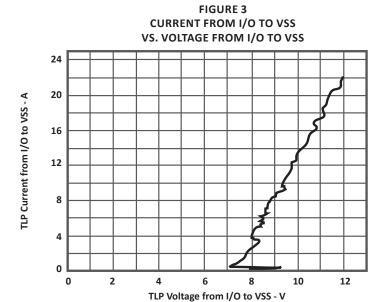


MAXIMUM RATINGS @ 25°C Unless Otherwise Specified								
PARAMETER SYMBOL VALUE UNITS								
Peak Pulse Current	I <sub>PP</sub>	5	Amps					
Operating Temperature	T <sub>L</sub>	-55 to 150	°C					
Storage Temperature	T <sub>STG</sub>	-55 to 150	°C					
Peak Pulse Power (tp = 8/20μs) - See Figure 1	P <sub>PP</sub>	150	Watts					

ELECTRICAL CHARACTERISTICS PER LINE @ 25°C Unless Otherwise Specified								
PART NUMBER	DEVICE MARKING	RATED STAND-OFF VOLTAGE	MINIMUM BREAKDOWN VOLTAGE	MAXIMUM CLAMPING VOLTAGE (Fig. 2)	MAXIMUM LEAKAGE CURRENT	TYPICAL CAPACITANCE I/O - GND		
		V <sub>wM</sub> VOLTS	@ 1mA V <sub>(BR)</sub> VOLTS	@ I <sub>p</sub> = 1A V <sub>c</sub> VOLTS	@V <sub>wм</sub> Ι <sub>D</sub> μΑ	@0V, 1MHz C pF		
PLR0524	24D	5.0	6.0	12	0.5	0.7		







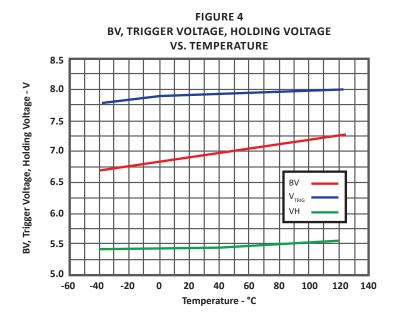
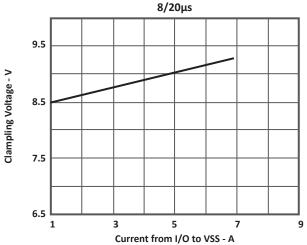
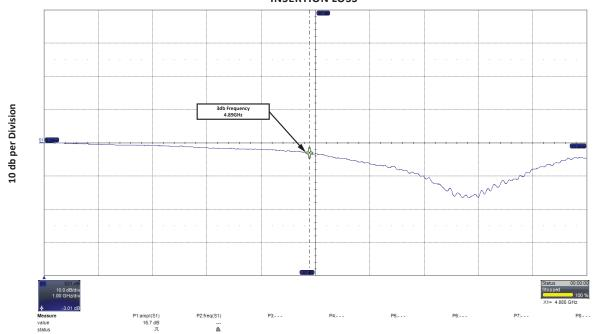


FIGURE 5
CLAMPING VOLTAGE VS CURRENT FROM I/O TO VSS





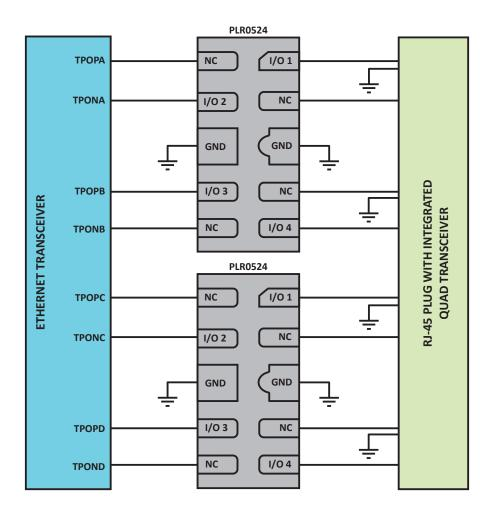


1.6GHz per Divison
Indicative Representation of Insertion Loss for PLR0524P

## **APPLICATION INFORMATION**

### **GIGABIT ETHERNET APPLICATION**

The PLR0524 is used as secondary protection where there are integrated magnetics in the RJ-45 connector.

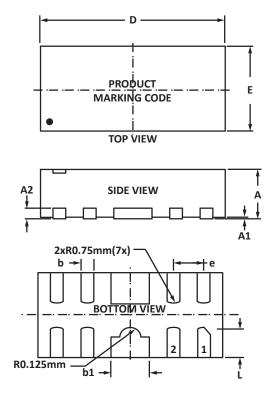




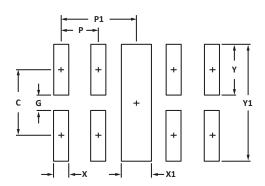
## **DFN-10S1 PACKAGE INFORMATION**

OUTLINE DIMENSIONS							
DIM	MILLIN	IETERS	INCHES				
וווועו	MIN	MAX	MIN	MAX			
Α	0.45	0.65	0.018	0.026			
A1	0.00	0.05	0.000	0.002			
A2	0.13	0.21	0.005	0.008			
b	0.15	0.25	0.006	0.010			
b1	0.35	0.45	0.014	0.018			
D	2.40	2.60	0.094	0.102			
Е	0.89	1.12	0.035	0.044			
е	0.50 N	ominal	0.020 N	Iominal			
L	0.36	0.46	0.014	0.018			
NOTES							

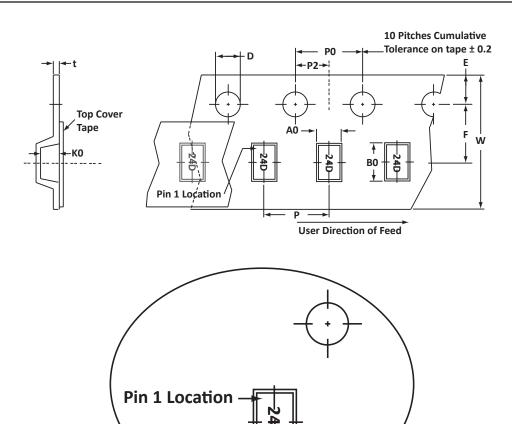
1. Controlling dimension: millimeters.



PAD LAYOUT						
DIM	MILLIMETERS	INCHES				
DIIVI	NOMINAL	NOMINAL				
С	0.875	0.34				
G	0.20	0.008				
Р	0.50	0.020				
P1	1.00	0.039				
Х	0.25	0.010				
X1	0.46	0.018				
Υ	0.675	0.027				
Y1	1.55	0.061				
NOTES 1. Controlling dimension: millimeters.						



# **TAPE AND REEL**



**Exploded View** 

SPECIFICATIONS												
REEL DIA.	TAPE WIDTH	A0	В0	ко	D	E	F	W	P0	P2	Р	tmax
178mm (7")	8mm	1.20 ± 0.10	2.70 ± 0.10	0.75 ± 0.10	1.50 ± 0.10	1.75 ± 0.10	3.50 ± 0.05	8.00 ± 0.30	4.00 ± 0.10	2.00 ± 0.05	4.00 ± 0.10	0.25

## NOTES

- 1. Dimensions are in millimeters.
- 2. Surface mount product is taped and reeled in accordance with EIA-481.
- 3. Suffix T7 = 7" Reel 3,000 pieces per 8mm tape.
- 4. Marking on Part marking code (see page 2).

ORDERING INFORMATION							
BASE PART NUMBER	LEADFREE SUFFIX	TAPE SUFFIX	QTY/REEL	REEL SIZE	TUBE QTY		
PLR0524	n/a	-T7	3,000	7"	n/a		
This device is only available in a Lead-Free configuration.							

05375.R11 3/16 Page 8 <u>www.protekdevices.com</u>

### **COMPANY INFORMATION**

### **COMPANY PROFILE**

In business more than 20 years, ProTek Devices™ is a privately held semiconductor company. The company offers a product line of overvoltage protection and overcurrent protection components. These include transient voltage suppressor array (TVS arrays) avalanche breakdown diode, steering diode TVS array and electronics SMD chip fuses. These components deliver circuit protection in electronic systems from numerous overvoltage and overcurrent events. They include lightning; electrostatic discharge (ESD); nuclear electromagnetic pulses (NEMP); inductive switching; and electromagnetic interference (EMI) / radio frequency interference (RFI). ProTek Devices also offers high performance interface and linear products. They include analog switches; multiplexers; LED drivers; LED wafer die for ESD protection; audio control ICs; RF and related high frequency products.

### **CONTACT US**

### **Corporate Headquarters**

2929 South Fair Lane Tempe, Arizona 85282 USA

### By Telephone

General: 602-431-8101

Sales: & Marketing: 602-414-5109 Customer Service: 602-414-5114 Product Technical Support: 602-414-5107

**Bv** Fax

General: 602-431-2288

### By E-mail:

Asia Sales: <u>asiasales@protekdevices.com</u>
Europe Sales: <u>europesales@protekdevices.com</u>
U.S. Sales: <u>ussales@protekdevices.com</u>
Distributor Sales: <u>distysales@protekdevices.com</u>

Distributor Sales: <a href="mailto:distysales@protekdevices.com">distysales@protekdevices.com</a>
Customer Service: <a href="mailto:service@protekdevices.com">service@protekdevices.com</a>
Technical Support: <a href="mailto:support@protekdevices.com">support@protekdevices.com</a>

#### ProTek Devices (Asia Pacific) Pte. Ltd.

8 Ubi Road 2, #06-19

Zervex

Singapore - 408538 Tel: +65-67488312 Fax: +65-67488313

#### Web

www.protekdevices.com

COPYRIGHT © ProTek Devices 2013 - This literature is subject to all applicable copyright laws and is not for resale in any manner.

SPECIFICATIONS: ProTek reserves the right to change the electrical and or mechanical characteristics described herein without notice

DESIGN CHANGES: ProTek reserves the right to discontinue product lines without notice and that the final judgement concerning selection and specifications is the buyer's and that in furnishing engineering and technical assistance. ProTek assumes no responsibility with respect to the selection or specifications of such products. ProTek makes no warranty, representation or guarantee regarding the suitability of its products for any particular purpose, nor does ProTek assume any liability arising out of the application or use of any product or circuit and specifically disclaims any and all liability without limitation special, consequential or incidental damages.

LIFE SUPPORT POLICY: ProTek Devices products are not authorized for use in life support systems without written consent from the factory.