



# NHD-0420DZW-AY5

## **Character OLED Display Module**

**Newhaven Display** NHD-0420-4 Lines x 20 Characters

DZW-**OLED** A-Model

Y-**Emitting Color: Yellow** +5V power supply

**RoHS Compliant** 

## **Newhaven Display International, Inc.**

2661 Galvin Ct. Elgin IL, 60124

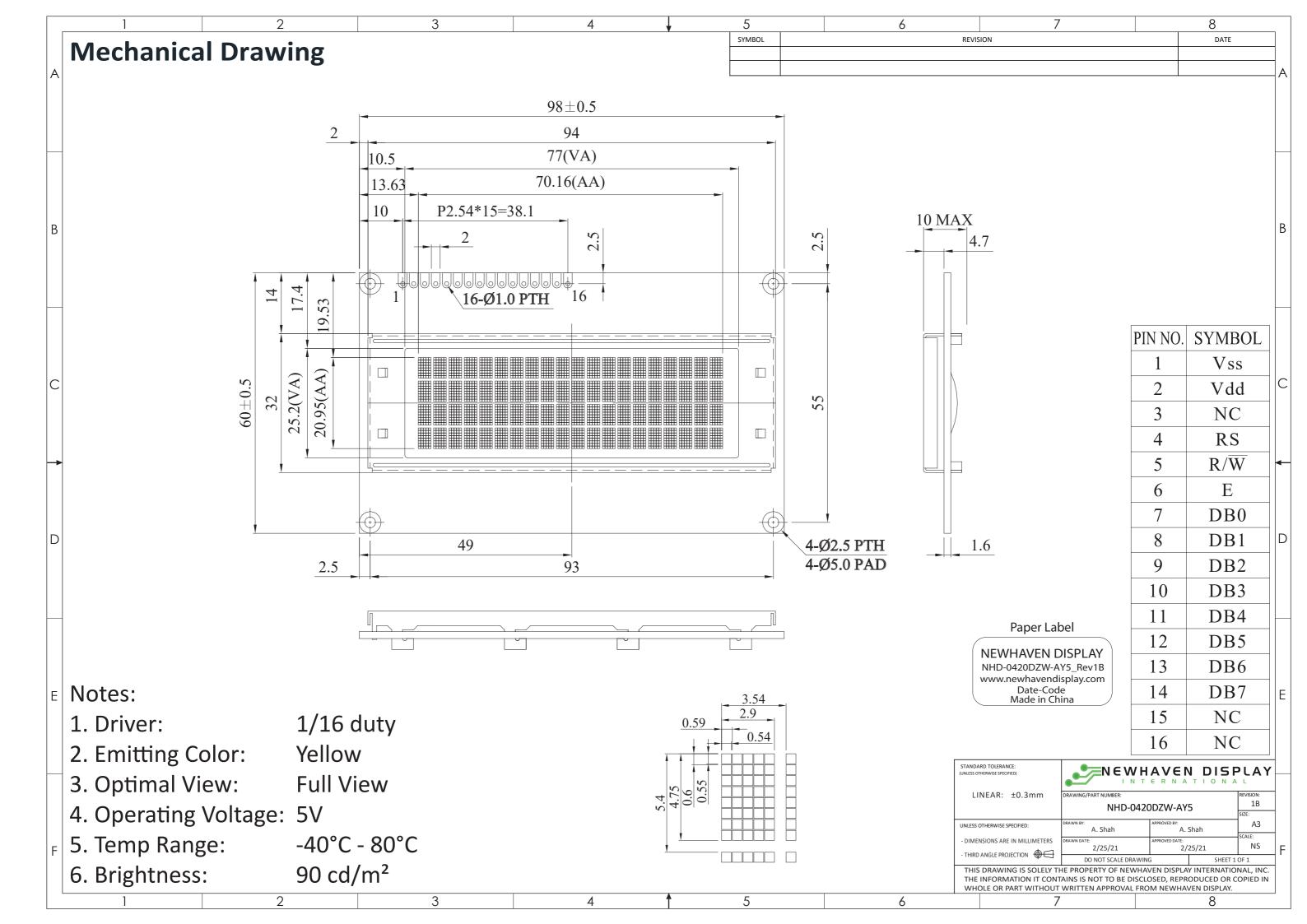
Ph: 847-844-8795 Fax: 847-844-8796

## **Document Revision History**

| Revision | Date      | Description   | Changed by |  |  |  |  |
|----------|-----------|---|------------|--|--|--|--|
| 0        | 4/1/2011  | Initial Product Release                                     | -          |  |  |  |  |
| 1        | 5/26/2011 | Block diagram & Jumper selections updated                   | AK         |  |  |  |  |
| 2        | 6/10/2011 | Serial Interface Update                                     | JT         |  |  |  |  |
| 3        | 7/12/2011 | Serial interface information & Pin description updated      | AK         |  |  |  |  |
| 4        | 8/31/2011 | Font tables updated   | AK         |  |  |  |  |
| 5        | 9/30/2011 | Jumper selections updated                                   | AK         |  |  |  |  |
| 6        | 3/26/2012 | Jumper selections updated                                   | AK         |  |  |  |  |
| 7        | 2/8/2013  | Optical characteristics and mechanical drawing updated      | JN         |  |  |  |  |
| 8        | 9/7/2013  | Photo of jumpers (solder pads) added                        | AK         |  |  |  |  |
| 9        | 8/20/2015 | Photo of jumpers (solder pads) Updated                      | KA         |  |  |  |  |
| 10       | 10/26/16  | Electrical Characteristics Updated                          | TM         |  |  |  |  |
| 11       | 3/2/17    | Electrical and Optical Characteristics Updated              | TM         |  |  |  |  |
| 12       | 4/17/19   | Supply Voltage Updated                                      | SB         |  |  |  |  |
| 13       | 4/23/19   | Drawing Note Correction                                     | SB         |  |  |  |  |
| 14       | 8/7/19    | OLED Panel Redesign   | SB         |  |  |  |  |
| 15       | 2/25/21   | Controller IC Upgraded; Updated Supply Current, MAX Storage | AS         |  |  |  |  |
|          |           | Temperature, Optical Characteristics & Quality Information  |            |  |  |  |  |
|          |           | Part Revision Upgraded from Rev1A to Rev1B                  |            |  |  |  |  |

### **Functions and Features**

- 4 lines x 20 characters
- Built-in LCD comparable controller
- Parallel or serial MPU interface (Default 6800 MPU parallel)
- +5.0V Power Supply
- Size compatible to NHD-0420DZ series Character LCDs
- RoHS compliant



## **Pin Description**

## Parallel Interface (default):

| Pin No. | Symbol    | <b>External Connection</b> | Function Description  |
|---------|-----------|----------------------------|---|
| 1       | $V_{SS}$  | Power Supply               | Ground  |
| 2       | $V_{DD}$  | Power Supply               | Supply Voltage for OLED and logic                               |
| 3       | NC        | -                          | Must not be connected   |
| 4       | RS        | MPU                        | Register Select signal. RS=0: Command, RS=1: Data               |
| 5       | R/W       | MPU                        | Read/Write select signal, R/W=1: Read R/W: =0: Write            |
| 6       | E         | MPU                        | Operation Enable signal. Falling edge triggered.                |
| 7-10    | DB0 – DB3 | MPU                        | Four low order bi-directional three-state data bus lines. These |
|         |           |                            | four are not used during 4-bit operation.                       |
| 11-14   | DB4 – DB7 | MPU                        | Four high order bi-directional three-state data bus lines.      |
| 15      | NC        | -                          | Must not be connected   |
| 16      | NC        | -                          | Must not be connected   |

## **Serial Interface:**

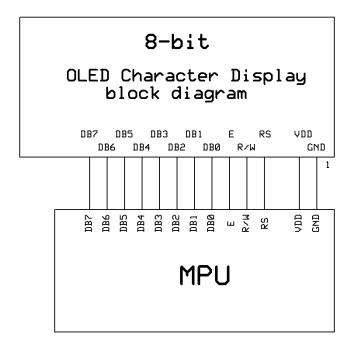
| Pin No. | Symbol   | <b>External Connection</b> | Function Description              |
|---------|----------|----------------------------|-----------------------------------|
| 1       | $V_{SS}$ | Power Supply               | Ground                            |
| 2       | $V_{DD}$ | Power Supply               | Supply Voltage for OLED and logic |
| 3-11    | NC       | -                          | Must not be connected             |
| 12      | SCL      | MPU                        | Serial Clock signal               |
| 13      | SDO      | MPU                        | Serial Data output signal         |
| 14      | SDI      | MPU                        | Serial Data input signal          |
| 15      | /CS      | MPU                        | Active LOW Chip Select signal     |
| 16      | NC       | -                          | Must not be connected             |

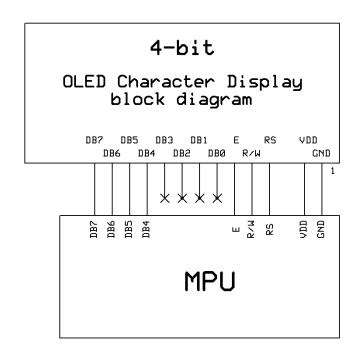
## **Jumper Selections**

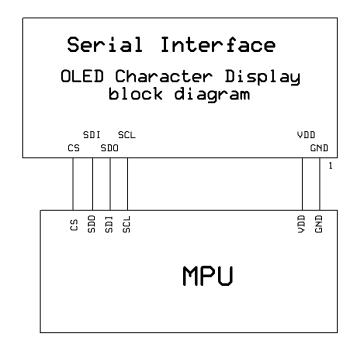
| MPU Interface               | H_PS_L | J68_J80 | H_SHL_L | H_CS1_L | H_CS2_L | JCS1  | JCS2  |
|-----------------------------|--------|---------|---------|---------|---------|-------|-------|
| 6800-MPU Parallel (default) | Η      | J68     | Н       | L       | Н       | X     | X     |
| 8080-MPU Parallel           | Η      | J80     | Н       | L       | Н       | X     | X     |
| Serial MPU                  | Ĺ      | X       | Н       | Open    | Open    | Short | Short |

X = Don't care

## **Wiring Diagrams**







### **Electrical Characteristics**

| Item                        | Symbol          | Condition                                    | Min.                  | Тур. | Max.                  | Unit |
|-----------------------------|-----------------|--|-----------------------|------|-----------------------|------|
| Operating Temperature Range | Тор             | Absolute Max                                 | -40                   | -    | +80                   | °C   |
| Storage Temperature Range   | T <sub>ST</sub> | Absolute Max                                 | -40                   | -    | +85                   | °C   |
|                             |                 |  |                       |      |                       |      |
| Supply Voltage              | $V_{DD}$        | -  | 4.8                   | 5.0  | 5.3                   | V    |
| Supply Current              | I <sub>DD</sub> | T <sub>OP</sub> =25°C, V <sub>DD</sub> =5.0V | -                     | 65   | 97.5                  | mA   |
| ,                           |                 | 50% Checkerboard                             |                       |      |                       |      |
| "H" Level input             | V <sub>IH</sub> | -  | 0.8 * V <sub>DD</sub> | ı    | $V_{DD}$              | V    |
| "L" Level input             | VIL             | -  | $V_{SS}$              | -    | 0.2 * V <sub>DD</sub> | V    |
| "H" Level output            | Vон             | -  | 0.8 * V <sub>DD</sub> | -    | $V_{DD}$              | V    |
| "L" Level output            | V <sub>OL</sub> | -  | $V_{SS}$              | ı    | 0.2 * V <sub>DD</sub> | V    |

### **Optical Characteristics**

|                           | Ite    | em   | Symbol         | Condition                                    | Min.     | Тур.    | Max | Unit  |
|---------------------------|--------|------|----------------|--|----------|---------|-----|-------|
| Outine                    | Тор    |      | φΥ+            |  | 80       | -       | -   | 0     |
| Optimal                   | Bottom |      | φΥ-            |  | 80       | -       | -   | 0     |
| Viewing<br>Angles         | Left   |      | θХ-            |  | 80       | -       | -   | 0     |
| Angles                    | Righ   | nt   | θХ+            |  | 80       | -       | -   | 0     |
| Contrast Rat              | io     |      | CR             | -  | 10,000:1 | -       | -   | -     |
| Dosmansa T                | ina a  | Rise | T <sub>R</sub> | -  | -        | 10      | -   | μs    |
| Response Time             |        | Fall | T <sub>F</sub> | -  | -        | 10      | -   | μs    |
| Brightness <sup>2,3</sup> | }      |      | Lv             | T <sub>OP</sub> =25°C, V <sub>DD</sub> =5.0V | 70       | 90      | -   | cd/m² |
| Lifetime <sup>1</sup>     |        |      | -              | 50% Checkerboard                             | 80,000   | 100,000 | -   | Hrs.  |

#### Note:

- 1) Lifetime at typical temperature is based on accelerated high-temperature operation. Lifetime is tested at average 50% pixels on and is rated as hours until half-brightness. The Display OFF command can be used to extend the lifetime of the display.
- Luminance of active pixels will degrade faster than inactive pixels. Residual (burn-in) images may occur. To avoid this, every pixel should be illuminated uniformly. Using a screensaver is highly recommended.
- 3) Brightness is related to the VDD, the brightness will be dimmer if used with lower voltages.

## **Table of Commands**

|  |    |     |     |           |      | Code |        |      |      |                                  |  | Max               |
|--|----|-----|-----|-----------|------|------|--------|------|------|----------------------------------|--|-------------------|
| Instruction                            | RS | R/W | DB7 | DB6       | DB5  | DB4  | DB3    | DB2  | DB1  | DB0                              | Description  | Execution<br>Time |
| Clear Display                          | 0  | 0   | 0   | 0         | 0    | 0    | 0      | 0    | 0    | 1                                | Clears entire<br>display.<br>Does not change<br>DDRAM address.                       | 2ms               |
| Return<br>Home                         | 0  | 0   | 0   | 0         | 0    | 0    | 0      | 0    | 1    | 0                                | Sets DDRAM Address to 0x00. Returns shifted display to original position.            | 600us             |
| Entry Mode<br>Set                      | 0  | 0   | 0   | 0         | 0    | 0    | 0      | 1    | I/D  | S                                | Sets cursor to auto<br>Increment or<br>Decrement, and<br>sets display shift.         | 600us             |
| Display<br>ON/OFF<br>control           | 0  | 0   | 0   | 0         | 0    | 0    | 1      | D    | С    | В                                | Sets Display (D) ON/OFF. Sets Cursor (C) ON/OFF. Sets Blinking (B) of cursor ON/OFF. | 600us             |
| Cursor/Displ<br>ay Shift               | 0  | 0   | 0   | 0         | 0    | 1    | s/c    | R/L  | 0    | 0                                | Moves cursor & shifts display without changing DDRAM contents.                       | 600us             |
| Function Set                           | 0  | 0   | 0   | 0         | 1    | DL   | 1      | 0    | FT1  | FT0                              | Set interface data<br>length.<br>Select Font Table.                                  | 600us             |
| Set CGRAM<br>address                   | 0  | 0   | 0   | 1         | ACG5 | ACG4 | ACG3   | ACG2 | ACG1 | ACG0                             | Move to CGRAM address.   | 600us             |
| Set DDRAM address                      | 0  | 0   | 1   | ADD6      | ADD5 | ADD4 | ADD3   | ADD2 | ADD1 | ADD0                             | Move to DDRAM address.   | 600us             |
| Read Busy<br>Flag &<br>Address         | 0  | 1   | BF  | AC6       | AC5  | AC4  | AC3    | AC2  | AC1  | AC0                              | Read Busy Flag<br>(BF) and Address<br>Counter.                                       | 600us             |
| Write data<br>to CGRAM<br>or DDRAM     | 1  | 0   |     |           |      | Writ | e Data |      |      |                                  | Write data to<br>CGRAM or DDRAM  | 600us             |
| Read data<br>from<br>CGRAM or<br>DDRAM | 1  | 1   |     | Read Data |      |      |        |      |      | Read data from<br>CGRAM or DDRAM | 600us  |                   |

## **Instruction Descriptions**

When an instruction is being executed, only the Busy Flag read instruction can be performed. During execution of an instruction, the Busy Flag = "1". When BF = "0" instructions can be sent to the controller.

### **Clear Display**

| RS | R/W | DB7 | DB6 | DB5 | DB4 | DB3 | DB2 | DB1 | DB0 |
|----|-----|-----|-----|-----|-----|-----|-----|-----|-----|
| 0  | 0   | 0   | 0   | 0   | 0   | 0   | 0   | 0   | 1   |

This instruction is used to clear the display by writing 0x20 in all DDRAM addresses. This instruction does not change the DDRAM Address.

#### **Return Home**

| RS | R/W | DB7 | DB6 | DB5 | DB4 | DB3 | DB2 | DB1 | DB0 |
|----|-----|-----|-----|-----|-----|-----|-----|-----|-----|
| 0  | 0   | 0   | 0   | 0   | 0   | 0   | 0   | 1   | 0   |

This instruction is used to set the DDRAM Address to 0x00 and shifts the display back to the original state. The cursor (if on) will be at the first line's left-most character. The DDRAM contents on the display do not change.

### **Entry Mode Set**

| ı | RS | R/W | DB7 | DB6 | DB5 | DB4 | DB3 | DB2 | DB1 | DB0 |
|---|----|-----|-----|-----|-----|-----|-----|-----|-----|-----|
|   | 0  | 0   | 0   | 0   | 0   | 0   | 0   | 1   | I/D | S   |

I/D = Increment/Decrement

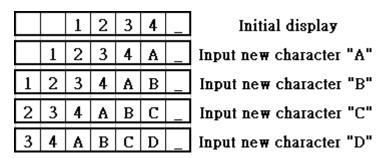
When I/D = "1", the DDRAM or CGRAM Address with automatically increment when a character code is written into or read from the DDRAM or CGRAM. The auto-increment will move the cursor one character space to the right.

When I/D = "0", the DDRAM or CGRAM Address with automatically decrement when a character code is written into or read from the DDRAM or CGRAM. The auto-decrement will move the cursor one character space to the left.

#### S = Shift Entire Display

When S = "1", the entire display is shifted to the right (when I/D = "0") or left (when I/D = "1").

### I/D=1, S=1



### I/D=0, S=1

| Initial display         |   |   | _        | 4 | 3 | 2 | 1 |
|-------------------------|---|---|----------|---|---|---|---|
| Input new character "A" |   | Α | 4        | 3 | 2 | 1 |   |
| Input new character "B" | Α | В | <u>3</u> | 2 | 1 |   |   |
| Input new character "C" | В | С | 2        | 1 |   |   |   |
| Input new character "D" | С | D | 1        |   |   |   |   |

### **Display ON/OFF**

| <br> |     |     |     |     |     |     |     |     |     |
|------|-----|-----|-----|-----|-----|-----|-----|-----|-----|
| RS   | R/W | DB7 | DB6 | DB5 | DB4 | DB3 | DB2 | DB1 | DB0 |
| 0    | 0   | 0   | 0   | 0   | 0   | 1   | D   | С   | В   |

D = Display ON/OFF

When D = "1", the display is turned ON. When D = "0", the display is turned OFF. Contents in DDRAM are not changed.

#### C = Cursor ON/OFF

When C = "1", the cursor is displayed. The cursor is displayed as 5 dots on the  $8^{th}$  line of a character. When C = "0", the cursor is OFF.

#### B = Blinking Cursor

When B = "1", the entire character specified by the cursor blinks at a speed of 409.6ms intervals. When B = "0", the character does not blink, the cursor remains on.

### **Cursor/Display Shift**

| RS | R/W | DB7 | DB6 | DB5 | DB4 | DB3 | DB2 | DB1 | DB0 |
|----|-----|-----|-----|-----|-----|-----|-----|-----|-----|
| 0  | 0   | 0   | 0   | 0   | 1   | S/C | R/L | 0   | 0   |

| S/C | R/L | Shift Function  |
|-----|-----|---|
| 0   | 0   | Shifts the cursor position to the left (AC is decremented by 1).              |
| 0   | 1   | Shifts the cursor position to the right (AC is incremented by 1).             |
| 1   | 0   | Shifts the entire display to the left. The cursor follows the display shift.  |
| 1   | 1   | Shifts the entire display to the right. The cursor follows the display shift. |

When the display is shifted repeatedly, each line moves only horizontally. The second line display does not shift into the first line.

The Address Counter does not change during a Display Shift.

#### **Function Set**

| RS | R/W | DB7 | DB6 | DB5 | DB4 | DB3 | DB2 | DB1 | DB0 |
|----|-----|-----|-----|-----|-----|-----|-----|-----|-----|
| 0  | 0   | 0   | 0   | 1   | DL  | 1   | 0   | FT1 | FT0 |

DL = Interface Data Length

When DL = "1", the data is sent or received in 8-bit length via DB7...DB0.

When DL = "0", the data is sent or received in 4-bit length via DB7...DB4. When the 4-bit data length is used, the data must be sent or received in two consecutive writes/reads to combine the data into full 8-bits.

#### FT1, FT0 = Font Table Selection

| FT1 | FT0 | Font Table          |
|-----|-----|---------------------|
| 0   | 0   | English / Japanese  |
| 0   | 1   | Western European #1 |
| 1   | 0   | English / Russian   |
| 1   | 1   | Western European #2 |

**Note:** Changing the font table during operation will immediately change any data currently on the display to the corresponding character on the newly selected font table.

#### **Set CGRAM Address**

| RS | R/W | DB7 | DB6 | DB5  | DB4  | DB3  | DB2  | DB1  | DB0  |
|----|-----|-----|-----|------|------|------|------|------|------|
| 0  | 0   | 0   | 1   | ACG5 | ACG4 | ACG3 | ACG2 | ACG1 | ACG0 |

This instruction is used to set the CGRAM address into the Address Counter. Data can then be written to or read from the CGRAM locations. See section: "How to use CGRAM".

ACG5...ACG0 is the binary CGRAM address.

#### **Set DDRAM Address**

| RS | R/W | DB7 | DB6  | DB5  | DB4  | DB3  | DB2  | DB1  | DB0  |
|----|-----|-----|------|------|------|------|------|------|------|
| 0  | 0   | 1   | ADD6 | ADD5 | ADD4 | ADD3 | ADD2 | ADD1 | ADD0 |

This instruction is used to set the DDRAM address into the Address Counter. Data can then be written to or read from the DDRAM locations.

ADD6...ADD0 is the binary DDRAM address.

Line 1 = Address 0x00 through 0x13

Line 2 = Address 0x40 through 0x53

Line 3 = Address 0x14 through 0x27

Line 4 = Address 0x54 through 0x67

| 1  | 2  | 3  | 4  | 5  | 6  | 7  | 8  | 9  | 10 | 11 | 12 | 13 | 14 | 15 | 16 | 17 | 18 | 19 | 20 |
|----|----|----|----|----|----|----|----|----|----|----|----|----|----|----|----|----|----|----|----|
| 00 | 01 | 02 | 03 | 04 | 05 | 06 | 07 | 08 | 09 | 0A | OB | 0C | 0D | 0E | OF | 10 | 11 | 12 | 13 |
| 40 | 41 | 42 | 43 | 44 | 45 | 46 | 47 | 48 | 49 | 4A | 4B | 4C | 4D | 4E | 4F | 50 | 51 | 52 | 53 |
| 14 | 15 | 16 | 17 | 18 | 19 | 1A | 1B | 1C | 1D | 1E | 1F | 20 | 21 | 22 | 23 | 24 | 25 | 26 | 27 |
| 54 | 55 | 56 | 57 | 58 | 59 | 5A | 5B | 5C | 5D | 5E | 5F | 60 | 61 | 62 | 63 | 64 | 65 | 66 | 67 |

### **Read Busy Flag and Address Counter**

| RS | R/W | DB7 | DB6 | DB5 | DB4 | DB3 | DB2 | DB1 | DB0 |
|----|-----|-----|-----|-----|-----|-----|-----|-----|-----|
| 0  | 1   | BF  | AC6 | AC5 | AC4 | AC3 | AC2 | AC1 | AC0 |

This instruction is used to read the Busy Flag (BF) to indicate if the display controller is performing an internal operation.

The Address Counter is read simultaneously with checking the Busy Flag.

When BF = "1", the controller is busy and the next instruction will be ignored.

When BF = "0", the controller is not busy and is ready to accept instructions.

AC6...AC0 is the binary location of either the CGRAM or DDRAM current address.

#### Write Data to CGRAM or DDRAM

| RS | R/W | DB7 | DB6 | DB5 | DB4   | DB3  | DB2 | DB1 | DB0 |
|----|-----|-----|-----|-----|-------|------|-----|-----|-----|
| 1  | 0   |     |     |     | Write | Data |     |     |     |

This instruction is used to write 8-bits of data to the CGRAM or DDRAM at the current address counter. After the write is complete, the address is automatically incremented or decremented by 1 according to the Entry Mode.

### **Read Data from CGRAM or DDRAM**

| RS | R/W | DB7 | DB6 | DB5 | DB4  | DB3  | DB2 | DB1 | DB0 |
|----|-----|-----|-----|-----|------|------|-----|-----|-----|
| 1  | 1   |     |     |     | Read | Data |     |     |     |

This instruction is used to read 8-bits of data to the CGRAM or DDRAM at the current address counter. After the read is complete, the address is automatically incremented or decremented by 1 according to the Entry Mode.

The Set CGRAM Address or Set DDRAM Address Instruction must be executed before this instruction can be performed, otherwise the first Read Data will not be valid.

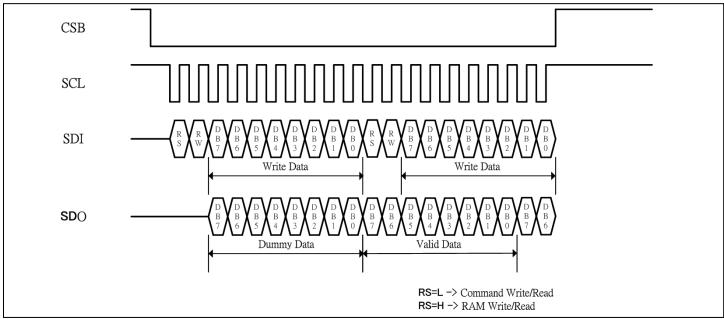
### **MPU Interface**

When DL is set for 8-bit mode, the display interfaces with the MPU with DB7...DB0 (DB7 is the MSB). When DL is set for 4-bit mode, the display interfaces with the MPU with only DB7...DB4 (DB7 is the MSB). Each instruction must be sent in two operations, the 4 high-order bits first, followed by the 4 low-order bits. The Busy Flag must be checked after completion of the entire 8-bit instruction.

#### **Serial Interface**

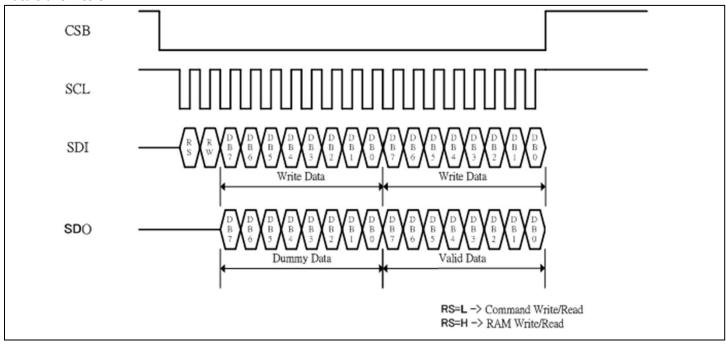
In serial interface mode, instructions and data are both sent on the SDI line and clocked in with the SCL line. /CS must go LOW before transmission, and must go HIGH when switching between writing instructions and writing data. The data on SDI is clocked into the LCD controller on the rising edge of SCL in the following format:

#### **Instruction transmission:**

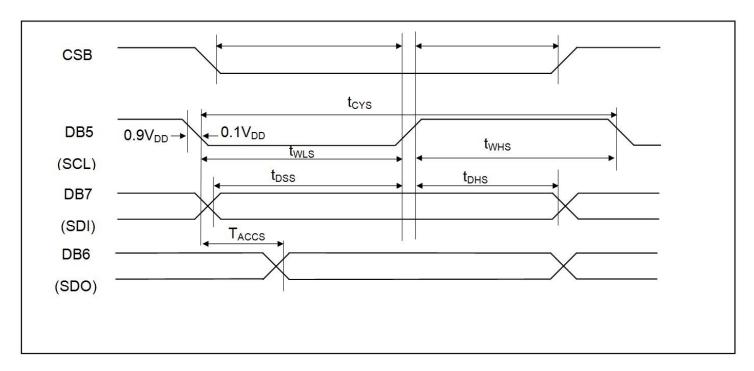


<sup>\*</sup>Note: RS and RW should be used between each instruction.

### Data transmission:



\*Note: RS and RW only need to be set at the start of continuous data transmission.



| Item                 | Signal    | Symbol | Min. | Тур. | Max. | Unit | Note |
|----------------------|-----------|--------|------|------|------|------|------|
| Serial clock cycle   | DB5 (SCL) | tCYS   | 300  | -    | -    | ns   |      |
| SCL high pulse width | DB5 (SCL) | tWHS   | 100  | -    | -    | ns   |      |
| SCL low pulse width  | DB5 (SCL) | tWLS   | 100  | -    | -    | ns   |      |
| CSB setup time       | CSB       | tCSS   | 150  | -    | -    | ns   |      |
| CSB hold time        | CSB       | tCHS   | 150  | -    | -    | ns   |      |
| Data setup time      | DB7 (SDI) | tDSS   | 100  | -    | -    | ns   |      |
| Data hold time       | DB7 (SDI) | tDHS   | 100  | -    | -    | ns   |      |
| Read access time     | DB6 (SDO) | tACCS  | -    | -    | 80   | ns   |      |

## **Built-in Font Tables**

English/Japanese (FT[1:0] = 00, default)

| Upper 4bit | ш                 | LLLH | LLHL     | LLHH      | LHLL | LHLH | LHHL | LHHH | HLLL | HLLH | HLHL | HLHH     | HHLL      | HHLH | HHHL | ннн |
|------------|-------------------|------|----------|-----------|------|------|------|------|------|------|------|----------|-----------|------|------|-----|
| LLLL       | CG<br>RAM<br>(1)  | *    |          | 8         | 8    | F    |      | Ħ    | 1    |      |      |          | •         |      | œ    | p   |
| LLLH       | CG<br>RAM<br>(2)  |      |          | 1         | A    |      |      | •    |      |      | -    | P        |           |      |      | a   |
| LLHL       | CG<br>RAM<br>(3)  |      |          | 2         |      | H    |      | 7    |      |      |      | *        | •         |      | B    | B   |
| LLHH       | CG<br>RAM<br>(4)  |      | #        |           |      | W    |      |      |      |      |      |          | <b>H.</b> |      |      | 8   |
| LHLL       | CG<br>RAM<br>(5)  |      | *        | #         |      | I    | 8    | ш    | 17   |      |      | H        |           | 1    |      | 8   |
| LHLH       | CG<br>RAM<br>(6)  |      |          |           |      | Ш    |      | W    |      |      |      | *        | *         |      |      |     |
| LHHL       | CG<br>RAM<br>(7)  |      | 88       | 8         |      | W    | Ŧ    | w    |      |      | Ð    | Ħ        |           |      | 1    |     |
| LHHH       | CG<br>RAM<br>(8)  |      | <b>.</b> | <b>N</b>  |      | W    | 8    | w    | B    |      | R    | #        | <b>8</b>  |      | m    | *   |
| HLLL       | CG<br>RAM<br>(5)  |      | ¥.       |           |      | **   | 4    | ×    |      | •    | •    | 7        | *         | Ų.   |      | *   |
| HLLH       | CG<br>RAM<br>(10) |      | ×        | W         |      |      |      | I.   | ш    |      | ij   | *        |           |      | -    |     |
| HLHL       | CG<br>RAM<br>(11) |      | **       |           | J    |      | J    | ×    | П    | *    | #    |          | ľ         | L.   | j    | ¥   |
| HLHH       | CG<br>RAM<br>(12) |      |          |           | *    |      | B.   | K    | 4    |      |      | *        | Ш         |      | *    | ×   |
| HHLL       | CG<br>RAM<br>(13) |      | •        | **        |      | ¥    | I    |      | ¥    |      | #    | n        | ħ         | P    | *    | B   |
| HHLH       | CG<br>RAM<br>(14) |      |          |           | M    |      | m    | *    |      |      | 1    | ×        | **        |      | ŧ.   | *   |
| HHHL       | CG<br>RAM<br>(15) |      |          | *         | H    |      | m    | *    |      |      |      | Ľ        |           |      | M    |     |
| нини       | CG<br>RAM<br>(16) |      | *        | <b>(*</b> |      |      | •    | #    | *    |      | •••  | <b>.</b> | ₽         |      |      |     |

## Western European table 1 (FT[1:0] = 01)

| Upper 4htt<br>Luver 4htt | ш                 | LLLH | LLHL | LLHH | LHLL | LHLH | LHHL | LHHH | HLLL | HLLH | HLHL | HLHH | HHLL | HHLH | HHHL | ннн |
|--------------------------|-------------------|------|------|------|------|------|------|------|------|------|------|------|------|------|------|-----|
| ш                        | CG<br>RAM<br>(1)  |      |      | Ø    | 3    | P    |      |      | Ø    |      |      |      |      |      |      | F   |
| LLLH                     | CG<br>RAM<br>(2)  |      |      | 1    | A    |      |      |      |      |      |      |      |      |      |      |     |
| LLHL                     | CG<br>RAM<br>(3)  |      |      | 2    | B    | R    | Ь    | •    |      |      |      |      |      |      |      |     |
| LLHH                     | CG<br>RAM<br>(4)  |      | Ħ    | 3    |      |      |      |      |      |      |      |      |      |      |      |     |
| LHLL                     | CG<br>RAM<br>(5)  |      |      | 4    | D    | T    |      | ŧ.   |      |      |      |      |      |      |      |     |
| LHLH                     | CG<br>RAM<br>(6)  |      |      |      |      | W    |      | L.I  |      |      |      |      |      |      |      |     |
| LHHL                     | CG<br>RAM<br>(7)  |      | 8    | 6    |      | W    | f    | w    |      |      |      |      |      |      |      |     |
| LHHH                     | CG<br>RAM<br>(8)  |      |      | r    | 8    | W    | 9    | w    |      |      |      |      |      |      |      |     |
| HLLL                     | CG<br>RAM<br>(9)  |      | K    | 8    | H    | ×    | h    | ×    |      |      |      |      |      |      |      |     |
| HLLH                     | CG<br>RAM<br>(10) |      |      | 9    | I    | ¥    |      |      |      |      |      |      |      |      |      |     |
| HLHL                     | CG<br>RAM<br>(11) |      | **   |      |      | Z    |      |      |      |      |      |      |      |      |      | I   |
| HLHH                     | CG<br>RAM<br>(12) |      |      |      | K    |      | k    |      |      |      |      |      |      |      |      |     |
| HHLL                     | CG<br>RAM<br>(13) |      | •    |      |      | ¥    |      |      |      |      |      |      |      |      |      |     |
| HHLH                     | CG<br>RAM<br>(14) |      |      |      | M    |      | m    |      |      |      |      |      |      |      |      |     |
| HHHL                     | CG<br>RAM<br>(15) |      |      |      | H    |      |      |      |      |      |      |      |      |      |      |     |
| нннн                     | CG<br>RAM<br>(16) |      |      |      |      |      | 0    |      |      |      | H    |      |      |      | Ш    |     |

## English/Russian (FT[1:0] = 10)

| Upper<br>Shit | ш                 | LLLH | LLHL | LLHH | LHLL | LHLH | LHHL | LHHH | HLLL | HLLH     | HLHL | HLHH | HHLL | HHLH | HHHL | ннн |
|---------------|-------------------|------|------|------|------|------|------|------|------|----------|------|------|------|------|------|-----|
| ш             | CG<br>RAM<br>(1)  | Å    |      | 8    |      | P    |      |      | Ð    | ä        | В    | Ю    |      | •    | Д    |     |
| LLLH          | CG<br>RAM<br>(2)  | A    |      |      |      |      |      |      | ř    |          |      | X    | Ш    |      | Ц    |     |
| LLHL          | CG<br>RAM<br>(3)  | Ä    |      |      |      |      |      |      | ů    |          | Ë    | 6    | 1    |      | Ш    |     |
| LLHH          | CG<br>RAM<br>(4)  | Ħ    | H    |      |      |      |      |      |      |          | H    | 8    | b.I  |      | M    | 3.  |
| LHLL          | CG<br>RAM<br>(5)  | Ä    |      |      |      |      |      |      | Ö    |          | 8    |      | 8    |      | 4    | F   |
| LHLH          | CG<br>RAM<br>(6)  | Ä    |      |      |      |      |      |      | 8    |          | H    |      |      | ×    | Ш    |     |
| LHHL          | CG<br>RAM<br>(7)  | Æ    |      |      |      |      |      |      |      | *        | ø    | **   | ю    | *    | Ш    | A   |
| LHHH          | CG<br>RAM<br>(8)  |      |      |      |      |      |      |      | *    | •        | J    | Ħ    | **   | I    |      | ŀ   |
| HLLL          | CG<br>RAM<br>(5)  |      | ×    |      |      |      |      |      | *    | <b>.</b> |      | L:1  | *    | П    |      | 1   |
| HLLH          | CG<br>RAM<br>(10) | É    |      |      |      |      |      |      |      |          |      |      |      | *    |      |     |
| HLHL          | CG<br>RAM<br>(11) |      | **   |      |      |      |      |      | Ü    |          | Φ    | H.   | **   | 4    |      |     |
| HLHH          | CG<br>RAM<br>(12) |      |      |      |      |      |      |      |      |          |      |      | 77   | H    |      | 1   |
| HHLL          | CG<br>RAM<br>(13) |      |      |      |      |      |      |      |      |          | Ш    | -    | 1    | *1   | H    |     |
| HHLH          | CG<br>RAM<br>(14) |      |      |      |      |      |      |      |      |          | Ъ    | H    |      | H    |      | ×   |
| HHHL          | CG<br>RAM<br>(15) |      |      |      |      |      |      |      | Þ    |          | Ы    |      |      |      |      | 9   |
| нини          | CG<br>RAM<br>(16) |      |      |      |      |      |      |      | 8    |          |      | 1    |      |      | •    |     |

## Western European table 2 (FT[1:0] = 11)

| Upper 4bit<br>Lower 4bit | ш                 | LLLH | LLHL | LLHH | LHLL | LHLH | LHHL | LHHH | HLLL | HLLH | HLHL | HLHH | HHLL | HHLH | HHHL | ннн |
|--------------------------|-------------------|------|------|------|------|------|------|------|------|------|------|------|------|------|------|-----|
| ш                        | CG<br>RAM<br>(1)  |      |      | 8    |      | P    |      |      |      |      |      |      |      | M    |      |     |
| LLLH                     | CG<br>RAM<br>(2)  |      |      | 1    | A    | Ø    |      |      |      | *    | i    |      |      |      | ¥    | U   |
| LLHL                     | CG<br>RAM<br>(3)  | T    |      |      | B    | R    | b    | r    |      | Æ    | á    | •    | **   |      | 8    | k   |
| LLHH                     | CG<br>RAM<br>(4)  | L    | Ħ    | ×    |      |      |      |      |      | 8    | ú    |      | P    | 1    |      | 4   |
| LHLL                     | CG<br>RAM<br>(5)  | ľ    | #    | 4    | D    | T    |      |      |      |      | 4    |      |      |      | K    | ¢.  |
| LHLH                     | CG<br>RAM<br>(6)  | L    |      |      | Ш    |      |      |      |      |      | ш    | 2    | *    | 3    | n    |     |
| LHHL                     | CG<br>RAM<br>(7)  | 1    | 8.   | 6    | F    | W    | Ť    | w    |      | ů    | ¥    | 4    | 4    | 8    | 8    |     |
| LHHH                     | CG<br>RAM<br>(8)  | J    |      | r    |      | W    |      | w    |      |      | R    | ×    |      | M    |      |     |
| HLLL                     | CG<br>RAM<br>(9)  | ľ    | K    |      | H    | ×    | h    | *    |      |      | ×    |      |      |      | ĸ    |     |
| HLLH                     | CG<br>RAM<br>(10) | 1    | ×    | 9    |      | X    | 1    |      |      |      |      |      |      | II   | J.   | ŧ   |
| HLHL                     | CG<br>RAM<br>(11) | *    | #    |      | J    | ×    |      | *    |      |      | H    |      |      | X    | ļ.   | F   |
| HLHH                     | CG<br>RAM<br>(12) | ľ    | -    | •    | K    |      | k    |      |      | Pi   | 38   | *    |      | m    | Ų.   |     |
| HHLL                     | CG<br>RAM<br>(13) |      |      |      |      | •    |      |      |      |      |      | *    |      | 4    | W    |     |
| HHLH                     | CG<br>RAM<br>(14) | ***  |      |      | ×    |      | m    |      |      |      |      | #    |      | #    | Ħ    |     |
| HHHL                     | CG<br>RAM<br>(15) | 2    |      |      | H    | *    | m    |      |      |      | 8    | Į,   | (2)  |      | B    | E   |
| нннн                     | CG<br>RAM<br>(16) |      |      |      |      |      |      | 4    | ä    | ¥    |      |      | Ø    | œ    | •    | G   |

### **How to use CGRAM**

The Character Generator RAM (CGRAM) is used to generate custom 5x8 character patterns. There are 8 available addresses: CGRAM Address 0x00 through 0x08.

| Character Code DDRAM address on Font Table used to write CGRAM character to display | <u>co</u> | iRAN     |   |   | <u>.</u> |   |     | GR | AM | er Pa | <u>ta)</u> |   |   |   | Character Patterns<br>(CGRAM data)   |
|---|-----------|----------|---|---|----------|---|-----|----|----|-------|------------|---|---|---|--------------------------------------|
|   | 5         | 4        | 3 | 2 | 1        | 0 | 7   | 6  | 5  | 4     | 3          | 2 | 1 | 0 |                                      |
|   | 0         | 0        | 0 | 0 | 0        | 0 | -   | _  | -  | 1     | 1          | 1 | 1 | 0 | Character pattern #0                 |
|   | ľ         |          |   | 0 | 0        | 1 | -   | -  | -  | 1     | 0          | 0 | 0 | 1 | character pattern no                 |
|   |           |          |   | 0 | 1        | 0 | -   | -  | -  | 1     | 0          | 0 | 0 | 1 |                                      |
| 0x00  |           |          |   | 0 | 1        | 1 | -   | -  | -  | 1     | 1          | 1 | 1 | 0 |                                      |
| 0,000   |           |          |   | 1 | 0        | 0 | -   | -  | -  | 1     | 0          | 1 | 0 | 0 |                                      |
|   |           |          |   | 1 | 0        | 1 | -   | -  | -  | 1     | 0          | 0 | 1 | 0 |                                      |
|   |           |          |   | 1 | 1        | 0 | -   | -  | -  | 1     | 0          | 0 | 0 | 0 | Company position                     |
|   |           | 0        | 1 | 0 | 0        | 0 | -   | -  | -  | 0     | 0          | 0 | 0 | 1 | Cursor position Character pattern #1 |
|   |           | "        | _ | 0 | 0        | 1 | _   | _  | -  | 0     | 1          | 0 | 1 | 0 | Character pattern #1                 |
|   |           |          |   | 0 | 1        | 0 | -   | -  | -  | 1     | 1          | 1 | 1 | 1 |                                      |
| 001   |           |          |   | 0 | 1        | 1 | -   | -  | -  | 0     | 0          | 1 | 0 | 0 |                                      |
| 0x01  |           |          |   | 1 | 0        | 0 | -   | •  | -  | 1     | 1          | 1 | 1 | 1 |                                      |
|   |           |          |   | 1 | 0        | 1 | -   | •  | -  | 0     | 0          | 1 | 0 | 0 |                                      |
|   |           |          |   | 1 | 1        | 0 | -   | -  | -  | 0     | 0          | 1 | 0 | 0 |                                      |
|   |           |          |   | 1 | 1        | 1 | -   | -  | -  | 0     | 0          | 0 | 0 | 0 | Cursor position                      |
|   |           | •        |   |   |          |   | -   | -  | -  | •     |            | ٠ | ٠ | ٠ |                                      |
| 0x020x06  |           | •        | • | • | •        | • | -   | _  | _  | •     | ٠          | ٠ | ٠ | ٠ |                                      |
|   |           |          |   |   |          |   | _   | _  | _  |       |            | • |   |   |                                      |
|   | 1         | 1        | 1 | 0 | 0        | 0 | -   | -  | -  | 0     | 0          | 0 | 0 | 0 | Character pattern #7                 |
|   |           |          |   | 0 | 0        | 1 | -   | -  | -  | 0     | 1          | 0 | 1 | 0 |                                      |
|   |           |          |   | 0 | 1        | 0 | -   | -  | -  | 0     | 0          | 0 | 0 | 0 |                                      |
| 0x07  |           |          |   | 0 | 1        | 1 | -   | -  | -  | 0     | 0          | 0 | 0 | 0 |                                      |
| 0x07  |           |          |   | 1 | 0        | 0 | -   | -  | -  | 1     | 0          | 0 | 0 | 1 |                                      |
|   |           |          |   | 1 | 0        | 1 | -   | -  | -  | 0     | 1          | 1 | 1 | 0 |                                      |
|   |           |          |   | 1 | 1        | 0 | -   | -  | -  | 0     | 0          | 0 | 0 | 0 | Cursor position                      |
|   |           | <u> </u> |   |   | Т_       | 1 | i - | _  |    | U     | U          | U | U | U | cursor position                      |

Notes:

The cursor line position can be used, it will be displayed as a logic-OR if the cursor is turned ON.

CGRAM is stored in positions 0x00 through 0x07 of the font table. Therefore, to write the first CGRAM character to the display, you would move the cursor to the desired DDRAM location on the display and write character data 0x00.

<sup>&</sup>quot;-" = Not used

## **Initialization Sequence**

### 8-bit mode:

Power ON

Wait for power stabilization: ≥ 1ms

**Function Set:** 

| RS | R/W | DB7 | DB6 | DB5 | DB4 | DB3 | DB2 | DB1 | DB0 |
|----|-----|-----|-----|-----|-----|-----|-----|-----|-----|
| 0  | 0   | 0   | 0   | 1   | 1   | 1   | 0   | Х   | Х   |

**Check BUSY flag** 

Display OFF:

| RS | R/W | DB7 | DB6 | DB5 | DB4 | DB3 | DB2 | DB1 | DB0 |
|----|-----|-----|-----|-----|-----|-----|-----|-----|-----|
| 0  | 0   | 0   | 0   | 0   | 0   | 1   | 0   | X   | Х   |

Check BUSY flag

**Display Clear:** 

| RS | R/W | DB7 | DB6 | DB5 | DB4 | DB3 | DB2 | DB1 | DB0 |
|----|-----|-----|-----|-----|-----|-----|-----|-----|-----|
| 0  | 0   | 0   | 0   | 0   | 0   | 0   | 0   | 0   | 1   |

**Check BUSY flag** 

**Entry Mode Set:** 

| RS | R/W | DB7 | DB6 | DB5 | DB4 | DB3 | DB2 | DB1 | DB0 |
|----|-----|-----|-----|-----|-----|-----|-----|-----|-----|
| 0  | 0   | 0   | 0   | 0   | 0   | 0   | 1   | 1   | 0   |

**Check BUSY flag** 

Home Command:

| ı |    |     |     |     |     |     |     |     |     |     |
|---|----|-----|-----|-----|-----|-----|-----|-----|-----|-----|
| ı | RS | R/W | DB7 | DB6 | DB5 | DB4 | DB3 | DB2 | DB1 | DB0 |
| ĺ | 0  | 0   | 0   | 0   | 0   | 0   | 0   | 0   | 1   | 0   |

Check BUSY flag

Display ON:

| ı |    |     |     |     |     |     |     |     |     |     |
|---|----|-----|-----|-----|-----|-----|-----|-----|-----|-----|
|   | RS | R/W | DB7 | DB6 | DB5 | DB4 | DB3 | DB2 | DB1 | DB0 |
| ١ | 0  | 0   | 0   | 0   | 0   | 0   | 1   | 1   | Х   | Х   |

Initialization End

### 4-bit mode:

Power ON

Wait for power stabilization: ≥ 1ms

Function Set:

| RS | R/W | DB7 | DB6 | DB5 | DB4 |
|----|-----|-----|-----|-----|-----|
| 0  | 0   | 0   | 0   | 1   | 0   |
| 0  | 0   | 0   | 0   | 1   | 0   |
| 0  | 0   | 1   | 0   | X   | X   |

Check BUSY flag

Display OFF:

| RS | R/W | DB7 | DB6 | DB5 | DB4 |
|----|-----|-----|-----|-----|-----|
| 0  | 0   | 0   | 0   | 0   | 0   |
| 0  | 0   | 1   | 0   | Х   | Х   |

Check BUSY flag

Display Clear:

| RS | R/W | DB7 | DB6 | DB5 | DB4 |
|----|-----|-----|-----|-----|-----|
| 0  | 0   | 0   | 0   | 0   | 0   |
| 0  | 0   | 0   | 0   | 0   | 1   |

**Check BUSY flag** 

**Entry Mode Set:** 

| RS | R/W | DB7 | DB6 | DB5 | DB4 |
|----|-----|-----|-----|-----|-----|
| 0  | 0   | 0   | 0   | 0   | 0   |
| 0  | 0   | 0   | 1   | 1   | 0   |

Check BUSY flag

**Home Command:** 

| RS | R/W | DB7 | DB6 | DB5 | DB4 |
|----|-----|-----|-----|-----|-----|
| 0  | 0   | 0   | 0   | 0   | 0   |
| 0  | 0   | 0   | 0   | 1   | 0   |

**Check BUSY flag** 

Display ON:

| RS | R/W | DB7 | DB6 | DB5 | DB4 |
|----|-----|-----|-----|-----|-----|
| 0  | 0   | 0   | 0   | 0   | 0   |
| 0  | 0   | 1   | 1   | Х   | Х   |

Initialization End

## **Quality Information**

| Test Item                | Content of Test                              | Test Condition                | Note |
|--------------------------|--|-------------------------------|------|
| High Temperature storage | Test the endurance of the display at high    | +85°C , 240hrs                | 2    |
|                          | storage temperature.                         |                               |      |
| Low Temperature storage  | Test the endurance of the display at low     | -40°C , 240hrs                | 1,2  |
|                          | storage temperature.                         |                               |      |
| High Temperature         | Test the endurance of the display by         | +80°C 240hrs                  | 2    |
| Operation                | applying electric stress (voltage & current) |                               |      |
|                          | at high temperature.                         |                               |      |
| Low Temperature          | Test the endurance of the display by         | -40°C , 240hrs                | 1,2  |
| Operation                | applying electric stress (voltage & current) |                               |      |
|                          | at low temperature.                          |                               |      |
| High Temperature /       | Test the endurance of the display by         | +60°C, 90% RH, 240hrs         | 1,2  |
| Humidity Storage         | applying electric stress (voltage & current) |                               |      |
|                          | at high temperature with high humidity.      |                               |      |
| Thermal Shock resistance | Test the endurance of the display by         | -40°C,30min -> 25°C,5min ->   |      |
|                          | applying electric stress (voltage & current) | 80°C,30min = 1 cycle          |      |
|                          | during a cycle of low and high               | 30 cycles                     |      |
|                          | temperatures.                                |                               |      |
| Vibration test           | Test the endurance of the display by         | 10-55Hz, 1.5mm amplitude.     | 3    |
|                          | applying vibration to simulate               | 30min in each of 3 directions |      |
|                          | transportation and use.                      | X,Y,Z                         |      |
| Static electricity test  | Test the endurance of the display by         | Air: ±4kV, 10 Times           |      |
|                          | applying electric static discharge.          |                               |      |

Note 1: No condensation to be observed.

Note 2: Conducted after 2 hours of storage at 25°C, 0%RH.

**Note 3:** Test performed on product itself, not inside a container.

#### **Evaluation Criteria:**

- 1: Display is fully functional during operational tests and after all tests, at room temperature.
- 2: No observable defects.
- 3: Luminance >50% of initial value.
- 4: Current consumption within 50% of initial value

## **Precautions for using LCDs/LCMs**

See Precautions at www.newhavendisplay.com/specs/precautions.pdf

## **Warranty Information**

See Terms & Conditions at <a href="http://www.newhavendisplay.com/index.php?main\_page=terms">http://www.newhavendisplay.com/index.php?main\_page=terms</a>