

Features

- · For Sensitive ESD Protection
- · Excellent Clamping Capability
- · Low Leakage
- · For Space Saving Application
- Fast Response, Response Time Less than 1ns
- · Moisture Sensitivity Level 1
- Epoxy Meets UL 94 V-0 Flammability Rating
- Halogen Free Available Upon Request By Adding Suffix "-HF"
- Lead Free Finish/RoHS Compliant ("P" Suffix Designates RoHS Compliant. See Ordering Information)

Maximum Ratings

- Operating Junction Temperature Range: -55°C to +150°C
- Storage Temperature Range: -55°C to +150°C
- Thermal Resistance: 625°C/W Junction to Ambient

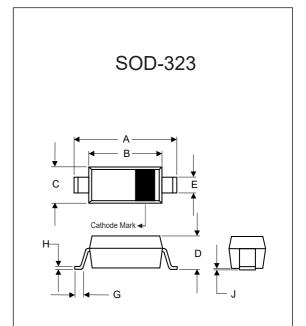
MCC Part Number	Device Marking
ESD5V0D3	ZA
ESD12VD3	ZC

IEC61000-4-2(ESD)	Air Contact	±15KV ±8KV
ESD Voltage	Human Body Model	30KV
Peak Pulse Power (8/20us)	P _{PK}	350W
Power Dissipation	P_{D}	200mW

Internal Structure

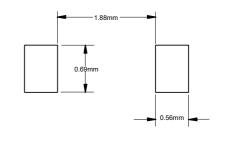


ESD Protection Device



	DIMENSIONS				
DIM	DIM INCHES		MM		NOTE
DIIVI	MIN	MAX	MIN	MAX	NOTE
Α	0.090	0.107	2.30	2.70	
В	0.063	0.071	1.60	1.80	
С	0.045	0.053	1.15	1.35	
D	0.031	0.045	0.80	1.15	
E	0.010	0.016	0.25	0.40	
G	0.004	0.018	0.10	0.45	
Н	0.004	0.010	0.10	0.25	
J		0.006		0.15	

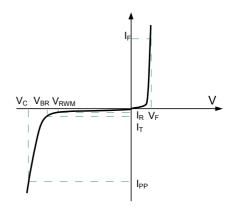
Suggested Solder Pad Layout





ELECTRICAL CHARACTERISTICS (T_A = 25°C unless otherwise noted)

Symbol	Parameter		
V_{RWM}	Peak Reverse Working Voltage		
I _R	Reverse Leakage Current @ V _{RWM}		
V_{BR}	Breakdown Voltage @ I _T		
lτ	Test Current		
I _{PP}	Maximum Reverse Peak Pulse Current		
V _C	Clamping Voltage @ I _{PP}		
P _{PP}	Peak Pulse Power		
CJ	Junction Capacitance		
I _F	Forward Current		
V _F	Forward Voltage @ I _F		



Electrical Characteristics @ 25°C (Unless Otherwise Specified)

ESD5V0D3

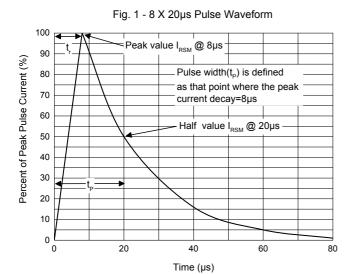
Parameter	Symbol	Conditions	Min.	Тур.	Max.	Units
Reverse Working Voltage	V_{RWM}				5	V
Reverse Breakdown Voltage	V_{BR}	I _T = 1mA	6.2		7.3	V
Reverse Leakage Current	I _R	V _{RWM} =5V			1	μA
Forward Voltage	V _F	I _F = 10mA			0.9	V
Peak Pulse Current	I _{PP}	t _P =8/20µs			15	Α
Clamping Voltage	V _C	I _{PP} =5A, t _P =8/20μs			9.8	V
Clamping Voltage	V _C	I _{PP} =15A, t _P =8/20μs			15.5	V
Junction Capacitance	CJ	$V_R = 0V, f = 1MHz$		350		pF

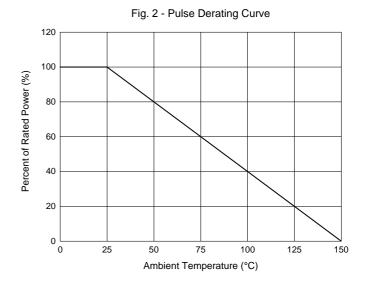
ESD12VD3

Parameter	Symbol	Conditions	Min.	Тур.	Max.	Units
Reverse Working Voltage	V_{RWM}				12	V
Reverse Breakdown Voltage	V_{BR}	$I_T = 1mA$	13.3		15.75	V
Reverse Leakage Current	I _R	V _{RWM} =12V			1	μA
Forward Voltage	V _F	I _F = 10mA			0.9	V
Peak Pulse Current	I _{PP}	t _P =8/20μs			12	Α
Clamping Voltage	V _C	I _{PP} =5A, t _P =8/20μs			22	V
Clamping Voltage	V _C	I _{PP} =12A, t _P =8/20μs			33	V
Junction Capacitance	CJ	$V_R = 0V, f = 1MHz$		150		pF



Curve Characteristics







Ordering Information

Device	Packing
Part Number-TP	Tape&Reel: 3Kpcs/Reel

Note: Adding "-HF" suffix for halogen free, eg. Part Number-TP-HF

IMPORTANT NOTICE

Micro Commercial Components Corp. reserves the right to make changes without further notice to any product herein to make corrections, modifications, enhancements, improvements, or other changes. **Micro Commercial Components Corp**. does not assume any liability arising out of the application or use of any product described herein; neither does it convey any license under its patent rights, nor the rights of others. The user of products in such applications shall assume all risks of such use and will agree to hold **Micro Commercial Components Corp**, and all the companies whose products are represented on our website, harmless against all damages.

LIFE SUPPORT

MCC's products are not authorized for use as critical components in life support devices or systems without the express written approval of Micro Commercial Components Corporation.

CUSTOMER AWARENESS

Counterfeiting of semiconductor parts is a growing problem in the industry. Micro Commercial Components (MCC) is taking strong measures to protect ourselves and our customers from the proliferation of counterfeit parts. MCC strongly encourages customers to purchase MCC parts either directly from MCC or from Authorized MCC Distributors who are listed by country on our web page cited below. Products customers buy either from MCC directly or from Authorized MCC Distributors are genuine parts, have full traceability, meet MCC's quality standards for handling and storage. MCC will not provide any warranty coverage or other assistance for parts bought from Unauthorized Sources. MCC is committed to combat this global problem and encourage our customers to do their part in stopping this practice by buying direct or from authorized distributors.

Rev.3-2-10222019 4/4 MCCSEMI.COM