

Bipolar Transistors Silicon PNP Epitaxial Type (PCT Process)(Bias Resistor built-in Transistor)

# RN2901FE/02FE/03FE/04FE/05FE/06FE

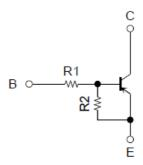
### 1. Applications

- · Switching
- · Inverter Circuits
- Interfacing
- · Driver Circuits

#### 2. Features

- (1) AEC-Q101 qualified (Please see the orderable part number list)
- (2) Small package (Dual type)
- (3) The integrated bias resistor reduces the number of external parts required, making it possible to reduce system size and assembly time.
- (4) Complementary to RN1901FE to RN1906FE

### 3. Equivalent Circuit

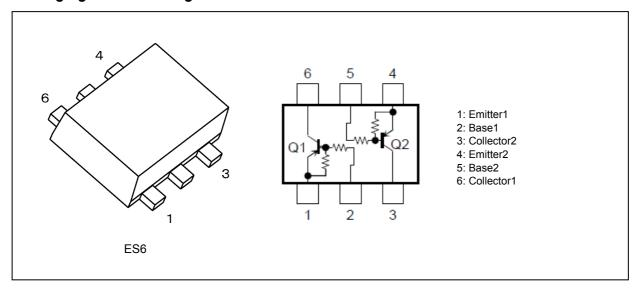


#### 4. Bias Resistor Values

Part No.	R1 (kΩ)	R2 (kΩ)
RN2901FE	4.7	4.7
RN2902FE	10	10
RN2903FE	22	22
RN2904FE	47	47
RN2905FE	2.2	47
RN2906FE	4.7	47



# 5. Packaging and Pin Assignment



### 6. Orderable part number

Orderable part number		AEC-Q101		Note	
RN2901FE	RN2901FE,LF	_		General Use	
	RN2901FE,LXGF	YES	(Note 1)	Unintended Use	(Note 1)
	RN2901FE,LXHF	YES		Automotive Use	
RN2902FE	RN2902FE,LF	_		General Use	
	RN2902FE,LXGF	YES	(Note 1)	Unintended Use	(Note 1)
	RN2902FE,LXHF	YES		Automotive Use	
RN2903FE	RN2903FE,LF	_		General Use	
	RN2903FE,LXGF	YES	(Note 1)	Unintended Use	(Note 1)
	RN2903FE,LXHF	YES		Automotive Use	
RN2904FE	RN2904FE,LF	_		General Use	
	RN2904FE,LXGF	YES	(Note 1)	Unintended Use	(Note 1)
	RN2904FE,LXHF	YES		Automotive Use	
RN2905FE	RN2905FE,LF	_		General Use	
	RN2905FE,LXGF	YES	(Note 1)	Unintended Use	(Note 1)
	RN2905FE,LXHF	YES		Automotive Use	
RN2906FE	RN2906FE,LF	_		General Use	
	RN2906FE,LXGF	YES	(Note 1)	Unintended Use	(Note 1)
	RN2906FE,LXHF	YES		Automotive Use	

Note 1: For more information, please contact our sales or use the inquiry form on our website.



# 7. Absolute Maximum Ratings (Note) (Unless otherwise specified, T<sub>a</sub> = 25 °C) (Q1, Q2 Common)

Characteristics		Symbol	Rating	Unit
Collector-base voltage	RN2901FE~RN2906FE	$V_{CBO}$	-50	V
Collector-emitter voltage		$V_{CEO}$	-50	
Emitter-base voltage	RN2901FE~RN2904FE	$V_{EBO}$	-10	
	RN2905FE,RN2906FE		-5	
Collector current	RN2901FE~RN2906FE	Ic	-100	mA
Collector power dissipation (Note 1)		P <sub>C</sub>	100	mW
Junction temperature		T <sub>j</sub>	150	°C
Storage temperature		T <sub>stg</sub>	-55 to 150	

Note: Using continuously under heavy loads (e.g. the application of high temperature/current/voltage and the significant change in temperature, etc.) may cause this product to decrease in the reliability significantly even if the operating conditions (i.e. operating temperature/current/voltage, etc.) are within the absolute maximum ratings.

Please design the appropriate reliability upon reviewing the Toshiba Semiconductor Reliability Handbook ("Handling Precautions"/"Derating Concept and Methods") and individual reliability data (i.e. reliability test report and estimated failure rate, etc).

Note 1: Total rating



# 8. Electrical Characteristics (Unless otherwise specified, T<sub>a</sub> = 25 °C) (Q1, Q2 Common)

Characteristics		Symbol	Test Condition	Min	Тур.	Max	Unit
Collector cut-off current	RN2901FE~	I <sub>CBO</sub>	<sub>CBO</sub> V <sub>CB</sub> = -50 V, I <sub>E</sub> = 0 mA		_	-100	nA
	RN2906FE	I <sub>CEO</sub>	$V_{CE} = -50 \text{ V}, I_{B} = 0 \text{ mA}$	_	_	-500	
Emitter cut-off current	RN2901FE	I <sub>EBO</sub>	V <sub>EB</sub> = -10 V, I <sub>C</sub> = 0 mA	-0.82	_	-1.52	mA
	RN2902FE			-0.38	_	-0.71	
	RN2903FE			-0.17	_	-0.33	
	RN2904FE			-0.082	_	-0.15	
	RN2905FE		$V_{EB} = -5 \text{ V}, I_{C} = 0 \text{ mA}$	-0.078	_	-0.145	
	RN2906FE			-0.074	_	-0.138	
DC current gain	RN2901FE	h <sub>FE</sub>	$V_{CE} = -5 \text{ V, } I_{C} = -10 \text{ mA}$	30	_	_	_
	RN2902FE			50	_	_	
	RN2903FE			70	_	_	
	RN2904FE			80	_	_	
	RN2905FE			80	_	_	
	RN2906FE			80	_	_	
Collector-emitter saturation voltage	RN2901FE~ RN2906FE	V <sub>CE(sat)</sub>	$I_C = -5 \text{ mA}, I_B = -0.25 \text{ mA}$	_	-0.1	-0.3	V
Input voltage (ON)	RN2901FE	V <sub>I(ON)</sub>	$V_{CE} = -0.2 \text{ V}, I_{C} = -5 \text{ mA}$	-1.1	_	-2.0	
	RN2902FE			-1.2	_	-2.4	
	RN2903FE			-1.3	_	-3.0	
	RN2904FE			-1.5	_	-5.0	
	RN2905FE			-0.6	_	-1.1	
	RN2906FE			-0.7	_	-1.3	
Input voltage (OFF)	RN2901FE~ RN2904FE	V <sub>I(OFF)</sub>	$V_{CE} = -5 \text{ V}, I_{C} = -0.1 \text{ mA}$	-1.0	_	-1.5	
	RN2905FE, RN2906FE			-0.5	_	-0.8	
Transition frequency	RN2901FE~ RN2906FE	f <sub>T</sub>	$V_{CE} = -10 \text{ V}, I_{C} = -5 \text{ mA}$		200		MHz
Collector output capacitance	RN2901FE~ RN2906FE	C <sub>ob</sub>	V <sub>CB</sub> = -10 V, I <sub>E</sub> = 0 mA, f = 1 MHz	_	3	6	pF
Input resistance	RN2901FE	R <sub>1</sub>	-	3.29	4.7	6.11	kΩ
	RN2902FE			7	10	13	
	RN2903FE			15.4	22	28.6	
	RN2904FE			32.9	47	61.1	
	RN2905FE			1.54	2.2	2.86	
	RN2906FE			3.29	4.7	6.11	
Resistor ratio	RN2901FE~ RN2904FE	R1/R2	-	0.9	1.0	1.1	_
	RN2905FE			0.0421	0.0468	0.0515	
	RN2906FE			0.09	0.1	0.11	



### 9. Marking

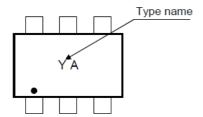


Fig. 9.1 Mraking RN2901FE

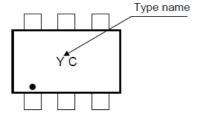


Fig. 9.3 Mraking RN2903FE

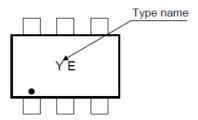


Fig. 9.5 Mraking RN2905FE

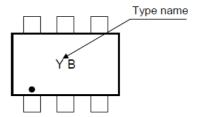


Fig. 9.2 Mraking RN2902FE

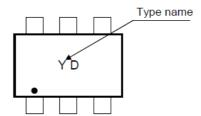


Fig. 9.4 Mraking RN2904FE

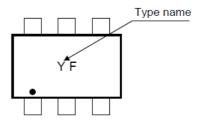


Fig. 9.6 Mraking RN2906FE



### 10. Characteristics Curves (Note)(Q1, Q2 Common)

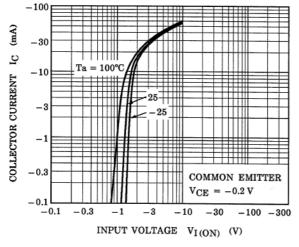


Fig. 10.1 RN2901FE I<sub>C</sub>-V<sub>I(ON)</sub>

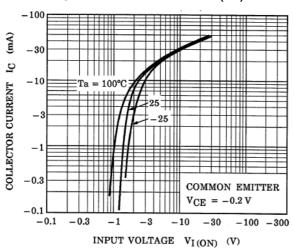


Fig. 10.3 RN2903FE I<sub>C</sub>-V<sub>I(ON)</sub>

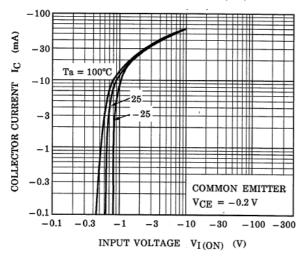


Fig. 10.5 RN2905FE I<sub>C</sub>-V<sub>I(ON)</sub>

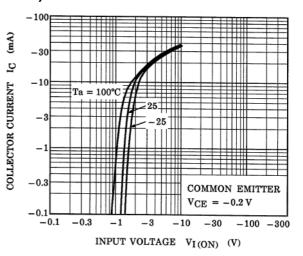


Fig. 10.2 RN2902FE I<sub>C</sub>-V<sub>I(ON)</sub>

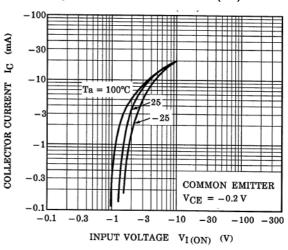


Fig. 10.4 RN2904FE I<sub>C</sub>-V<sub>I(ON)</sub>

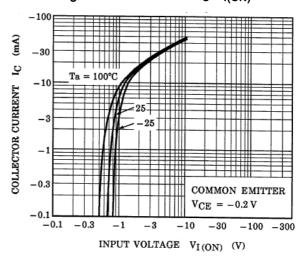


Fig. 10.6 RN2906FE I<sub>C</sub>-V<sub>I(ON)</sub>

2021-08-18



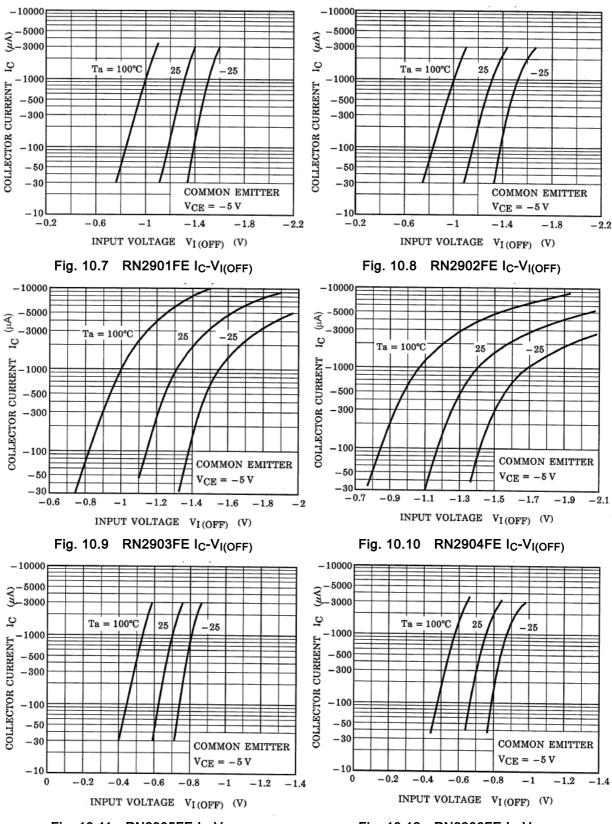
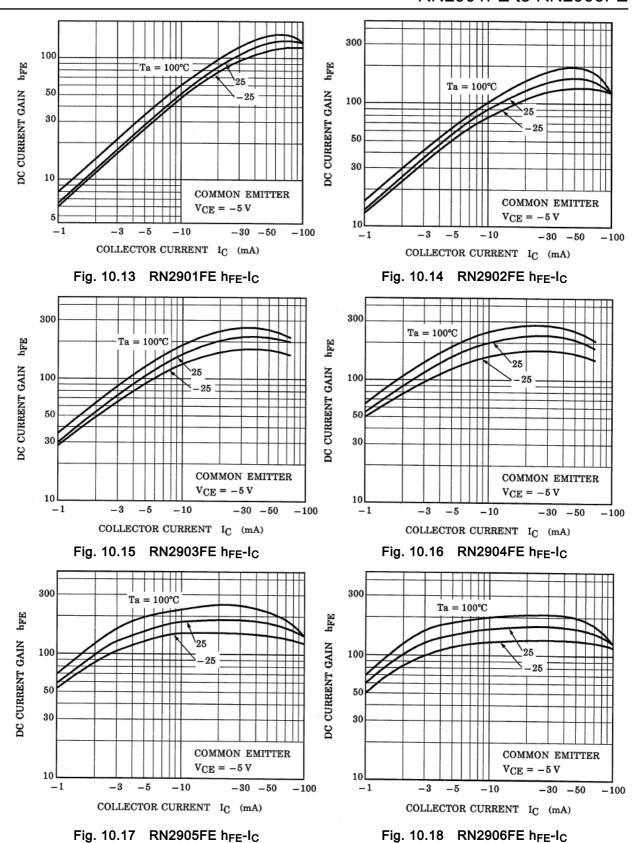


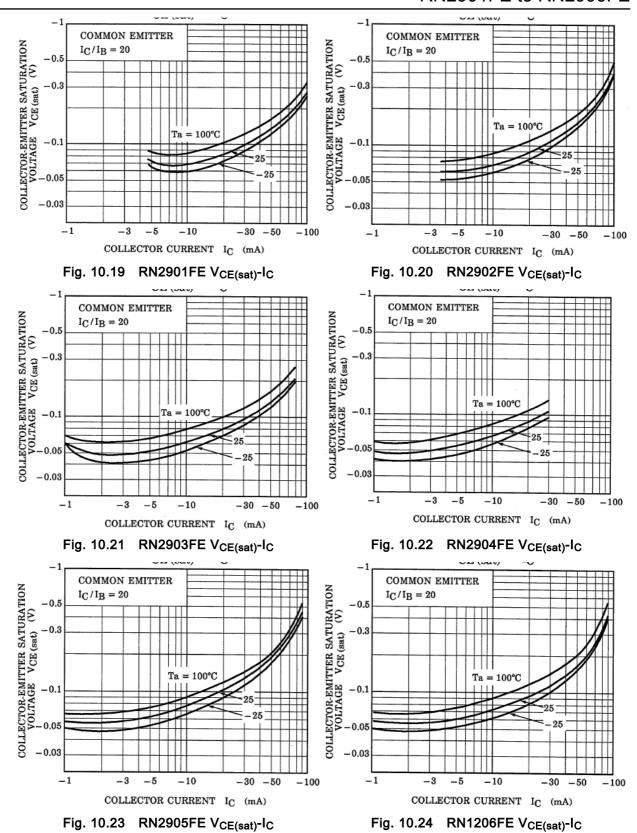
Fig. 10.11 RN2905FE I<sub>C</sub>-V<sub>I(OFF)</sub> Fig. 10.12 RN2906FE I<sub>C</sub>-V<sub>I(OFF)</sub>

Rev.1.0







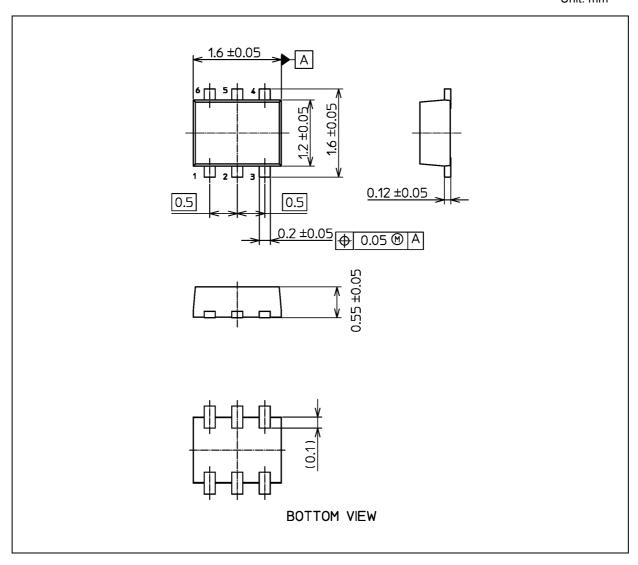


The above characteristics curves are presented for reference only and not guaranteed by production test, unless otherwise noted.



# **Package Dimensions**

Unit: mm



Weight: 3.0 mg (typ.)

	Package Name(s)
TOSHIBA: 1-2X1S	
Nickname: ES6	



### **RESTRICTIONS ON PRODUCT USE**

Toshiba Corporation and its subsidiaries and affiliates are collectively referred to as "TOSHIBA". Hardware, software and systems described in this document are collectively referred to as "Product".

- · TOSHIBA reserves the right to make changes to the information in this document and related Product without notice.
- This document and any information herein may not be reproduced without prior written permission from TOSHIBA. Even with TOSHIBA's written permission, reproduction is permissible only if reproduction is without alteration/omission.
- Though TOSHIBA works continually to improve Product's quality and reliability, Product can malfunction or fail. Customers are responsible for complying with safety standards and for providing adequate designs and safeguards for their hardware, software and systems which minimize risk and avoid situations in which a malfunction or failure of Product could cause loss of human life, bodily injury or damage to property, including data loss or corruption. Before customers use the Product, create designs including the Product, or incorporate the Product into their own applications, customers must also refer to and comply with (a) the latest versions of all relevant TOSHIBA information, including without limitation, this document, the specifications, the data sheets and application notes for Product and the precautions and conditions set forth in the "TOSHIBA Semiconductor Reliability Handbook" and (b) the instructions for the application with which the Product will be used with or for. Customers are solely responsible for all aspects of their own product design or applications, including but not limited to (a) determining the appropriateness of the use of this Product in such design or applications; (b) evaluating and determining the applicability of any information contained in this document, or in charts, diagrams, programs, algorithms, sample application circuits, or any other referenced documents; and (c) validating all operating parameters for such designs and applications.
  TOSHIBA ASSUMES NO LIABILITY FOR CUSTOMERS' PRODUCT DESIGN OR APPLICATIONS.
- PRODUCT IS NEITHER INTENDED NOR WARRANTED FOR USE IN EQUIPMENTS OR SYSTEMS THAT REQUIRE EXTRAORDINARILY HIGH LEVELS OF QUALITY AND/OR RELIABILITY, AND/OR A MALFUNCTION OR FAILURE OF WHICH MAY CAUSE LOSS OF HUMAN LIFE, BODILY INJURY, SERIOUS PROPERTY DAMAGE AND/OR SERIOUS PUBLIC IMPACT ("UNINTENDED USE").
  - Except for specific applications as expressly stated in this document, Unintended Use includes, without limitation, equipment used in nuclear facilities, equipment used in the aerospace industry, lifesaving and/or life supporting medical equipment, equipment used for automobiles, trains, ships and other transportation, traffic signaling equipment, equipment used to control combustions or explosions, safety devices, elevators and escalators, and devices related to power plant.
  - IF YOU USE PRODUCT FOR UNINTENDED USE, TOSHIBA ASSUMES NO LIABILITY FOR PRODUCT.

For details, please contact your TOSHIBA sales representative or contact us via our website.

- · Do not disassemble, analyze, reverse-engineer, alter, modify, translate or copy Product, whether in whole or in part.
- Product shall not be used for or incorporated into any products or systems whose manufacture, use, or sale is prohibited under any
  applicable laws or regulations.
- The information contained herein is presented only as guidance for Product use. No responsibility is assumed by TOSHIBA for any infringement of patents or any other intellectual property rights of third parties that may result from the use of Product. No license to any intellectual property right is granted by this document, whether express or implied, by estoppel or otherwise.
- ABSENT A WRITTEN SIGNED AGREEMENT, EXCEPT AS PROVIDED IN THE RELEVANT TERMS AND CONDITIONS OF SALE
  FOR PRODUCT, AND TO THE MAXIMUM EXTENT ALLOWABLE BY LAW, TOSHIBA (1) ASSUMES NO LIABILITY WHATSOEVER,
  INCLUDING WITHOUT LIMITATION, INDIRECT, CONSEQUENTIAL, SPECIAL, OR INCIDENTAL DAMAGES OR LOSS,
  INCLUDING WITHOUT LIMITATION, LOSS OF PROFITS, LOSS OF OPPORTUNITIES, BUSINESS INTERRUPTION AND LOSS
  OF DATA, AND (2) DISCLAIMS ANY AND ALL EXPRESS OR IMPLIED WARRANTIES AND CONDITIONS RELATED TO SALE,
  USE OF PRODUCT, OR INFORMATION, INCLUDING WARRANTIES OR CONDITIONS OF MERCHANTABILITY, FITNESS FOR
  A PARTICULAR PURPOSE, ACCURACY OF INFORMATION, OR NONINFRINGEMENT.
- Do not use or otherwise make available Product or related software or technology for any military purposes, including without limitation, for the design, development, use, stockpiling or manufacturing of nuclear, chemical, or biological weapons or missile technology products (mass destruction weapons). Product and related software and technology may be controlled under the applicable export laws and regulations including, without limitation, the Japanese Foreign Exchange and Foreign Trade Law and the U.S. Export Administration Regulations. Export and re-export of Product or related software or technology are strictly prohibited except in compliance with all applicable export laws and regulations.
- Please contact your TOSHIBA sales representative for details as to environmental matters such as the RoHS compatibility of Product.
   Please use Product in compliance with all applicable laws and regulations that regulate the inclusion or use of controlled substances, including without limitation, the EU RoHS Directive. TOSHIBA ASSUMES NO LIABILITY FOR DAMAGES OR LOSSES OCCURRING AS A RESULT OF NONCOMPLIANCE WITH APPLICABLE LAWS AND REGULATIONS.

# **TOSHIBA ELECTRONIC DEVICES & STORAGE CORPORATION**

https://toshiba.semicon-storage.com/

2021-08-18