

S2ABF THRU S2MBF

PINNING

PIN

Surface Mount General Purpose Silicon Rectifiers

Reverse Voltage - 50 to 1000 V Forward Current - 2 A

FEATURES

- •For surface mounted applications
- •Low profile package
- •Glass Passivated Chip Junction
- Easy to pick and place
- •Lead free in comply with EU RoHS 2011/65/EU directives

MECHANICAL DATA

•Case: SMBF

•Terminals: Solderable per MIL-STD-750, Method 2026

•Approx. Weight: 57mg / 0.002oz

Maximum Ratings and Electrical characteristics

Ratings at 25° C ambient temperature unless otherwise specified. Single phase half-wave 60 Hz, resistive or inductive load, for capacitive load current derate by 20 %.

2 Anode	1	Cathode	
	2	Anode	

DESCRIPTION

Marking Code: S2AB-S2MB Simplified outline SMBF and symbol

Parameter	Symbols	\$2ABF	\$2BBF	S2DBF	S2GBF	\$2JBF	\$2KBF	\$2MBF	Units
Maximum Repetitive Peak Reverse Voltage	V _{RRM}	50	100	200	400	600	800	1000	٧
Maximum RMS voltage	V _{RMS}	35	70	140	280	420	560	700	V
Maximum DC Blocking Voltage	Voc	50	100	200	400	600	800	1000	٧
Maximum Average Forward Rectified Current at Ta = 65 °C	I _{F(AV)}				2				Α
Peak Forward Surge Current 8.3 ms Single Half Sine Wave Superimposed on Rated Load (JEDEC Method)	I _{FSM}				60				А
Maximum Instantaneous Forward Voltage at 2 A	V _F				1.1				٧
Maximum DC Reverse Current Ta = 25 °C at Rated DC Blocking Voltage Ta = 125 °C	I _R				5 100				μА
Typical Junction Capacitance 1>	Cj				30				рF
Typical Thermal Resistance 2)	R _{sJA}				55				°C/W
Operating and Storage Temperature Range	T _j , T _{stg}			-	55 ~ +15	0			°C

 $^{1\,)\,}$. Measured at 1 MHz and applied reverse voltage of 4 V D.C

SHIKE MAKE CONSCIOUS PRODUCT

Conscious Products Begin With Conscious People



^{2) ,} P.C.B. mounted with 0.5 X 0.5" (12.7 X 12.7 mm) copper pad areas.



S2ABF THRU S2MBF

Fig.1 Forward Current Derating Curve

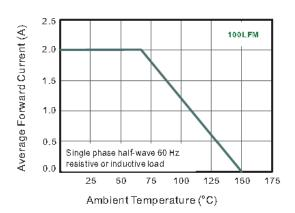
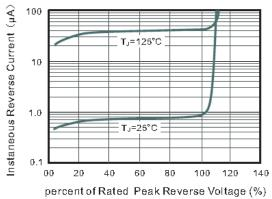
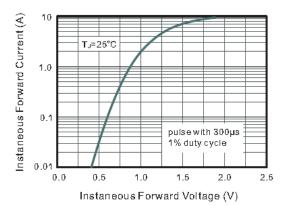
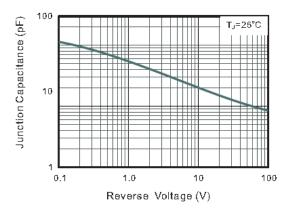
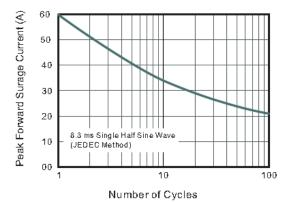


Fig.2 Typical Reverse Characteristics









SHIKE MAKE CONSCIOUS PRODUCT
CONSCIOUS PRODUCTS BEGIN WITH CONSCIOUS PEOPLE



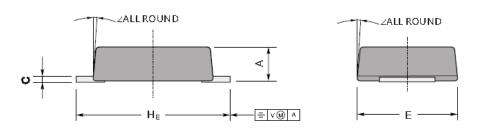


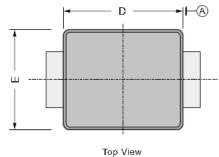
S2ABF THRU S2MBF

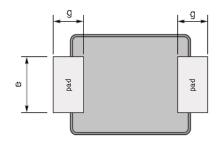
PACKAGE OUTLINE

Plastic surface mounted package; 2 leads

SMBF



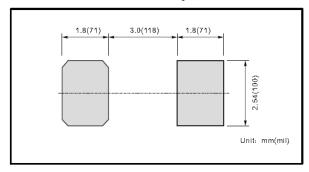




ew Bottom View

UNIT		Α	С	D	E	H _E	е	g	Z
mm	max	1.3	0.26	4.4	3.7	5.5	2.2	1.0	
"""	min	1.1	0.18	4.2	3.5	5.1	1.9	1.0	9°
mil	max	51	10	173	146	216	86	40	9
	min	43	7	165	138	200	75	40	

The recommended mounting pad size



Marking

Type number	Marking code
S2ABF	S2AB
S2BBF	S2BB
S2DBF	S2DB
S2GBF	S2GB
S2JBF	S2JB
S2KBF	S2KB
S2MBF	S2MB

SHIKE MAKE CONSCIOUS PRODUCT

Conscious Products Begin With Conscious People

