
DATASHEET

ITR20403



Features

- Fast response time
- High sensitivity
- Thin and small package
- Pb free
- This product itself will remain within RoHS compliant version

Description

The **ITR20403** consists of an infrared emitting diode and a silicon phototransistor encased in a black thermo-plastic housing. The advantage of the device is the small package. Phototransistor receives radiation from the IR LED only, and avoids the noise from ambient light.

Applications

- Camera
- Copier
- Scanner
- Non-contact Switching

Expired Period: Forever

EVERLIGHN

Device Selection Guide

Device No.	Chip Material
IR1918C	GaAlAs
PT1918B	Silicon

Absolute Maximum Ratings (Ta=25)

	Parameter	Symbol	Ratings	Unit
Input	Power Dissipation at(or below) 25 Free Air Temperature	Pd	75	mW
	Reverse Voltage	V _R	5	V
	Forward Current	$I_{\rm F}$	50	mA
	Peak Forward Current (*1) Pulse width 100µs, Duty cycle=1%	I _{FP}	1	А
	Collector Power Dissipation	P _C	75	mW
Orteret	Collector Current	I _C	20	mA
Output	Collector-Emitter Voltage	B V _{CEO}	30	V
	Emitter-Collector Voltage	B V _{ECO}	5	V
Operating Temperature		Topr	opr -25~+85	
Storage Temperature		Tstg	-40~+85	
Lead Soldering Temperature (*2)		Tsol	260	

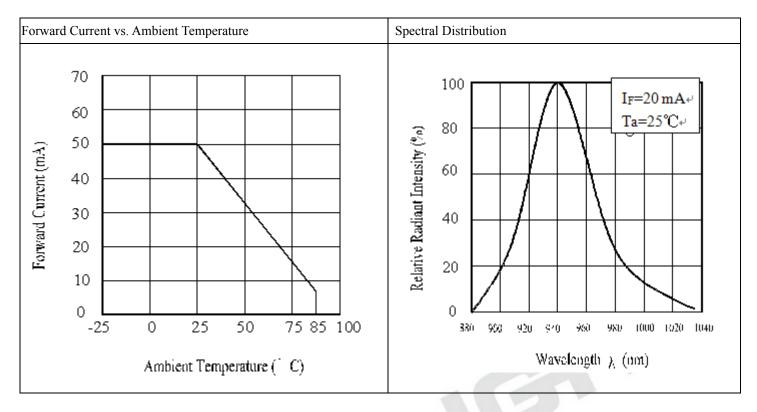
Notes: (*1) tw=100 µsec., T=10 msec. (*2) t=5 Sec

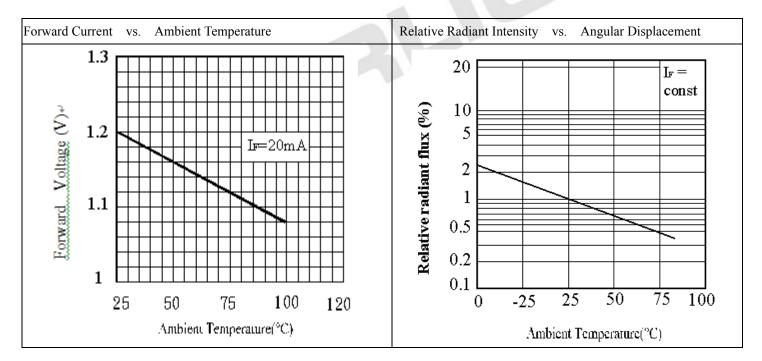
Copyright © 2010, Everlight All Rights Reserved. Release Date : Mar.28.2014. Issue No: DRX-0000138 Rev5 WWW.everlight.com

Electro-Optical Characteristics (Ta=25)

Parameter		Symbol	Min.	Тур.	Max.	Unit	Conditions	
	Forward Voltage	$V_{ m F}$		1.2	1.6	V	I _F =20mA	
Input	Reverse Current	I _R			10	μΑ	V _R =5V	
	Peak Wavelength	$\lambda_{ m P}$		940		nm	I _F =20mA	
	Dark Current	I _{CEO}		1	100	nA	V _{CE} =10V	
Output	C-E Saturation Voltage	V _{CE} (sat)			0.4	V	I _C =2mA ,Ee=1mW/cm ²	
	Collector Current	I _{C(ON)}	0.2		5	mA	V _{CE} =5V, I _F =20mA	
Transfer	Leakage Current	Iceod			1	μΑ	V _{CE} =5V I _F =20mA	
Characteristics	Rise time	t _r		15	-	µsec	$V_{CE}=2V$ $I_{C}=1mA$ $R_{L}=1K\Omega$	
	Fall time	t _f	-	15		µsec		

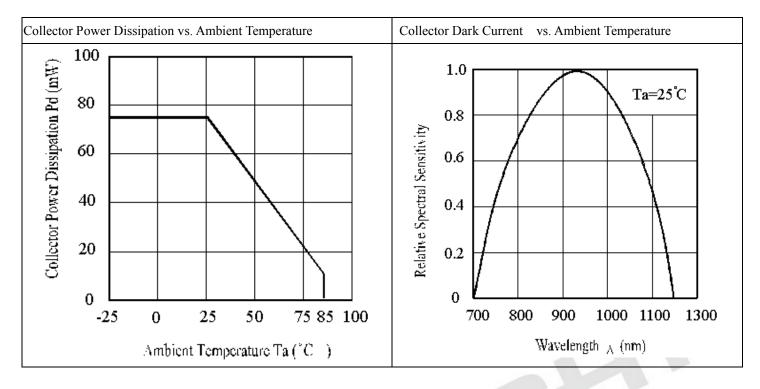
Typical Electrical/Optical/Characteristics Curves for IR

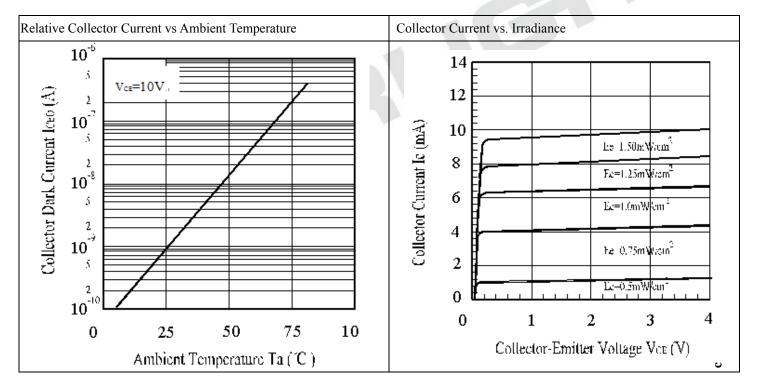




Copyright © 2010, Everlight All Rights Reserved. Release Date : Mar.28.2014. Issue No: DRX-0000138 Rev5 WWW.everlight.com

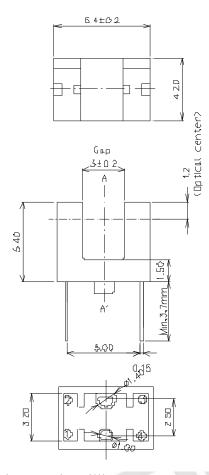
Typical Electro/Optical/Characteristics Curves for PT

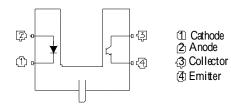




Copyright © 2010, Everlight All Rights Reserved. Release Date : Mar.28.2014. Issue No: DRX-0000138 Rev5 WWW.everlight.com

Package Dimension







Notes: 1.All dimensions are in millimeters 2.Tolerances unless dimensions ±0.2mm

Reliability Test Item And Condition

The reliability of products shall be satisfied with items listed below. Confidence level : 90%

LTPD: 10%


NO.	Item	Test Conditions	Test Hours/ Cycle	Sample Size	Failure Judgement Criteria	Ac/Re
1	Solder Heat	TEMP: 260 ± 5	10 sec	22 PCs		0/1
2	Temperature Cycle	H : +100 15 min 5 min	300 cycle	22 PCs	I _{c(on)} L×0.8 L :Lower specification limit	0/1
		L : -40				
3	Thermal Shock	H : +100 5 min 10 sec L : -10 5 min	300 cycle	22 PCs		0/1
4	High Temperature	TEMP.: +100	1000 hrs	22 PCs		0/1
	Storage					
5	Low Temperature Storage	TEMP. : -40	1000 hrs	22 PCs		0/1
6	DC Operating Life	V _{CE} =5V IF=20mA	1000 hrs	22 PCs		0/1
7	High Temperature / High Humidity	85 / 85% R.H.	1000 hrs	22 PCs		0/1



Packing Quantity Specification

200 pcs/1bag, 6 bags/1box, 10 boxes/1carton

Label Form Specification



- CPN: Customer's Product Number
- P/N: Product Number
- QTY: Packing Quantity
- CAT: Luminous Intensity Rank
- HUE: Dom. Wavelength Rank
- REF: Forward Voltage Rank
- · LOT No: Lot Number
- X: Month
- Reference: Identify Label Number

Notes

- 1. Above specification may be changed without notice. EVERLIGHT will reserve authority on material change for above specification.
- 2. When using this product, please observe the absolute maximum ratings and the instructions for using outlined in these specification sheets. EVERLIGHT assumes no responsibility for any damage resulting from use of the product which does not comply with the absolute maximum ratings and the instructions included in these specification sheets.
- 3. These specification sheets include materials protected under copyright of EVERLIGHT corporation. Please don't reproduce or cause anyone to reproduce them without EVERLIGHT's consent.