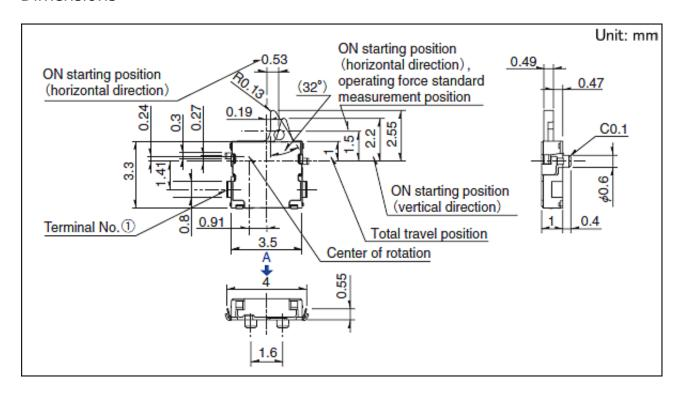


Compact Two-way Operation Type SPVS Series

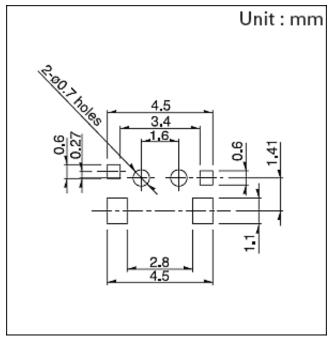
Poles		1
Positions		1
Terminal type Operating force		For PC board (Reflow)
		0.35N max.
Lever length		Standard
Operating direction		Right
Circuit		N/O
Location lug		With
Frame leg		With
Operating tempera	ature range	-40℃ to +85℃
Rating (max.)/(mi	n.) (Resistive load)	1mA 5V DC/50µA 3V DC
Electrical performance	Contact resistance (Initial/After operating life)	2Ω max./5Ω max.
	Insulation resistance	100MΩ min. 100V DC
	Voltage proof	100V AC for 1 minute
Mechanical	Terminal strength	0.5N for 1 minute
performance	Actuator strength	5N
Durability	Operating life without load	50,000 cycles 5 Ω max.
	Operating life with load Rating (max.) (Resistive load)	50,000 cycles 5 Ω max.
Environmental	Cold	-40°C 96h

	performance		
Г	paaa.	Dry heat	85℃ 96h
		Damp heat	40℃, 90 to 95%RH 96h
Minimum or (pcs.)	1inimum order unit	Japan	5,000
	(555.)	Export	20,000

Dimensions

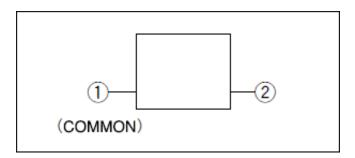


Land Dimensions

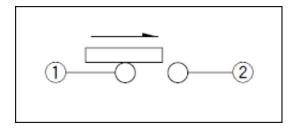


Viewed from direction A in the dimensions.

Terminal Layout

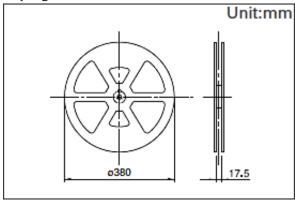


Circuit Diagram



Packing Specifications





Number of package (pcs.)	s 1 reel	5,000
(1)	1 case / Japan	10,000
	1 case / export packing	20,000
Tape width (mm)		16
Export package measurements (mm)		417×409×139

Soldering Conditions

Example of Reflow Soldering Condition

1. Heating method

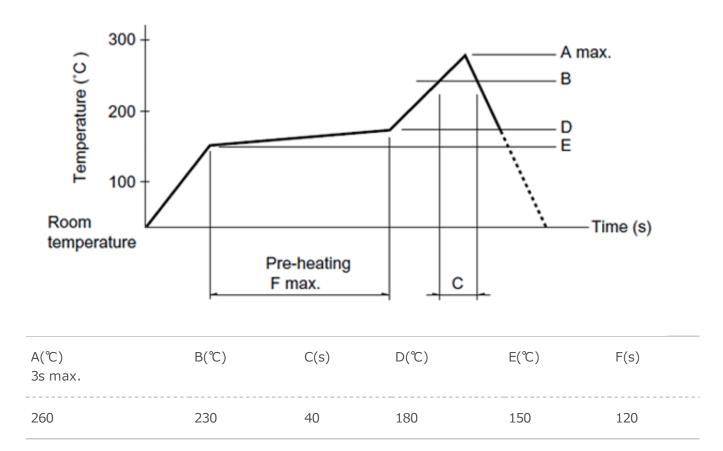
Double heating method with infrared heater.

2. Temperature measurement

Thermocouple 0.1 to 0.2VCA (K) or CC (T) at soldering portion (copper foil surface) . A heat resisting

tape should be used for fixed measurement.

3. Temperature profile



- (1) The condition mentioned above is the temperature on the mounting surface of a PC board. There are cases where the PC board's temperature greatly differs from that of the switch, surface depending on the PC board's material, size, thickness, etc. The above-stated conditions shall also apply to switch surface temperatures.
- (2) Soldering conditions differ depending on reflow soldering machines. Prior verification of soldering condition is highly recommended.

Reference for Hand Soldering

Soldering temperature	350±5℃
Soldering time	3s max.

Notes are common to this series/models.

- 1. This site catalog shows only outline specifications. When using the products, please obtain formal specifications for supply.
- 2. Please place purchase orders per minimum order unit (integer).
- This products can be used in vehicles.
 Although these products are designed to perform over a wide operating temperature range, please ensure that you receive and read the formal delivery specifications before use.