

Product data sheet

1. General description

P-channel enhancement mode MOSFET in an LFPAK56 (Power SO8) Surface-Mounted Device (SMD) plastic package using Trench MOSFET technology.

This product has been designed and qualified to AEC-Q101 standard for use in high-performance automotive applications such as reverse battery protection.

2. Features and benefits

- High thermal power dissipation capability
- Suitable for thermally demanding environments due to 175 °C rating
- Trench MOSFET technology
- AEC-Q101 qualified

3. Applications

- Reverse battery protection
- Power management
- High-side loadswitch
- Motor drive

4. Quick reference data

Table 1. Quick r	reference data						
Symbol	Parameter	Conditions		Min	Тур	Max	Unit
V _{DS}	drain-source voltage	T _j = 25 °C		-	-	-60	V
V _{GS}	gate-source voltage		[1]	-20	-	20	V
I _D	drain current	V _{GS} = -10 V; T _{mb} = 25 °C		-	-	-40	А
P _{tot}	total power dissipation	T _{mb} = 25 °C		-	-	106	W
Static characte	eristics						
R _{DSon}	drain-source on-state resistance	V _{GS} = -10 V; I _D = -6.6 A; T _j = 25 °C		-	25	32	mΩ

[1] V_{GS} = -20 V/+5 V according AEC-Q101 at T_j = 175 °C; V_{GS} = -20 V/+20 V according AEC-Q101 at T_j = 150 °C

nexperia

5. Pinning information

Table 2. Pinning information

Pin	Symbol	Description	Simplified outline	Graphic symbol
1	S	source	mb	D
2	S	source		
3	S	source		G-UP
4	G	gate		S
mb	D	mounting base; connected to drain	1 2 3 4 LFPAK56; Power- SO8 (SOT669)	017aaa094

6. Ordering information

Table 3. Ordering information Type number Package Name Description Version BUK6Y32-60P LFPAK56; Power-SO8 plastic, single-ended surface-mounted package; 4 terminals SOT669

7. Marking

Table 4. Marking codes

Type number	Marking code
BUK6Y32-60P	6Y3260P

8. Limiting values

Table 5. Limiting values

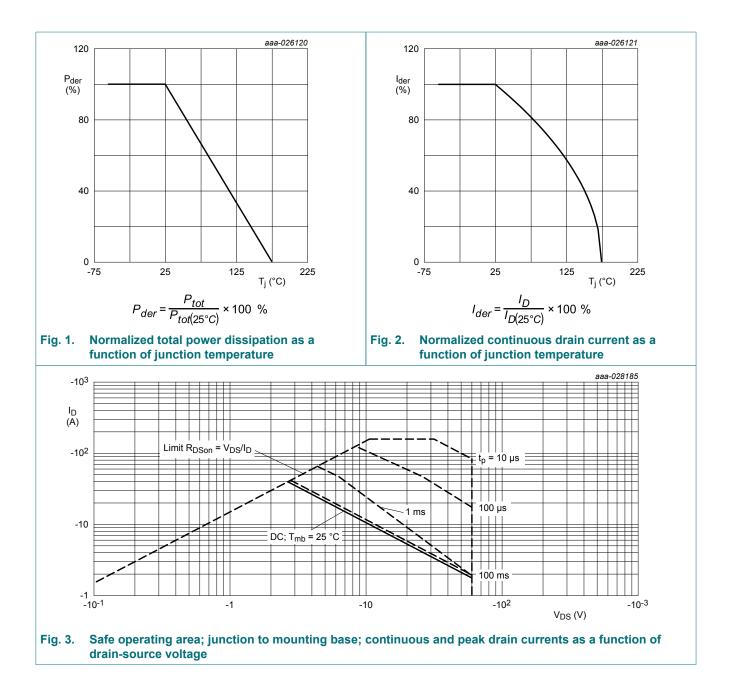
In accordance with the Absolute Maximum Rating System (IEC 60134).

Symbol	Parameter	Conditions		Min	Max	Unit
V _{DS}	drain-source voltage	T _j = 25 °C		-	-60	V
V _{GS}	gate-source voltage		[1]	-20	20	V
I _D	drain current	V _{GS} = -10 V; T _{mb} = 25 °C		-	-40	А
		V _{GS} = -10 V; T _{mb} = 100 °C		-	-28	А
I _{DM}	peak drain current	single pulse; $t_p \le 10 \ \mu s$; $T_{mb} = 25 \ ^{\circ}C$		-	-158	А
P _{tot}	total power dissipation	T _{mb} = 25 °C		-	106	W
Tj	junction temperature			-55	175	°C
T _{amb}	ambient temperature			-55	175	°C
T _{stg}	storage temperature			-65	175	°C
Source-drain	diode			·		
Is	source current	T _{mb} = 25 °C		-	-40	А
I _{SM}	peak source current	single pulse; $t_p \le 10 \ \mu s$; $T_{mb} = 25 \ ^{\circ}C$		-	-158	А
ESD maximur	n rating			·		
V _{ESD}	electrostatic discharge voltage	НВМ	[2]	-	1000	V
Avalanche rug	ggedness					
E _{DS(AL)S}	non-repetitive drain- source avalanche energy	$V_{sup} \le -60 \text{ V}; V_{GS} = -10 \text{ V}; T_{j(init)} = 25 \text{ °C};$ $I_D = -8.2 \text{ A}; \text{ DUT in avalanche}$ (unclamped)		-	6.6	mJ

[1] V_{GS} = -20 V/+5 V according AEC-Q101 at T_j = 175 °C; V_{GS} = -20 V/+20 V according AEC-Q101 at T_j = 150 °C [2] Measured between all pins.

Nexperia

BUK6Y32-60P



9. Thermal characteristics

Symbol	Parameter	Conditions		Min	Тур	Max	Unit
R _{th(j-mb)}	thermal resistance from junction to mounting base			-	1.1	1.4	K/W
10					a	aa-028144	
Z _{th(j-mb)}							
1 1 =0.70	cycle = 0.9						
-0.30	0.10						
10 ⁻¹ = 0.05							
- 0.01	0.02						
10 ⁻² 10 ⁻⁵	10 ⁻⁴	10 ⁻³	10 ⁻²	10 ⁻¹	t _p (s)	1	

Table 6 Thormal characteristics

BUK6Y32-60P

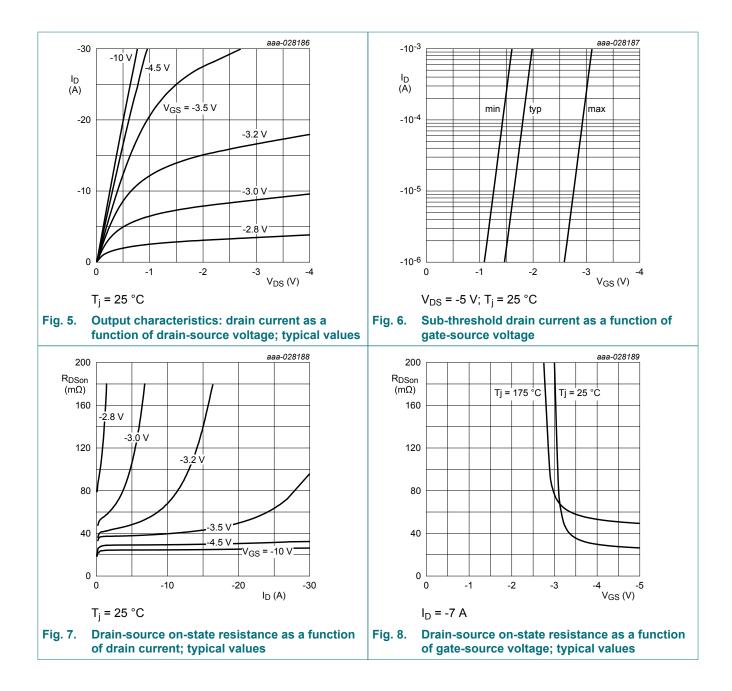
10. Characteristics

Table 7. Characteristics

 $T_i = 25 \text{ °C}$ unless otherwise specified

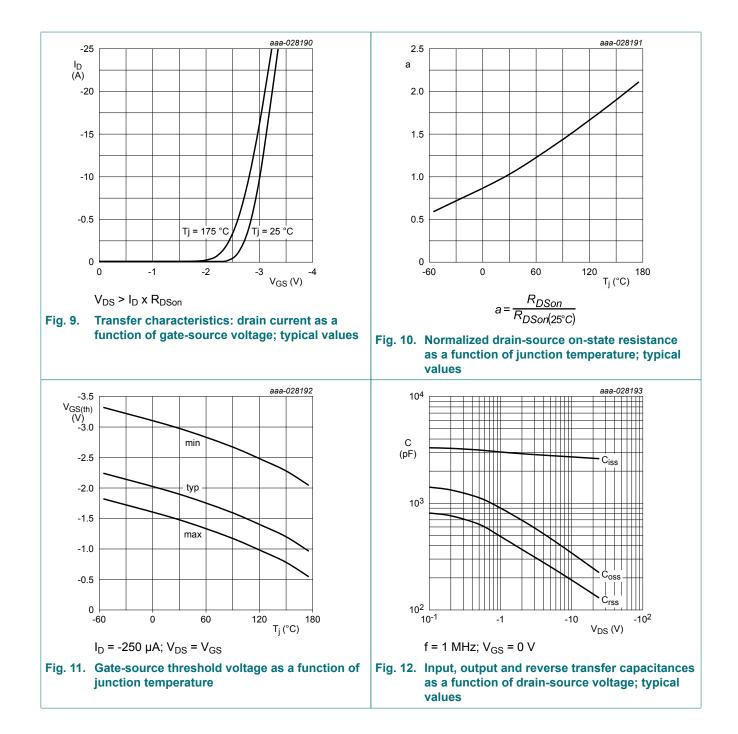
Symbol	Parameter	Conditions	Min	Тур	Max	Unit
Static chara	acteristics					_
V _{(BR)DSS}	drain-source breakdown voltage	I _D = -250 μA; V _{GS} = 0 V	-60	-	-	V
V _{GSth}	gate-source threshold voltage	I _D = -250 μA; V _{DS} =V _{GS} ; T _j = 25 °C	-1.5	-2	-3	V
I _{DSS}	drain leakage current	V_{DS} = -60 V; V_{GS} = 0 V; T_j = 25 °C	-	-	-1	μA
		V _{DS} = -60 V; V _{GS} = 0 V; T _j = 175 °C	-	-	-50	μA
I _{GSS}	gate leakage current	V _{GS} = 20 V; V _{DS} = 0 V; T _j = 25 °C	-	-	100	nA
		V _{GS} = -20 V; V _{DS} = 0 V; T _j = 25 °C	-	-	-100	nA
R _{DSon}	drain-source on-state	V _{GS} = -10 V; I _D = -6.6 A; T _j = 25 °C	-	25	32	mΩ
	resistance	V _{GS} = -10 V; I _D = -6.6 A; T _j = 175 °C	-	53	67	mΩ
		V _{GS} = -4.5 V; I _D = -6.4 A	-	29	34	mΩ
9 _{fs}	forward transconductance	V _{DS} = -10 V; I _D = -2 A; T _j = 25 °C	-	47	-	S
R _G	gate resistance	f = 1 MHz	-	6.1	-	Ω
Dynamic ch	naracteristics	· · ·				
Q _{G(tot)}	total gate charge	V_{DS} = -30 V; I _D = -6.6 A; V _{GS} = -10 V	-	46	52.9	nC
Q _{GS}	gate-source charge] [-	7.3	-	nC
Q _{GD}	gate-drain charge	1 [-	9.4	-	nC
C _{iss}	input capacitance	V _{DS} = -30 V; f = 1 MHz; V _{GS} = 0 V	-	2590	-	pF
C _{oss}	output capacitance		-	202	-	pF
C _{rss}	reverse transfer capacitance		-	118	-	pF
t _{d(on)}	turn-on delay time	V_{DS} = -30 V; I _D = -6.6 A; V _{GS} = -10 V;	-	9	-	ns
t _r	rise time	$R_{G(ext)} = 6 \Omega$	-	16	-	ns
t _{d(off)}	turn-off delay time	1 [-	81	-	ns
t _f	fall time	1 1	-	31	-	ns
Source-drai	in diode	· · · ·				
V _{SD}	source-drain voltage	I_{S} = -39.5 A; V_{GS} = 0 V; T_{j} = 25 °C	-	-0.7	-1.2	V
t _{rr}	reverse recovery time	I _S = -6.6 A; dI _S /dt = 100 A/μs;	-	28	-	ns
Q _r	recovered charge	V _{GS} = 0 V; V _{DS} = -30 V; T _j = 25 °C	-	29	-	nC

BUK6Y32-60P



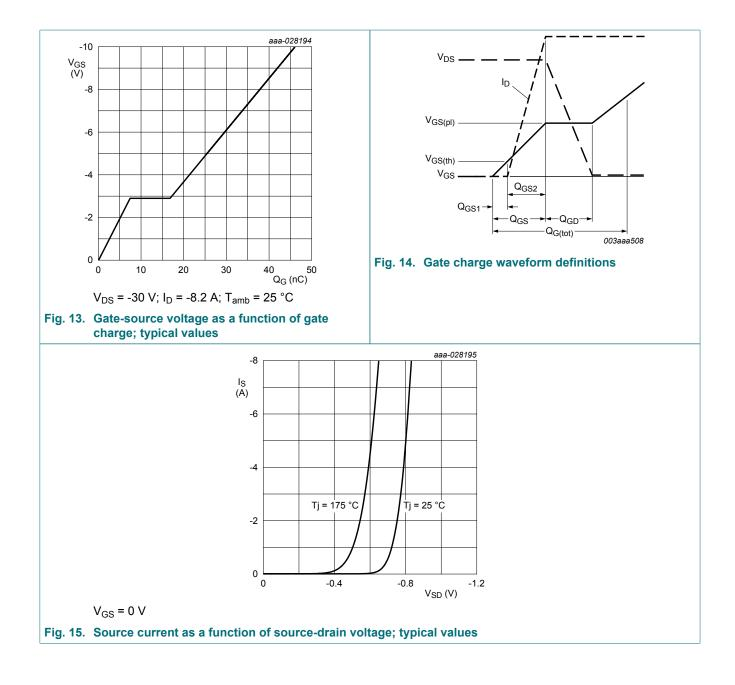
Nexperia

BUK6Y32-60P

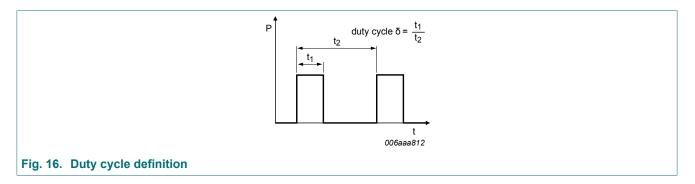


Nexperia

BUK6Y32-60P



11. Test information

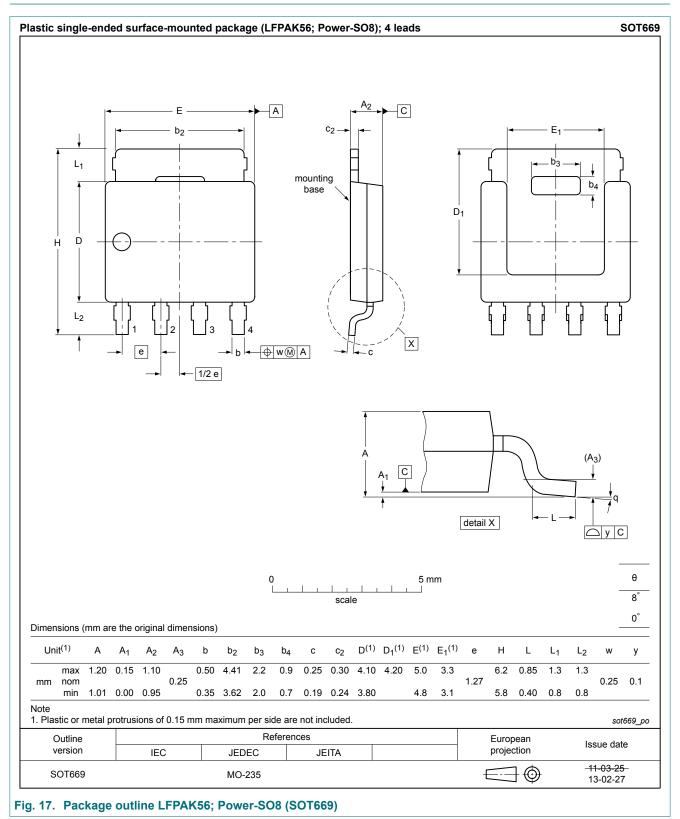


Quality information

This product has been qualified in accordance with the Automotive Electronics Council (AEC) standard Q101 - Stress test qualification for discrete semiconductors, and is suitable for use in automotive applications.

BUK6Y32-60P

12. Package outline



13. Revision history

Data sheet ID	Release date	Data sheet status	Change notice	Supersedes
BUK6Y32-60P v.3	20180705	Product data sheet	-	BUK6Y32-60P v.2
Modifications:	Characteristics:	Fig. 5 updated.		
BUK6Y32-60P v.2	20180607	Product data sheet	-	BUK6Y32-60P v.1
BUK6Y32-60P v.1	20180309	Product data sheet	-	-

BUK6Y32-60P

60 V, P-channel Trench MOSFET

14. Legal information

Data sheet status

Document status [1][2]	Product status [3]	Definition
Objective [short] data sheet	Development	This document contains data from the objective specification for product development.
Preliminary [short] data sheet	Qualification	This document contains data from the preliminary specification.
Product [short] data sheet	Production	This document contains the product specification.

[1] Please consult the most recently issued document before initiating or completing a design.

- [2] The term 'short data sheet' is explained in section "Definitions".
- [3] The product status of device(s) described in this document may have changed since this document was published and may differ in case of multiple devices. The latest product status information is available on the internet at <u>https://www.nexperia.com</u>.

Definitions

Draft — The document is a draft version only. The content is still under internal review and subject to formal approval, which may result in modifications or additions. Nexperia does not give any representations or warranties as to the accuracy or completeness of information included herein and shall have no liability for the consequences of use of such information.

Short data sheet — A short data sheet is an extract from a full data sheet with the same product type number(s) and title. A short data sheet is intended for quick reference only and should not be relied upon to contain detailed and full information. For detailed and full information see the relevant full data sheet, which is available on request via the local Nexperia sales office. In case of any inconsistency or conflict with the short data sheet, the full data sheet shall prevail.

Product specification — The information and data provided in a Product data sheet shall define the specification of the product as agreed between Nexperia and its customer, unless Nexperia and customer have explicitly agreed otherwise in writing. In no event however, shall an agreement be valid in which the Nexperia product is deemed to offer functions and qualities beyond those described in the Product data sheet.

Disclaimers

Limited warranty and liability — Information in this document is believed to be accurate and reliable. However, Nexperia does not give any representations or warranties, expressed or implied, as to the accuracy or completeness of such information and shall have no liability for the consequences of use of such information. Nexperia takes no responsibility for the content in this document if provided by an information source outside of Nexperia.

In no event shall Nexperia be liable for any indirect, incidental, punitive, special or consequential damages (including - without limitation - lost profits, lost savings, business interruption, costs related to the removal or replacement of any products or rework charges) whether or not such damages are based on tort (including negligence), warranty, breach of contract or any other legal theory.

Notwithstanding any damages that customer might incur for any reason whatsoever, Nexperia's aggregate and cumulative liability towards customer for the products described herein shall be limited in accordance with the Terms and conditions of commercial sale of Nexperia.

Right to make changes — Nexperia reserves the right to make changes to information published in this document, including without limitation specifications and product descriptions, at any time and without notice. This document supersedes and replaces all information supplied prior to the publication hereof.

Suitability for use in automotive applications — This Nexperia product has been qualified for use in automotive applications. Unless otherwise agreed in writing, the product is not designed, authorized or warranted to be suitable for use in life support, life-critical or safety-critical systems or equipment, nor in applications where failure or malfunction of an Nexperia product can reasonably be expected to result in personal injury, death or severe property or environmental damage. Nexperia and its suppliers accept no liability for inclusion and/or use of Nexperia products in such equipment or applications and therefore such inclusion and/or use is at the customer's own risk.

Quick reference data — The Quick reference data is an extract of the product data given in the Limiting values and Characteristics sections of this document, and as such is not complete, exhaustive or legally binding.

Applications — Applications that are described herein for any of these products are for illustrative purposes only. Nexperia makes no representation or warranty that such applications will be suitable for the specified use without further testing or modification.

Customers are responsible for the design and operation of their applications and products using Nexperia products, and Nexperia accepts no liability for any assistance with applications or customer product design. It is customer's sole responsibility to determine whether the Nexperia product is suitable and fit for the customer's applications and products planned, as well as for the planned application and use of customer's third party customer(s). Customers should provide appropriate design and operating safeguards to minimize the risks associated with their applications and products.

Nexperia does not accept any liability related to any default, damage, costs or problem which is based on any weakness or default in the customer's applications or products, or the application or use by customer's third party customer(s). Customer is responsible for doing all necessary testing for the customer's applications and products using Nexperia products in order to avoid a default of the applications and the products or of the application or use by customer's third party customer(s). Nexperia does not accept any liability in this respect.

Limiting values — Stress above one or more limiting values (as defined in the Absolute Maximum Ratings System of IEC 60134) will cause permanent damage to the device. Limiting values are stress ratings only and (proper) operation of the device at these or any other conditions above those given in the Recommended operating conditions section (if present) or the Characteristics sections of this document is not warranted. Constant or repeated exposure to limiting values will permanently and irreversibly affect the quality and reliability of the device.

Terms and conditions of commercial sale — Nexperia products are sold subject to the general terms and conditions of commercial sale, as published at <u>http://www.nexperia.com/profile/terms</u>, unless otherwise agreed in a valid written individual agreement. In case an individual agreement is concluded only the terms and conditions of the respective agreement shall apply. Nexperia hereby expressly objects to applying the customer's general terms and conditions with regard to the purchase of Nexperia products by customer.

No offer to sell or license — Nothing in this document may be interpreted or construed as an offer to sell products that is open for acceptance or the grant, conveyance or implication of any license under any copyrights, patents or other industrial or intellectual property rights.

Export control — This document as well as the item(s) described herein may be subject to export control regulations. Export might require a prior authorization from competent authorities.

Translations — A non-English (translated) version of a document is for reference only. The English version shall prevail in case of any discrepancy between the translated and English versions.

Trademarks

Notice: All referenced brands, product names, service names and trademarks are the property of their respective owners.

BUK6Y32-60P

60 V, P-channel Trench MOSFET

Contents

1.	General description	1
2.	Features and benefits	. 1
3.	Applications	. 1
4.	Quick reference data	1
5.	Pinning information	2
6.	Ordering information	2
7.	Marking	2
8.	Limiting values	. 3
9.	Thermal characteristics	. 5
10	Characteristics	6
11.	Test information	10
12	Package outline	11
13	Revision history	12
14	. Legal information	13

© Nexperia B.V. 2018. All rights reserved

For more information, please visit: http://www.nexperia.com For sales office addresses, please send an email to: salesaddresses@nexperia.com Date of release: 5 July 2018

BUK6Y32-60P

Mouser Electronics

Authorized Distributor

Click to View Pricing, Inventory, Delivery & Lifecycle Information:

Nexperia: BUK6Y32-60PX