

MMBZ16VTAL

High surge current unidirectional double ESD protection diodes

6 November 2017

Product data sheet

1. General description

Unidirectional double ElectroStatic Discharge (ESD) protection diodes in a common anode configuration, encapsulated in a SOT23 (TO-236AB) small Surface-Mounted Device (SMD) plastic package. The device is designed for ESD and transient overvoltage protection of up to two signal lines.

2. Features and benefits

- · Unidirectional protection of two lines
- Reverse standoff voltage: V_{RWM} = 13 V
- Average measured surge robustness: $I_{PPM} = 14 \text{ A} (8/20 \mu \text{s}) / I_{PPM} = 2.54 \text{ A} (10/1000 \mu \text{s})$
- Typical reverse leakage current: I_{RM} = 0.1 nA
- Tight breakdown voltage tolerance: ΔV_{BR} +/- 2%
- AEC-Q101 qualified

3. Applications

- Automotive in-vehicle networks protection
- Industrial application
- · Power management

4. Quick reference data

Table 1. Quick reference data

Symbol	Parameter	Conditions		Min	Тур	Max	Unit
V_{RWM}	reverse standoff voltage	T _j = 25 °C		-	-	13	V
I _{PPM}	rated peak pulse current	$t_p = 10/1000 \ \mu s$	[1] [2]	-	-	1.9	Α
V _{CL}	clamping voltage	I_{PP} = 1.7 A; t_p = 10/1000 μ s; T_j = 25 °C	[1] [2]	-	19.5	23	V

- [1] According to IEC 61643-321.
- [2] Measured from pin 1 or 2 to pin 3.



High surge current unidirectional double ESD protection diodes

5. Pinning information

Table 2. Pinning information

Pin	Symbol	Description	Simplified outline	Graphic symbol
1	K1	cathode	3	3
2	K2	cathode		
3	A	common anode	TO-236AB (SOT23)	1 2 006aaa154

6. Ordering information

Table 3. Ordering information

Type number	Package				
	Name	Description	Version		
MMBZ16VTAL	TO-236AB	plastic, surface-mounted package; 3 terminals; 1.9 mm pitch; 2.9 mm x 1.3 mm x 1 mm body	SOT23		

7. Marking

Table 4. Marking codes

Type number	Marking code[1]
MMBZ16VTAL	%НН

[1] % = placeholder for manufacturing site code

High surge current unidirectional double ESD protection diodes

8. Limiting values

Table 5. Limiting values

In accordance with the Aboluste Maximum Rating System (IEC 60134)

Symbol	Parameter	Conditions		Min	Max	Unit
P _{PPM} ra	rated peak pulse power	t _p = 8/20 μs	[1] [2]	-	300	W
		t _p = 10/1000 μs	[3] [2]	-	45	W
I _{PPM}	rated peak pulse current	t _p = 8/20 μs	[1] [2]	-	11	Α
		t _p = 10/1000 μs	[3] [2]	-	1.9	Α
T _j	junction temperature			-	150	°C
T _{amb}	ambient temperature			-55	150	°C
T _{stg}	storage temperature			-65	150	°C
ESD maximu	um ratings					
V _{ESD}	electrostatic discharge	IEC 61000-4-2; contact discharge	[4] [2]	-	30	kV
	voltage	IEC 61000-4-2; air discharge	[4] [2]	-	30	kV

- [1] According to IEC 61000-4-5.
- [2] Measured from pin 1 or 2 to pin 3.
- [3] According to IEC 61643-321.
- [4] Device stressed with ten non-repetitive ESD pulses.

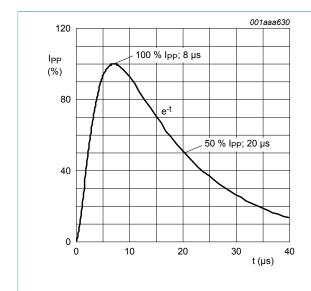


Fig. 1. 8/20 µs pulse waveform according to IEC 61000-4-5

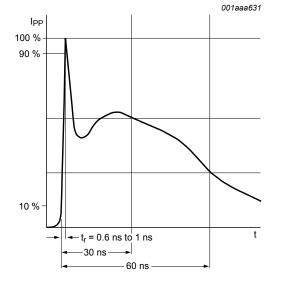
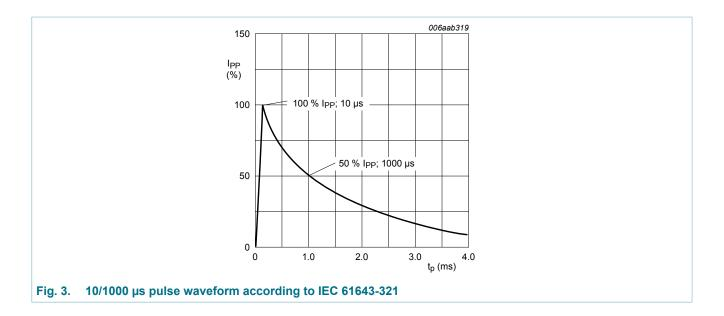


Fig. 2. ESD pulse waveform according to IEC 61000-4-2

High surge current unidirectional double ESD protection diodes



9. Characteristics

Table 6. Characteristics

able of official control of the cont							
Symbol	Parameter	Conditions Min Typ					Unit
V_{RWM}	reverse standoff voltage	T _j = 25 °C		-	-	13	V
V_{BR}	breakdown voltage	I _R = 1 mA; T _j = 25 °C	[1]	15.68	16	16.32	V
I _{RM}	reverse leakage current	V _{RWM} = 13 V; T _j = 25 °C	[1]	-	0.1	5	nA
C _d	diode capacitance	f = 1 MHz; V _R = 0 V; T _j = 25 °C	[1]	-	76	95	pF
V_{CL}	clamping voltage	I_{PP} = 11 A; t_p = 8/20 µs; T_j = 25 °C	[2] [1]	-	23	28	V
		$I_{PP} = 1.7 \text{ A}; t_p = 10/1000 \mu\text{s}; T_i = 25 ^{\circ}\text{C}$	[3] [1]	-	19.5	23	V

- [1] Measured from pin 1 or 2 to pin 3.[2] According to IEC 61000-4-5.
- [3] According to IEC 61643-321.

High surge current unidirectional double ESD protection diodes

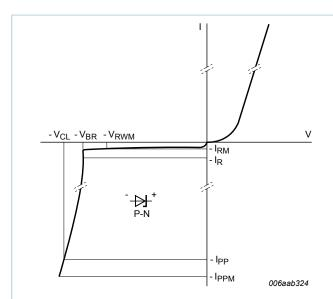


Fig. 4. V-I characteristics for a unidirectional TVS protection diode

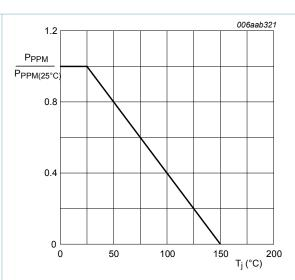


Fig. 5. Relative variation of rated peak pulse power as a function of junction temperature; typical values

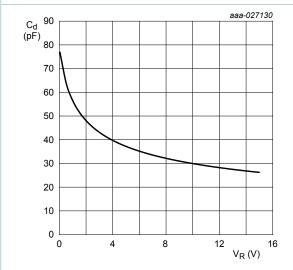


Fig. 6. Diode capacitance as a function of reverse voltage; typical values

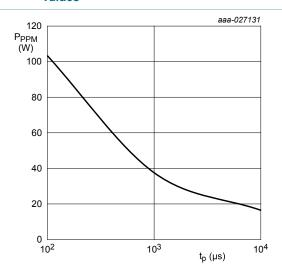


Fig. 7. Rated peak pulse power as a function of a pulse duration; typical values

High surge current unidirectional double ESD protection diodes

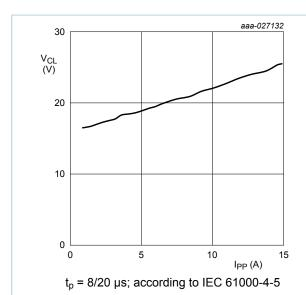


Fig. 8. Positive clamping voltage (8/20 μs pulse); typical values

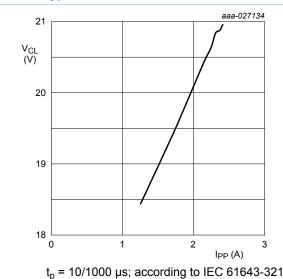


Fig. 10. Positive clamping voltage (10/1000 μs pulse); typical values

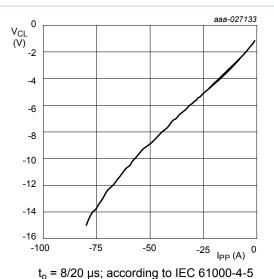


Fig. 9. Negative clamping voltage (8/20 μs pulse); typical values

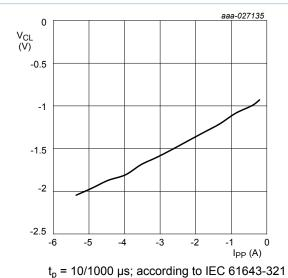
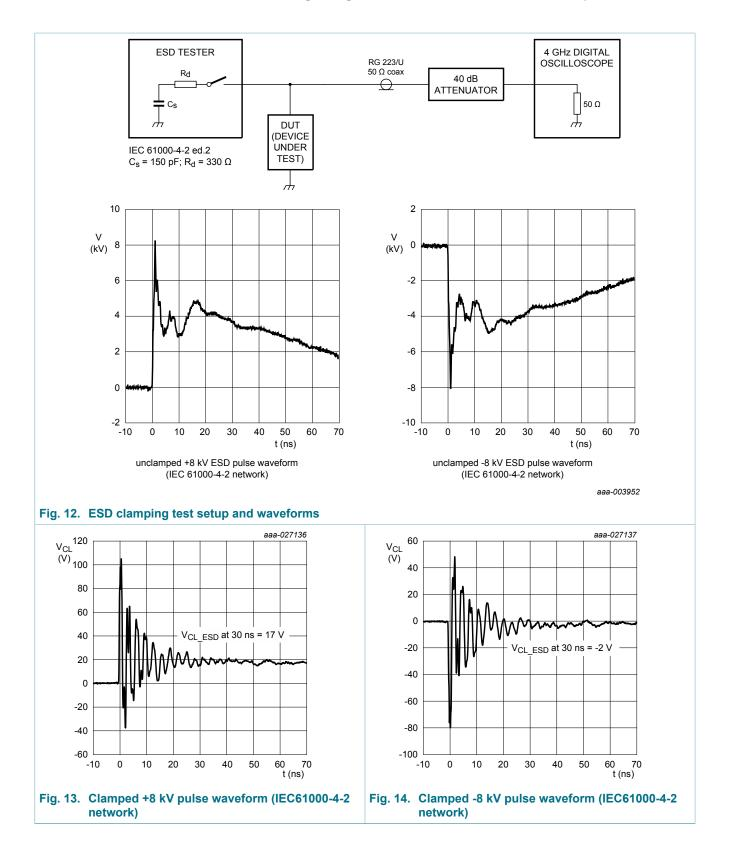


Fig. 11. Negative clamping voltage (10/1000 μs pulse); typical values

High surge current unidirectional double ESD protection diodes



High surge current unidirectional double ESD protection diodes

10. Application information

The device is designed for the protection of one bidirectional or up to two unidirectional data or signal lines from the damage caused by ESD and surge pulses.

The devices may be used on lines where the signal polarities are either positive or negative with respect to ground for the unidirectional configuration or both positive and negative for the bidirectional configuration.

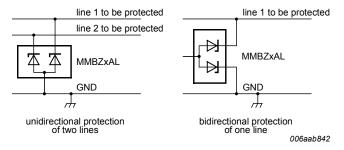
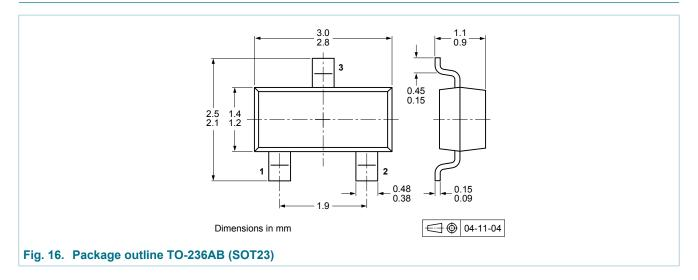


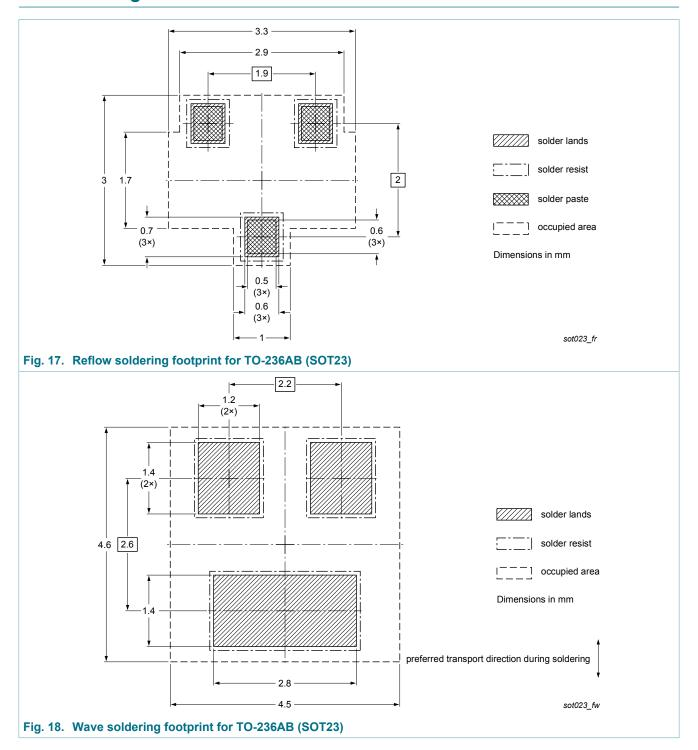
Fig. 15. Application diagram

11. Package outline



High surge current unidirectional double ESD protection diodes

12. Soldering



9 / 12

High surge current unidirectional double ESD protection diodes

13. Revision history

Table 7. Revision history

Data sheet ID	Release date	Data sheet status	Change notice	Supersedes
MMBZ16VTAL v.1	20171106	Product data sheet	-	-

High surge current unidirectional double ESD protection diodes

14. Legal information

Data sheet status

Document status [1][2]	Product status [3]	Definition
Objective [short] data sheet	Development	This document contains data from the objective specification for product development.
Preliminary [short] data sheet	Qualification	This document contains data from the preliminary specification.
Product [short] data sheet	Production	This document contains the product specification.

- Please consult the most recently issued document before initiating or completing a design.
- [2] The term 'short data sheet' is explained in section "Definitions".
- The product status of device(s) described in this document may have changed since this document was published and may differ in case of multiple devices. The latest product status information is available on the Internet at URL http://www.nexperia.com.

Definitions

Preview — The document is a preview version only. The document is still subject to formal approval, which may result in modifications or additions. Nexperia does not give any representations or warranties as to the accuracy or completeness of information included herein and shall have no liability for the consequences of use of such information.

Draft — The document is a draft version only. The content is still under internal review and subject to formal approval, which may result in modifications or additions. Nexperia does not give any representations or warranties as to the accuracy or completeness of information included herein and shall have no liability for the consequences of use of such information.

Short data sheet — A short data sheet is an extract from a full data sheet with the same product type number(s) and title. A short data sheet is intended for quick reference only and should not be relied upon to contain detailed and full information. For detailed and full information see the relevant full data sheet, which is available on request via the local Nexperia sales office. In case of any inconsistency or conflict with the short data sheet, the full data sheet shall prevail.

Product specification — The information and data provided in a Product data sheet shall define the specification of the product as agreed between Nexperia and its customer, unless Nexperia and customer have explicitly agreed otherwise in writing. In no event however, shall an agreement be valid in which the Nexperia product is deemed to offer functions and qualities beyond those described in the Product data sheet.

Disclaimers

Limited warranty and liability — Information in this document is believed to be accurate and reliable. However, Nexperia does not give any representations or warranties, expressed or implied, as to the accuracy or completeness of such information and shall have no liability for the consequences of use of such information. Nexperia takes no responsibility for the content in this document if provided by an information source outside of Nexperia.

In no event shall Nexperia be liable for any indirect, incidental, punitive, special or consequential damages (including - without limitation - lost profits, lost savings, business interruption, costs related to the removal or replacement of any products or rework charges) whether or not such damages are based on tort (including negligence), warranty, breach of contract or any other legal theory.

Notwithstanding any damages that customer might incur for any reason whatsoever, Nexperia' aggregate and cumulative liability towards customer

for the products described herein shall be limited in accordance with the *Terms and conditions of commercial sale* of Nexperia.

Right to make changes — Nexperia reserves the right to make changes to information published in this document, including without limitation specifications and product descriptions, at any time and without notice. This document supersedes and replaces all information supplied prior to the publication hereof

Suitability for use in automotive applications — This Nexperia product has been qualified for use in automotive applications. Unless otherwise agreed in writing, the product is not designed, authorized or warranted to be suitable for use in life support, life-critical or safety-critical systems or equipment, nor in applications where failure or malfunction of an Nexperia product can reasonably be expected to result in personal injury, death or severe property or environmental damage. Nexperia and its suppliers accept no liability for inclusion and/or use of Nexperia products in such equipment or applications and therefore such inclusion and/or use is at the customer's own risk

Quick reference data — The Quick reference data is an extract of the product data given in the Limiting values and Characteristics sections of this document, and as such is not complete, exhaustive or legally binding.

Applications — Applications that are described herein for any of these products are for illustrative purposes only. Nexperia makes no representation or warranty that such applications will be suitable for the specified use without further testing or modification.

Customers are responsible for the design and operation of their applications and products using Nexperia products, and Nexperia accepts no liability for any assistance with applications or customer product design. It is customer's sole responsibility to determine whether the Nexperia product is suitable and fit for the customer's applications and products planned, as well as for the planned application and use of customer's third party customer(s). Customers should provide appropriate design and operating safeguards to minimize the risks associated with their applications and products.

Nexperia does not accept any liability related to any default, damage, costs or problem which is based on any weakness or default in the customer's applications or products, or the application or use by customer's third party customer(s). Customer is responsible for doing all necessary testing for the customer's applications and products using Nexperia products in order to avoid a default of the applications and the products or of the application or use by customer's third party customer(s). Nexperia does not accept any liability in this respect.

Limiting values — Stress above one or more limiting values (as defined in the Absolute Maximum Ratings System of IEC 60134) will cause permanent damage to the device. Limiting values are stress ratings only and (proper) operation of the device at these or any other conditions above those given in the Recommended operating conditions section (if present) or the Characteristics sections of this document is not warranted. Constant or repeated exposure to limiting values will permanently and irreversibly affect the quality and reliability of the device.

Terms and conditions of commercial sale — Nexperia products are sold subject to the general terms and conditions of commercial sale, as published at http://www.nexperia.com/profile/terms, unless otherwise agreed in a valid written individual agreement. In case an individual agreement is concluded only the terms and conditions of the respective agreement shall apply. Nexperia hereby expressly objects to applying the customer's general terms and conditions with regard to the purchase of Nexperia products by customer.

No offer to sell or license — Nothing in this document may be interpreted or construed as an offer to sell products that is open for acceptance or the grant, conveyance or implication of any license under any copyrights, patents or other industrial or intellectual property rights.

Export control — This document as well as the item(s) described herein may be subject to export control regulations. Export might require a prior authorization from competent authorities.

Translations — A non-English (translated) version of a document is for reference only. The English version shall prevail in case of any discrepancy between the translated and English versions.

Trademarks

Notice: All referenced brands, product names, service names and trademarks are the property of their respective owners.

MMBZ16VTAL

All information provided in this document is subject to legal disclaimers

© Nexperia B.V. 2017. All rights reserved

High surge current unidirectional double ESD protection diodes

15. Contents

1 1 1
1
2
2
2
3
4
8
8
9
10
11

For more information, please visit: http://www.nexperia.com
For sales office addresses, please send an email to: salesaddresses@nexperia.com
Date of release: 6 November 2017

[©] Nexperia B.V. 2017. All rights reserved

Mouser Electronics

Authorized Distributor

Click to View Pricing, Inventory, Delivery & Lifecycle Information:

Nexperia:

MMBZ16VTALR MMBZ16VTALVL