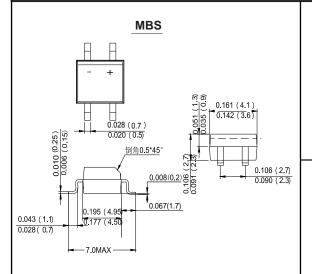


MB1S THRU MB10S

SINGLE PHASE GLASS PASSIVATED BRIDGE RECTIFIERS



FEATURES

- Ideal for printed circuit board
- Reliable low cost construction utilizing molded plastic technique
- High temperature soldering guaranteed: 260°C/10 seconds at 5 lbs., (2.3kg) tension
- Small size, simple installation
- High surge current capability

MECHANICAL DATA

Case: Molded plastic body

Terminals: Plated leads solderable per MIL-STD-750.

Method 2026

Polarity: Polarity symbols marked on case

Mounting Position: Any

Weight: 0.008 ounce, 0.22 grams

MAXIMUM RATINGS AND ELECTRICAL CHARACTERISTICS

Ratings at 25℃ ambient temperature unless otherwise specified.

Dimensions in inches and (millimeters)

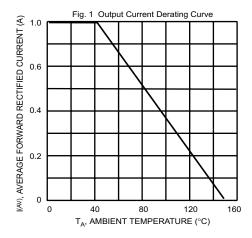
Single phase half-wave 60Hz, resistive or inductive load, for capacitive load derate current by 20%.

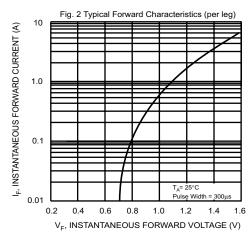
MDD Catalog Number	SYMBOLS	MDD MB1S	MDD MB2S	MDD MB4S	MDD MB6S	MDD MB8S	MDD MB10S	UNITS
Maximum repetitive peak reverse voltage	Vrrm	100	200	400	600	800	1000	VOLTS
Maximum RMS voltage	VRMS	70	140	280	420	560	700	VOLTS
Maximum DC blocking voltage	VDC	100	200	400	600	800	1000	VOLTS
Maximum average forward rectified current								
at Tc=30℃ On glass-epoxy P.C.B.	I _F (AV) 1.0							Amps
On aluminum substrate							· ·	
Peak forward surge current,								
8.3ms single half sine-wave superimposed on	IFSM 35							Amps
rated load (JEDEC Method)								
Maximum instantaneous forward voltage drop	VF	4.4						
per leg at 0.4A	VF	VF 1.1						Volts
Maximum DC reverse current Ta=25°C		5.0						uA
at rated DC blocking voltage Ta=125℃	Ir 500						uA	
Typical junction capactiance per leg(Note3)	CJ	13						pF
Typical thermal resistance per leg	RθJA	70						°C/W
Operating temperature range	ΤJ	-55 to +150						°C
storage temperature range	Тѕтс	-55 to +150						$^{\circ}$

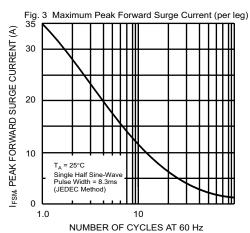
NOTES:1.On glass epoxy P.C.B. mounted on 0.05x0.05"(1.3x1.3mm) pads
2.On aluminum substrate P.C.B. with on area of 0.8"x0.8"(20x20mm) mounted on 0.05X0.05"(1.3X1.3mm) solder pad
3.Measured at 1.0MHz and applied reverse voltage of 4.0 volts.

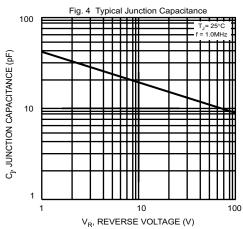


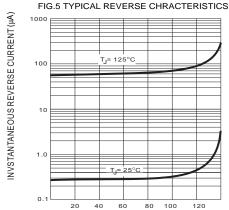
RATINGS AND CHARACTERISTIC CURVES MB1S THRU MB10S















The cruve graph is for reference only, can't be the basis for judgment(曲线图仅供参考)!