Features

Unregulated

Converters

- Single output railIndustry standard pinout
 - 1kVDC/1s or 2kVDC/1s basic isolation
 - High efficiency for low power applications
 - UL94V-0 package material
 - Optional continuous short circuit protection
 - Fully encapsulated
 - Efficiency up to 76%

Description

The RM series DC/DC converter has been designed for isolating or converting DC power rails with very light loads. Efficiencies are typically 10% higher than a comparable 0.5W or 1W converters run at the same low load.

Selection Guide					
Part Number	nom. Input Voltage [VDC]	Output Voltage [VDC]	Output Current [mA]	Efficiency typ. ⁽¹⁾ [%]	max. Capacitive Load ⁽²⁾ [μF]
RM-xx3.3S (3,4)	3.3, 5, 12, 15, 24	3.3	75	62-70	1000
RM-xx05S (3,4)	3.3, 5, 12, 15, 24	5	50	66-72	470
RM-xx09S (3,4)	3.3, 5, 12, 15, 24	9	28	70-72	470
RM-xx12S (3,4)	3.3, 5, 12, 15, 24	12	21	70-72	150
RM-xx15S (3,4)	3.3, 5, 12, 15, 24	15	17	70-76	150

Notes:

Note1: Efficiency is tested at nominal input and full load at +25°C ambient

Note2: Max Cap Load is tested at nominal input and full resistive load and is defined as the capacitive load that will allow start up in under 1s without damage to the converter

Model Numbering



Notes:

Note3: standard part is without continuous short circuit protection add suffix "/P" for continuous short circuit protection

Note4: add suffix "/H" for 2kVDC/1s isolation

or add suffix "/HP" for continuous short circuit protection and 2kVDC/1s isolation

Ordering Examples:

RM-1205S/P: 12V Input Voltage, 5V Output Voltage, Single Output with continuous short circuit protection RM-0505S/HP: 5V Input Voltage, 5V Output Voltage, Single Output with 2kVDC/1s isolation and continuous short circuit protection



RM

0.25 Watt SIP4 Single Output











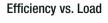
UL60950-1 certified CAN/CSA-C22.2 No. 60950-1-03 certified IEC60950-1 certified EN60950-1 certified EN55032 compliant

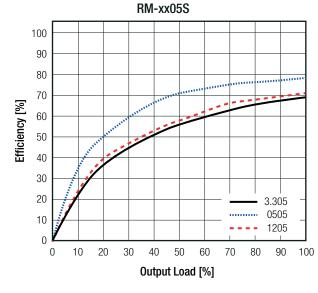


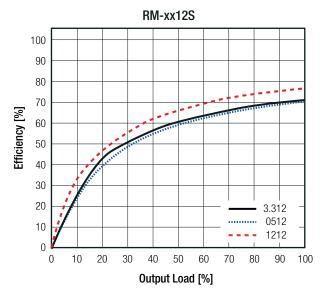
Series

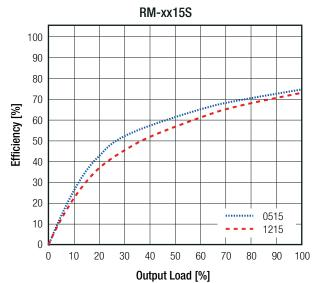
Specifications (measured @ Ta= 25°C, nom. Vin, full load and after warm up unless otherwise stated)

BASIC CHARACTERISTICS				
Parameter	Condition	Min.	Тур.	Max.
Input Voltage Range			±10%	
Minimum Load		0%		
Internal Operating Frequency		50kHz	90kHz	105kHz
Output Ripple and Noise	20MHz BW			50mVp-p









Parameter	Condition	Value
Output Accuracy		±5.0% max
Line Regulation	low line to high line	±1.2% of 1.0% Vin typ.



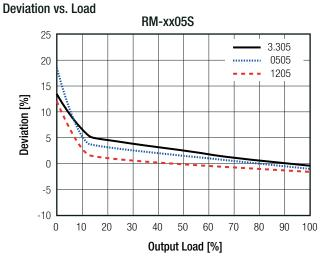
Series

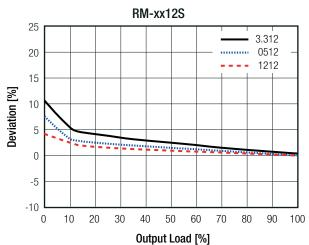
Specifications (measured @ Ta= 25°C, nom. Vin, full load and after warm up unless otherwise stated)

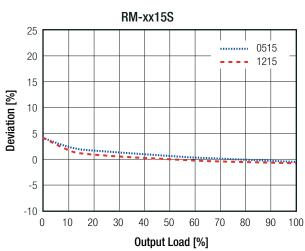
Parameter	Condition		Value
		3.3Vout	20.0% max.
Load Regulation (5)	10% to 100% load	5Vout	15.0% max.
		12, 15, 24Vout	10.0% max.

Notes:

Note5: Operation below 10% load will not harm the converter, but specifications may not be met







PROTECTIONS				
Parameter		Туре		Value
Short Circuit Protection (SCP)		without s with suffix		1 second continuous
Isolation Voltage ⁽⁶⁾	I/P to O/P	without suffix	tested for 1 second rated for 1 minute	1kVDC 500VAC/60Hz
		with suffix "/H"	tested for 1 second rated for 1 minute	2kVDC 1.4kVAC/60Hz
Isolation Resistance				10G Ω min.
Isolation Capacitance				25pF min. / 82pF max.
Insulation Grade				basic

Notes:

Note6: For repeat Hi-Pot testing, reduce the time and/or the test voltage

Note7: Refer to local wiring regulations if input over-current protection is also required. Recommended fuse: T0.5A slow blow type



Series

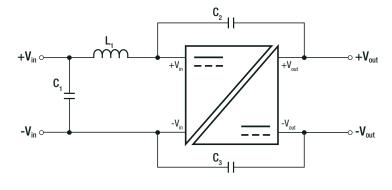
Specifications (measured @ Ta= 25°C, nom. Vin, full load and after warm up unless otherwise stated)

ENVIRONMENTAL		
Parameter	Condition	Value
Operating Temperature Range	full load @ free air convection (see graph)	-40°C to +85°C
Operating Altitude		2000m
Operating Humidity	non-condensing	95% RH max.
Pollution Degree		PD2
MTBF	according to MIL-HDBK-217F, G.B. +25°C +85°C	1327 x 10 ³ hours 302 x 10 ³ hours
Derating Graph (@ free air convection)	100 90 80 70 60 50 40 30 20 10 -40 -30 -20 -10 0 10 20 30 40 50 60 70 80 90 100 110 85 Ambient Temperature [°C]	

SAFETY AND CERTIFICATIONS		
Certificate Type (Safety)	Report / File Number	Standard
Information Technology Equipment, Coneral Dequirements for Cafety	SPCLVD1602031	IEC60950-1:2005, 2nd Edition + A2:2013
Information Technology Equipment, General Requirements for Safety	ly SPCLVD1602031	EN60950-1:2006 + A2:2013
Information Table day Conjugate Consumb Day in the Confet.	E358085-A4-UL	UL60950-1, 2nd Edition:2007
Information Technology Equipment, General Requirements for Safety	E330003-A4-UL	CAN/CSA C22.2 No. 60950-1-03, 2nd Edition:2007
EAC	RU-AT.49.09571	TP TC 004/2011
RoHS 2+		RoHS-2011/65/EU + AM-2015/863

EMC Compliance	Condition	Standard / Criterion
Electromagnetic compatibility of multimedia equipment -	with external filter	EN55032, Class B
Emission requirements	(see filter suggestion below)	EN55032, Class A

EMC Filter Suggestion according to EN55032



continued on next page



Series

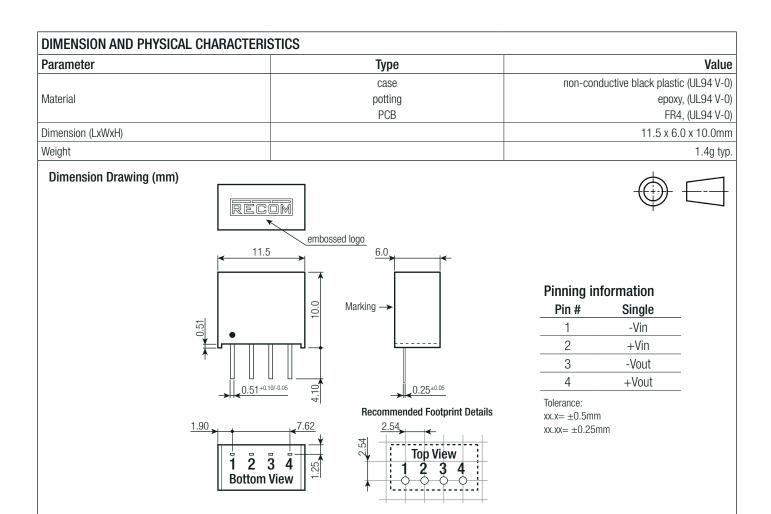
Specifications (measured @ Ta= 25°C, nom. Vin, full load and after warm up unless otherwise stated)

Component List Class A MODEL C1 C3 (safety) L1 C2 (safety) RM-0505S N/A 10µF RM-1205S 2.2nF N/A N/A 100V MLCC RM-2405S N/A

Component List Class B				
MODEL	C1	L1	C2 (safety)	C3 (safety)
RM-0505S	40.5	00 11 1 1		
RM-1205S	10µF 100V MLCC	22µH choke BLS-226	1nF	2.2nF
RM-2405S	100V WILCO	nLo-220		

Notes:

Note8: Filter suggestions are valid for indicated part numbers only. For other part numbers, please contact RECOM tech support for advice



PACKAGING INFORMATION			
Parameter	Туре	Value	
Packaging Dimension (LxWxH)	tube	520.0 x 16.0 x 9.0mm	
Packaging Quantity	tube	42pcs	
Storage Temperature Range		-55°C to +125°C	
Storage Humidity	non-condensing	95% RH max.	

The product information and specifications may be subject to changes even without prior written notice. The product has been designed for various applications; its suitability lies in the responsibility of each customer. The products are not authorized for use in safety-critical applications without RECOM's explicit written consent. A safety-critical application is an application where a failure may reasonably be expected to endanger or cause loss of life, inflict bodily harm or damage property. The applicant shall indemnify and hold harmless RECOM, its affiliated companies and its representatives against any damage claims in connection with the unauthorized use of RECOM products in such safety-critical applications.