

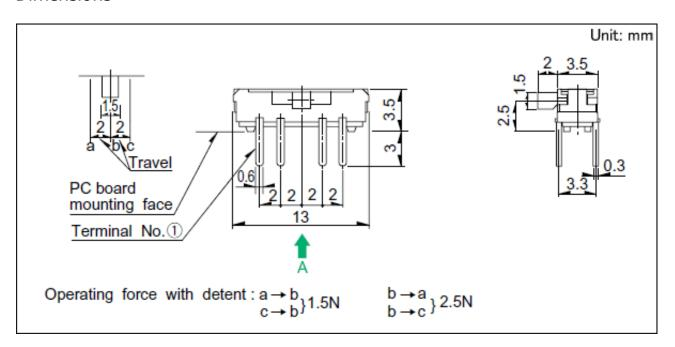
3.5(H)mm, 2.0mm-travel Type SSSS2 Series

Travel			2mm
Actuator directions			Horizontal
Actuator length			2mm
Poles			2
Positions			3
Operating force			Refer to the dimensions.
Changeover timing			Non shorting
Soldering			Manual, Dip
Operating temperature range			-40℃ to +85℃
Rating (max.)/(min.) (Resistive load)			0.3A 6V DC/50µA 3V DC
Electrical performance	Contact resistance (Initial performance/After lifetime)		70m Ω max./130m Ω max.
	Insulation resistance		100MΩ min. 500V DC
	Voltage proof		500V AC for 1 minute
Mechanical performance	Terminal strength		3N for 1 minute
	Actuator strength	Operating direction	20N
		Pulling direction	10N
Durability	Operating life without load		10,000 cycles 100m Ω max.
	Operating life with load (at max. rated load)		10,000 cycles 130m $Ω$ max.
Environmental performance	Cold		-20℃ 500h
	Dry heat		85°C 500h

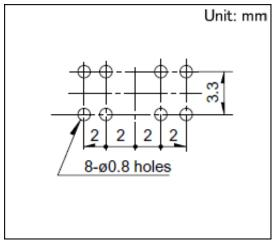
Damp heat 60°C, 90 to 95%RH 500h

Minimum order unit (pcs.)	Japan	2,000
	Export	10,000

Dimensions

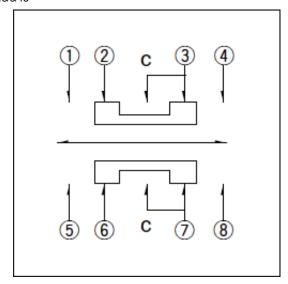


Mounting Hole Dimensions



Viewed from direction A in the dimensions.

Circuit Diagram



Packing Specifications

Bulk

Number of packages 1 case / Japan (pcs.)	2,000
1 case / export packing	10,000
Export package measurements (mm)	400×270×290

Soldering Conditions

Reference for Dip Soldering

Items	Preheating temperature	100℃
	Preheating time	60s max.
Dip soldering	Soldering temperature	260±5℃
	Duration of immersion	3±1s
Reference for Hand Solde	ring	
Soldering temperature		350±10℃
Soldering time		4s max.

Notes are common to this series/models.

- 1. This site catalog shows only outline specifications. When using the products, please obtain formal specifications for supply.
- 2. Please place purchase orders per minimum order unit (integer).
- 3. Products other than those listed in the above chart are also available. Please contact us for details.