
# MYC-C335X-GW CPU Module

- Up to 1GHz TI AM335x ARM Cortex-A8 Processors (800MHz AM3354 by Default)
- 256MB/512MB DDR3L, 256MB Nand Flash/4GB eMMC, 256Kbit EEPROM
- Power Management IC (TPS65217C)
- Two 0.8mm pitch 80-pin Board-to-Board Expansion Connectors
- Ready to Run Linux 4.14.67
- Supports -40 to +85 Celsius Extended Temperature Operation for Industrial Applications






Figure 1-1 MYC-C335X-GW Top-view

Figure 1-2 MYC-C335X-GW Bottom-view

Measuring only 50mm by 40mm, the <u>MYC-C335X-GW</u> is the fourth <u>AM335x</u> CPU Module designed by MYIR especially for gateway applications. It is powered by 800MHz TI <u>AM3354</u> ARM Cortex-A8 processor which features PowerVR™ SGX530 for 2D and 3D graphics acceleration. In addition to a DDR3L RAM memory, the MYC-C335X-GW is equipped with a Nand Flash or an eMMC Flash. It has an integrated PMIC on board and two 0.8mm pitch 80-pin board-to-board expansion connectors for interconnecting with your base board, thus providing an interface for the base board to carry out most of the I/O signals to and from the CPU module.

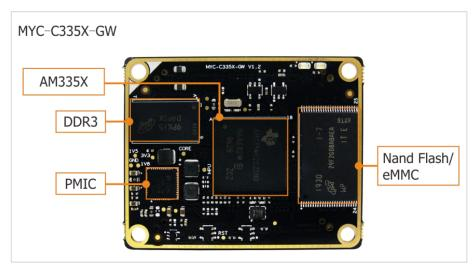


Figure 1-3 MYC-C335X-GW CPU Module

The <u>MYC-C335X-GW CPU Module</u> is compatible to use other AM335x processors which are with 15 x 15mm ZCZ package and sharing the **same pin-out with software fully compatible**. MYIR deliveries MYC-C3354-GW by default. The main differences of the usable Sitara AM335x can be known from **Feature 1-4**.

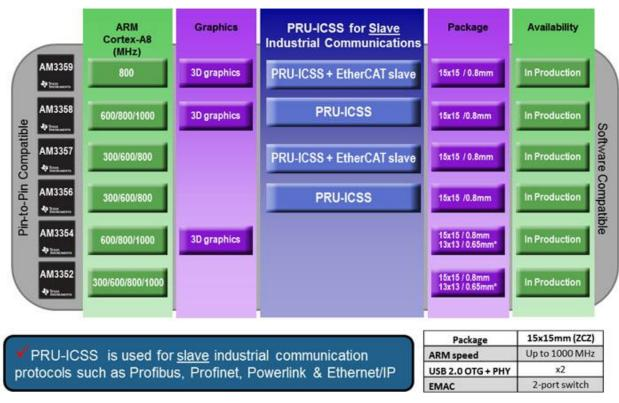


Figure 1-4 AM335x Devices Comparison

MYIR has designed the <u>MYD-C335X-GW development board</u> for evaluating the <u>MYC-C335X-GW</u>. The base board has extended versatile peripheral interfaces and capable of running Linux OS. A plenty of software resources are provided to help accelerate customers' designs with a stable and reliable hardware and software platform.

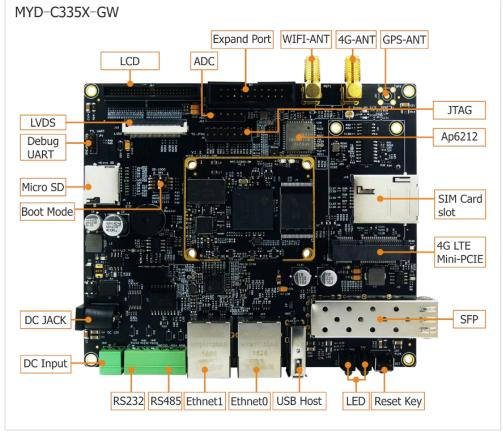


Figure 1-5 MYD-C335X-GW Development Board

### **Hardware Specification**

The <u>TI AM335x</u> microprocessors, based on the ARM Cortex-A8, operating at up to 1GHz, are enhanced with image, graphics processing, peripherals and industrial interface options such as EtherCAT and PROFIBUS. The device supports the following high-level operating systems (HLOSs) that are available free of charge from TI:

- Linux®
- Android<sup>™</sup>

The AM335x microprocessor contains these subsystems:

- Microprocessor unit (MPU) subsystem based on the ARM Cortex-A8 microprocessor.
- POWERVR SGX™ Graphics Accelerator subsystem for 3D graphics acceleration to support display and gaming effects.
- The Programmable Real-Time Unit and Industrial Communication Subsystem (PRU-ICSS) is separate from the ARM core, allowing independent operation and clocking for greater efficiency and flexibility. The PRU-ICSS enables additional peripheral interfaces and real-time protocols such as EtherCAT, PROFINET, EtherNet/IP, PROFIBUS, Ethernet Powerlink, Sercos, and others.

AM335x ARM Cortex™-A8 Processors							
Core Feature	<u>AM3352</u>	<u>AM3354</u>	<u>AM3356</u>	<u>AM3357</u>	<u>AM3358</u>	<u>AM3359</u>	
Package	15x15mm, 0.8mm (ZCZ)						
CPU Speed (MHz)	300, 600, 800, 1000	600, 800,1000	300, 600,800	300, 600,800	600, 800,1000	800	
Core Internal Memory	64KB SRAM shared w/ Data 32KB Cache, Programmable 32KB Cache						
On-chip L2 (KB)	256						
External Memory Interface	DDR2/DDR3/DDR3L/mDDR (LPDDR), 2x16-bit, NAND ECC						
Graphics	-	3D Graphics	-		3D Graphics		
OS Support	Linux, Android, RTOS, Windows Embedded, no-OS						
Other Hardware Acceleration	Crypto Accelerator	Crypto Accelerator	2 PRU-ICSS Crypto Accelerator	2 PRU-ICSS Crypto Accelerator + EtherCAT slave support	2 PRU-ICSS Crypto Accelerator	2 PRU-ICSS Crypto Accelerator + EtherCAT slave support	
10/100/1000 EMAC	2 port switch						
USB 2.0 OTG + PHY	2						
Serial Ports	6 UART, 2 SPI, 3 I2C, 2 McASP, 2 CAN, 8 Timers						
System	EDMA, WDT, RTC, 3 eQEP, 3 eCAP, JTAG, ADC (8ch)						
Parallel	3 MMC/SD/SDIO, GPIO						

Table 1-1 AM335x Devices Key Features

## **Mechanical Parameters**

Dimensions: 50mm x 40mmPCB Layers: 8-layer designSupply voltage: 4.75-5.25V

• Working temperature: -40~85 Celsius (industrial grade)

#### **Processor**

- TI AM3352, AM3354, AM3356, AM3357, AM3358, AM3359 (pin-to-pin compatible, 15x15 mm, 0.8-mm ball pitch, ZCZ package)
  - Up to 1GHz ARM Cortex-A8 32-bit RISC MPU
  - NEON™ SIMD Coprocessor
  - 32KB/32KB of L1 Instruction/Data Cache with Single-Error Detection (parity)
  - 256KB of L2 Cache with Error Correcting Code (ECC)
  - SGX530 Graphics Engine
  - Programmable Real-Time Unit Subsystem

## **Memory**

- 256/512MB DDR3L (supports up to 1GB)
- 256MB Nand Flash (supports optional 512MB/1GB)
- 4GB eMMC (alternative design with Nand Flash)
- 256Kbit EEPROM

## **Peripherals and Signals Routed to Pins**

- Power Management IC (TPS65217C)
- Two 0.8mm pitch 80-pin expansion connectors can carry out interfaces below
  - 2 x RGMII
  - 2 x USB2.0 Host or 2 x USB2.0 Device
  - 6 x UART
  - 3 x I2C
  - 2 x CAN
  - 2 x SPI
  - 7 x ADC
  - 1 x SAI
  - 1 x RGB (supports RGB888 at up to 2048 x 2048 pixels resolution)
  - 2 x SDIO
  - 1 x JTAG
  - 97 x GPIOs

Note: the peripheral signals brought out to the expansion interface are listed in maximum number. Some signals are reused. Please refer to the processor datasheet and pin-out description file.

## **Function Block Diagram**

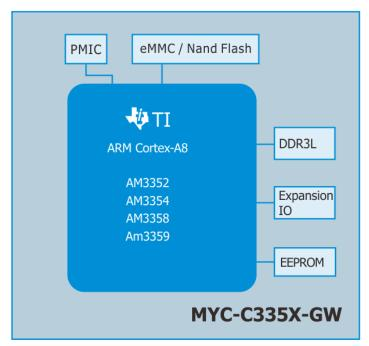


Figure 1-6 MYC-C335X-GW Function Block Diagram

## **Dimension Chart of MYC-C335X-GW**

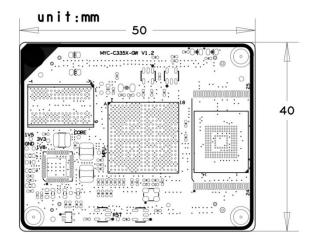


Figure 1-7 MYC-AM335X Dimension Chart



## **Software Features**

The MYC-C335X-GW is provided with Linux software package. The software features are summarized as below:

Item	Features	Description	Source Code	
Pootstran program	U-boot	The primary bootstrap	YES	
Bootstrap program Linux kernel	U-000t Linux 4.14.67	Customized kernel for MYD-C335X-GW		
Linux kernei	Linux 4.14.67 LCD		YES YES	
		LCD driver (source code, supports 4.3- / 7-inch LCD)	YES	
	Touch USB Host	Resistive and Capacitive touch screen driver  USB Host driver		
		I2C Bus driver	YES	
	I2C		YES	
	SPI	SPI Bus driver	YES	
	ADC	ADC driver	YES	
	Ethernet	10/100/1000M Ethernet driver	YES	
Drivers	MMC/SD	MMC/SD card driver	YES	
Differs	eMMC	eMMC driver	YES	
	NAND	NAND Flash driver	YES	
	RTC	Internal RTC driver	YES	
	RX-8025T	External RTC driver	YES	
	UART	UART driver	YES	
	RS485	RS485 drive	YES	
	RS232	RS232 drive	YES	
	4G LTE Module	Supports Quectel's EC20 using USB driver	YES	
	WiFi & BT	AP6212 driver	YES	
	GPS	GPS driver	YES	
	Fiber	SFP driver	YES	
	GPIO-LED	GPIO-LED driver	YES	
	PMU	PMU driver	YES	
	rootfs	customized file system based on buildroot		
	Rootfs-qt	Customized MEasy IoT file system Based on buildroot	Image	
	UBI	NAND Flash ubi file system		
File System	Ramdisk.gz	SD card Ramdisk file system		
	sdcard.img	SD card ext4 file system		
Application	QT	QT environment validation demo	YES	
Programs	GPIO-LED	GPIO-LED example	YES	
	NET	TCP/IP Socket C/S example	YES	
	RTC	RTC example	YES	
	RS232/RS485	RS232/RS485 example	YES	
	LCD	LCD example	YES	
	NAND Flash	NAND Flash example	YES	
Compiler Tool Chain	Cross compiler	gcc version 7.4.0 \ (Buildroot	BINARY	
		2019.02.2-gb4331a8-dirty\)		
Cross	Cross compiler	gcc version 7.2.1 20171127 \ (Linaro GCC	BINARY	
Compiler Tool Chain		7.2-2017.11\)		

Table 1-2 Software Features of MYC-C335X-GW

The MYD-C335X-GW runs Linux OS and is provided with software packages. Based on Linux 4.14.67 kernel, MYIR has provided abundant software resources including kernel and driver source code as well as MYIR's MEasy IOT Demo to allow customer to get a good experience and development reference.

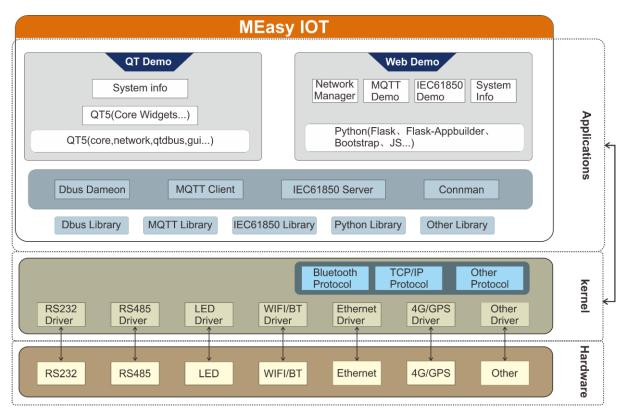


Figure 1-8 MEasy-IOT System Structure

## **Order Information**

Product Item	Part No.	Packing List		
MVC C22TV CW CDU Madula	MYC-C3354-4E512D-80-I-GW	> One MYC-C335X-GW CPU Module		
MYC-C335X-GW CPU Module	MYC-C3354-256N256D-80-I-GW	Add-on Options		
MYD-C335X-GW	MYD-C3354-4E512D-80-I-GW			
Development Board	MYD-C3354-256N256D-80-I-GW	<ul><li>MYD-C335X-GW Development Board</li><li>MY-LCD43TP 4.3-inch LCD Module</li></ul>		
MY-LCD43TP 4.3-inch LCD Module	MY-TFT043RV2	MY-LCD70TP 7-inch LCD Module		
MY-LCD70TP 7-inch LCD Module	MY-TFT070RV2	<ul> <li>MY-LCD70TP-C 7-inch LCD Module</li> <li>MY-CAM002U Camera Module</li> </ul>		
MY-LCD70TP-C 7-inch LCD Module	MY-TFT070CV2			
MY-CAM002U Camera Module	MY-CAM002U			

## Note:

- 1. Please note the WiFi/BT on MYD-C335X-GW Development Board can only support -30 to 85 Celsius Working temperature.
- 2. We accept custom design based on the MYC-C335X-GW, whether reducing, adding or modifying the existing hardware according to customer's requirement.



## **MYIR Tech Limited**

Room 04, 6th Floor, Building No.2, Fada Road, Yunli Smart Park, Bantian,

Longgang District, Shenzhen, Guangdong, China 518129

E-mail: sales@myirtech.com Phone: +86-755-22984836 Fax: +86-755-25532724

Website: http://www.myirtech.com