

# HR911103A

# Electrical Specification @25°C

Operating Temperature Range: 0°C ~ +70°C

Isolation: 2250Vdc 0.5mA 60sec (UTP Side to Chip Side)

OCL: 350uH Minimum @100KHz 100mV with 8mADC Insertion Loss: -1.0dB Maximum @300KHz ~ 100MHz

Return Loss: -20dB Minimum @1MHz  $\sim$  10MHz / -16dB Minimum @10MHz  $\sim$  30MHz

-12dB Minimum @30MHz  $\sim$  60MHz / -10dB Minimum @60MHz  $\sim$  80MHz

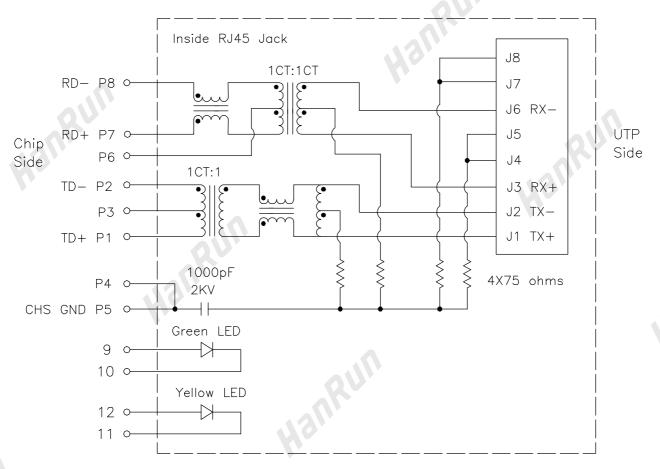
Common Mode Rejection:  $-30 \, \text{dB}$  Minimum @1MHz  $\sim 50 \, \text{MHz}$ 

-20dB Minimum @50MHz ~ 150MHz

Crosstalk: -40dB Minimum @1MHz ~ 30MHz / -35dB Minimum @30MHz ~ 60MHz

−30dB Minimum @60MHz ~ 100MHz

#### **Schematics**



Notes: Connect CHS GND to PCB Ground

REV.: A/3 1 of 4

Address: No.16, Industrial Road Central, Industrial Zone, Xiaolan Town, Zhongshan City, Guangdong Province, China Tel: (0760)22126805 22132332 Fax: (0760)22132339 Post code: 528416

E-Mail: sales@hanrun.com http://www.hanrun.com

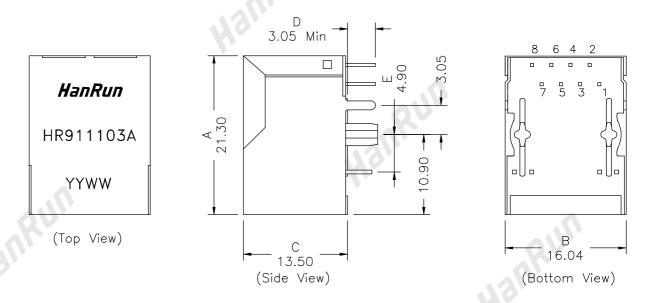
Than successment in the wind in the successment in

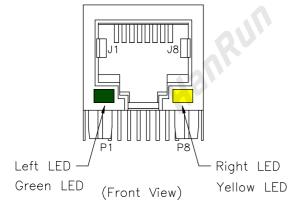


#### HR911103A

- Designed for Network Interface Card Application
- Meets or Exceeds IEEE802.3 standards including 350uH Min OCL with 8mADC
- High performance for EMI suppression, Crosstalk, Return Loss and Consistent Electrical
- Minimum 2250Vdc isolation per IEEE802.3 requirement
- Minimize PCB space and Simplify PCB Layout
- Less magnetic components to place on PCB, Higher reliability and yields

#### Mechanical Dimensions:





Standard LED	Wavelength	Forward V (Min/Max)	Forward A	Туре
Green	568nm	1.8V/2.8V	20mA	squareness
Yellow	585nm	1.8V/2.8V	20mA	squareness

Dimensions in mm

Unless otherwise specified, Tolerance: .xx  $\pm 0.25$ 

REV.: A/3 2 of 4

Address: No.16, Industrial Road Central, Industrial Zone, Xiaolan Town, Zhongshan City, Guangdong Province, China Tel: (0760)22126805 22132332 Fax: (0760)22132339 Post code: 528416

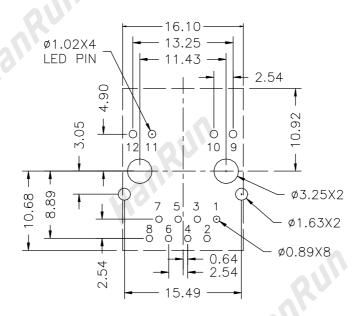
E-Mail: sales@hanrun.com http://www.hanrun.com

Specifications subject to change without notice. Refer to the approval sheet for lastly edition.



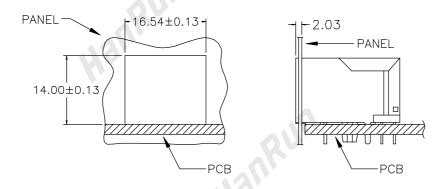
HanRun

## PCB Layout:



Recommended PCB layout (Component Side View) All dimension tolerance are ±0.08 unless otherwise specified

## Suggested Panel Cutout:



SUGGESTED PANEL OPENING

Dimensions in mm

Unless otherwise specified, Tolerance: .xx  $\pm 0.25$ 

REV.: A/3 3 of 4

> Address: No.16, Industrial Road Central, Industrial Zone, Xiaolan Town, Zhongshan City, Guangdong Province, China Tel: (0760)22126805 22132332 Fax: (0760)22132339 Post code: 528416

E-Mail: sales@hanrun.com http://www.hanrun.com

Specifications subject to change without notice. Refer to the approval sheet for lastly edition.



HanRun

HanRun

## HR911103A

## Material Specification:

Housing: PA66 GF Black UL94V-0

Shield: 30u" Nickel over 0.20mm Thickness Brass

Insert: PA66 GF Black UL94V-0

Phosphor Bronze 0.35mm Thickness
Plating Area, 30u" gold over, 50u" nickel
Solder Area, 100u" tin-lead over, 50u" nickel

#### Mechanical Performance:

Mating force: 5 lbs Maximum
Unmating force: 5 lbs Maximum

Plug to Jack Retention force: 20 lbs Minimum

Operating life: 750 Cycles Minimum

## Operating and Storage Temperature:

Operating Temperature Range:  $0^{\circ}$ C  $\sim +70^{\circ}$ C Storage Temperature Range:  $-40^{\circ}$ C  $\sim +85^{\circ}$ C

HanRun