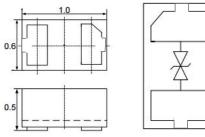
Description

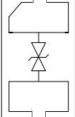
The CLAMP0521P is designed with WPMTEK Punch-Through process TVS technology to protect voltage sensitive components from ESD. Excellent clamping capability, low leakage, and fast response time provide best in class protection on designs that are exposed to ESD. Because of its small size, it is suited for use in cellular phones, MP3 players, digital cameras and many other portable applications where board space comes at a premium. Also because of its low capacitance, it is suited for use in high frequency designs such as USB 2.0 high speed, USB 3.0 super speed, VGA, DVI, HDMI, eSATA and other high speed line applications. It has been specifically designed to protect sensitive components which are connected to data and transmission lines from overvoltage caused by ESD(electrostatic discharge), and EFT (electrical fast transients). .

Features

- Ultra small package: 1.0x0.6x0.5mm
- Ultra low capacitance: 0.3pF typical
- No insertion loss to 3.0GHz
- Working voltage: 5V
- Low clamping voltage
- 2-pin leadless package
- Complies with following standards:
 - IEC 61000-4-2 (ESD) immunity test Air discharge: ±15kV Contact discharge: ±8kV
 - IEC61000-4-5 (Lightning) 4A (8/20µs)
- **RoHS** Compliant

Dimensions & Symbol (Unit: mm Max)





Mechanical Characteristics

- Package: DFN1006-2 (1.0×0.6×0.5mm)
- Lead Finish: NiPdAu
- Case Material: "Green" Molding Compound.
- Moisture Sensitivity: Level 3 per J-STD-020
- Terminal Connections: See Diagram Below
- Marking Information: See Below

Applications

- High Speed Line :USB1.0/2.0/3.0/3.1, VGA, DVI.SDI
- High Definition Multi-Media Interface (HDMI1.3/1.4/2.0)
- Serial and Parallel Ports
- Notebooks, Desktops, Servers
- Peripherals
- Cellular handsets and accessories
- Portable instrumentation

Marking information



Details marking code reference specification of approval

Ordering Information

Part Number	Packaging	Reel Size
CLAMP0521P	10000/Tape & Reel	7 inch

Rev.1Y Aug,2016



Absolute maximum ratings (T_A=25°C, RH=45%-75%, unless otherwise noted)

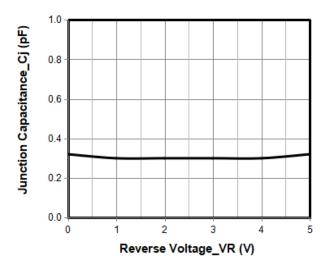
Parameter	Symbol	Value	Unit
Peak Pulse Power (tp=8/20µs waveform)	P _{ppp}	100	W
ESD per IEC 61000-4-2 (Air)		±25	
ESD per IEC 61000-4-2 (Contact)	VESD	±22	kV
Operating Temperature Range	TJ	-55 to +125	°C
Storage Temperature Range	Tstg	-55 to +150	°C

Electrical characteristics (T_A=25°C)

Parameter	Symbol	Min	Тур	Max	Unit	Test Condition
Reverse Working Voltage	V _{RWM}			5	V	
Breakdown Voltage	VBR	6		10	V	IT = 1mA
Reverse Leakage Current	I _R			0.2	μA	VRWM = 5.0V
Clamping Voltage	Vc			12	V	IPP = 1A (8 x 20µs pulse)
Clamping Voltage	Vc			25	V	IPP = 4A (8 x 20µs pulse)
Junction Capacitance	CJ		0.3	0.5	pF	VR = 0V, f = 1MHz



Typical Performance Characteristics (TA=25°C unless otherwise Specified)

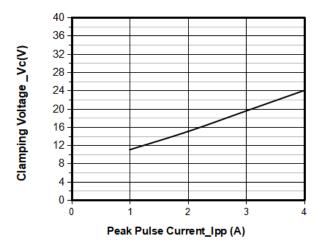


Integrated in

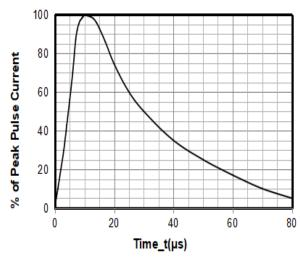
provider

OVP&OCP products

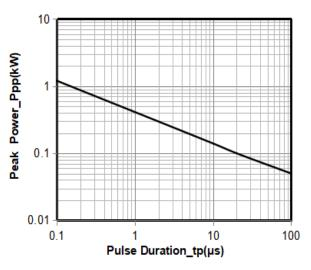
Junction Capacitance vs. Reverse Voltage



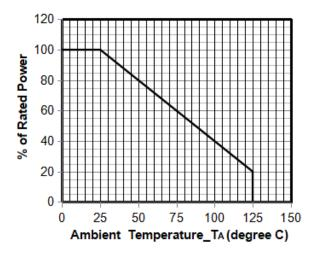
Clamping Voltage vs. Peak Pulse Current



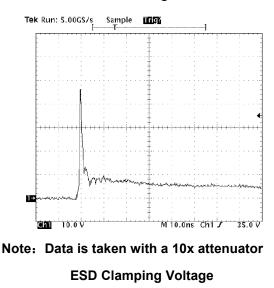
8 X 20µs Pulse Waveform



Peak Pulse Power vs. Pulse Time



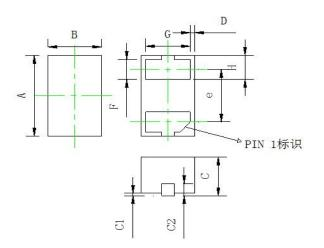
Power Derating Curve



8 kV Contact per IEC61000-4-2

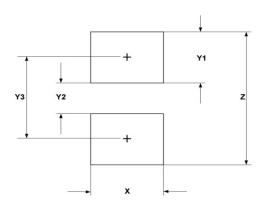


Package mechanical data



SYMBOL	MILLIMETER			
	MIN	NOM	MAX	
A	0.95	1.00	1. 05	
В	0.55	0.60	0.65	
С	0.40	0.45	0.50	
C1			0. <mark>0</mark> 5	
D	0.02	0.05	0.08	
е		0.65 BSC		
F	0.20	0.25	0.30	
G	0.45	0.50	0.55	
H	0.27	0.30	0.33	
C2	0.13	0.15	0.17	

Suggested Land Pattern



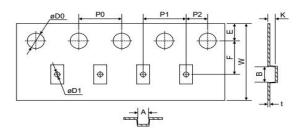
	DIMENSIONS		
SYM	MILLIMETERS	INCHES	
Х	0.60	0.024	
Y1	0.50	0.020	
Y2	0.30	0.012	
Y3	0.80	0.032	
Z	1.30	0.052	

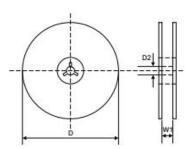
Tape Specification - DFN1006 (mm)

W	8.0±0.1
P1	2.0±0.1
А	0.7±0.05
В	1.15±0.05
К	0.57±0.03

Reel Specification - DFN1006 (mm)

W1	8.6
D	180.0±1.0
D2	24±1.0

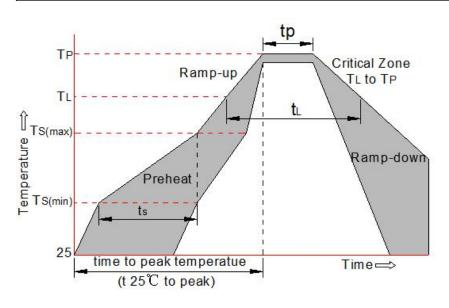






Soldering parameters

Reflow Condition		Pb-Free assembly (see FIG.2)
Pre Heat	-Temperature Min (T _{s(min)})	+150℃
	-Temperature Max(T _{s(max)})	+200 ℃
	-Time (Min to Max) (ts)	60-180 secs.
Average ramp up rate (Liquid us Temp (T_L) to peak)		3℃/sec. Max
T _{s(max)} to T _L - Ramp-up Rate		3℃/sec. Max
Reflow	-Temperature(T_L) (Liquid us)	+217℃
	-Temperature(t _L)	60-150 secs.
Peak Temp (T _p)		+260(+0/-5) ℃
Time within 5 $^\circ\!{\rm C}$ of actual Peak Temp (t_p)		30 secs. Max
Ramp-down Rate		6℃/sec. Max
Time 25℃ to Peak Temp (T _P)		8 min. Max
Do not exceed		+260℃



Contact information

WPMTEK Incorporated Limited

Room 206-207,2nd Floor,Block 3,Minxing Industry Park,Minzhi

Longhua New District, Shenzhen

TEL: 86755-29308003 FAX: 86755-23739900

wpmtek Incorporated Limited (WPM) reserves the right to make changes to the product specification and data in this document without notice. WPM makes no warranty, representation or guarantee regarding the suitability of its products for any particular purpose, nor does WPM assume any liability arising from the application or use of any products or circuits, and specifically dis- claims any and all liability, including without limitation special, consequential or incidental damages.