

承認書 Specification For Approval

· (客戶)					
n :(產品描述) ———	SMDLED0603SS				
T :(產品型號) ——	TJ-S1615RK06YJY-A3-1				
(日期)					
y :(客戶承認)					
:(我司承認)					
Approval	Check	Design	Sales		
	(客戶)n:(產品描述)でに(產品型號)(日期)(日期)(我司承認)Approval	n:(產品描述) SMDLE:	n:(產品描述) SMDLED0603SS PT:(產品型號) TJ-S1615RK06YJY-A3-1 (日期) Y: (客戶承認) :(我司承認)		

Customer Service Hotline: 400-676-8616

核准

TEL: 0769-8662 5999 0769-8200 2226 FAX: 0769-8200 2227

審核

製作

業務

E-MIAL: dg@togialed.com WEB: www.togialed.com



Features

1.6mm x 1.5mm SMT LED, 0.6mm thickness

Low power consumption

Wide view angle

Package: 4000pcs/reel

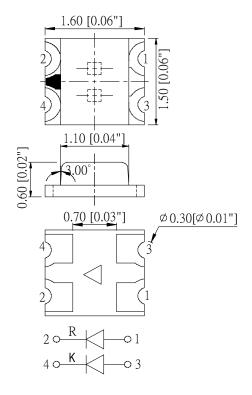
RoHS Compliant

Applications

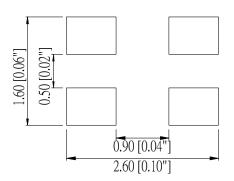
Ideal for back light and indicator

Various colors and lens types available

Package outlines



Recommend Pad Layout





Part No.	Emitted color	Dice	Lens color
TJ-S1615RK06YJY-A3-1	Red	AlGalnP	Materia
	Green	InGaN/GaN	Water transparent

Notes:

- 1. All dimensions are in millimeters (inches);
- 2. Tolerances are ± 0.1 mm (0.004inch) unless otherwise noted.



Absolute maximum ratings $(TA=25^{\circ}C)$

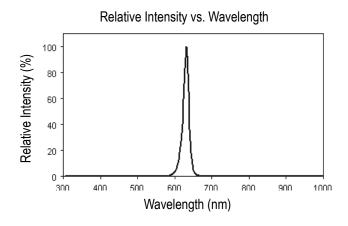
Darameter	Coursels al	Value		Unit		
Parameter	Symbol	R K				
Power dissipation	Pd	72	60	mW		
Forward current	If	30		mA		
Reverse voltage	Vr	5		V		
Operating temperature	Тор	-40 ~+80		${\mathbb C}$		
Storage temperature	Tstg	-40 ~+85		-40 ~+85 °C		$^{\circ}$
Peak pulsing current (1/8 duty f=1kHz)	lfp	125		mA		

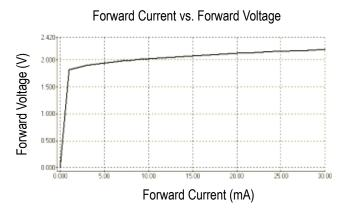
Electro-optical characteristics (TA=25℃)

Parameter	Test Condition	Symbol		Value			Unit
Parameter				Min	Тур	Max	Offic
Wavelength at peak emission	lf=20mA	λр	R K		630 575		nm
Spectral half bandwidth	lf=20mA	Δλ	R K	1 1	18 28		nm
Dominant wavelength	lf=20mA	λd	R K	620 565	-	630 575	nm
Forward voltage	lf=20mA	Vf	R K	1.8 1.8		2.4 2.4	V
Luminous intensity	If=20mA	lv	R K	80 20	1 1	200 50	mcd
Viewing angle at 50% lv	If=10mA	2 θ 1	/2		120		Deg
Reverse current	Vr=5V	lr				10	μА

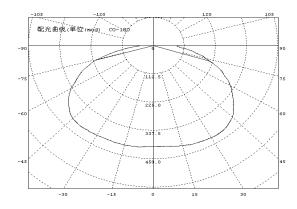


Optical Characteristic Curves (Red)



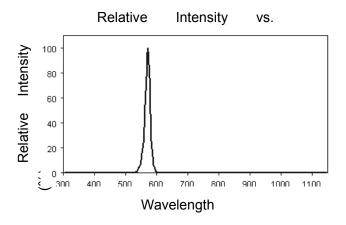


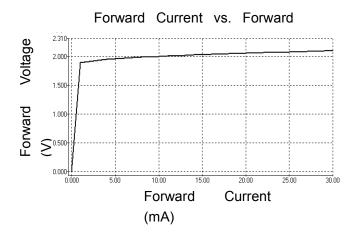
Directive Characteristics

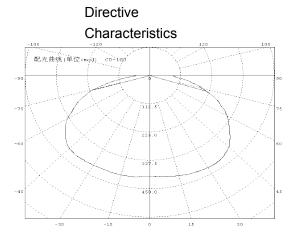




Optical characteristic curves (Green)



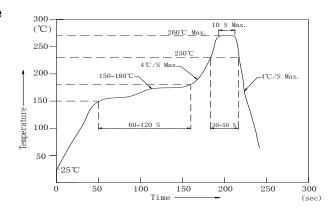






Reflow Profile

■ Reflow Temp/Time



Notes:

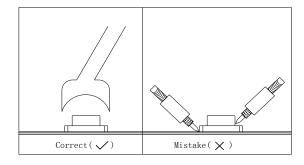
- 1.We recommend the reflow temperature $245^{\circ}\text{C}(\pm 5^{\circ}\text{C})$.the maximum soldering temperature should be limited to 260°C .
- 2.Don't cause stress to the epoxy resin while it is exposed to high temperature.
- 3. Number of reflow process shall be 2 times or less.

■Soldering iron

Basic spec is \leq 5sec when $320^{\circ}\text{C}(\pm20^{\circ}\text{C})$. If temperature is higher, time should be shorter($\pm10^{\circ}\text{C} \rightarrow \pm1$). Power dissipation of iron should be smaller than 20W, and temperatures should be controllable .Surface temperature of the device should be under 350°C .

■Rework

- 1.Customer must finish rework within 5 sec under 340°C.
- 2. The head of iron cannot touch copper foil
- 3. Twin-head type is preferred.

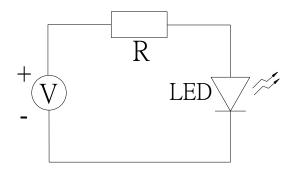


■ Avoid rubbing or scraping the resin by any object, during high temperature, for example reflow solder etc.



Test Circuit and Handling Precautions

■ Test circuit



■ Handling precautions

1. Over-current-proof

Customer must apply resistors for protection; otherwise slight voltage shift will cause big current change (Burn out will happen).

2. Storage

2.1 It is recommended to store the products in the following conditions:

Humidity: 60% R.H. Max.

Temperature : 5° C ~ 30° C (41° F ~ 86° F)

2.2 Shelf life in sealed bag: 12 month at <5℃~30℃ and <30% R.H. after the package is Opened, the products should be used within a week or they should be keeping to stored at ≤20 R.H. with zip-lock sealed.</p>

3. Baking

It is recommended to baking before soldering when the pack is unsealed after 72hrs. The Conditions are as followings:

3.1 $60\pm3^{\circ}$ C x(12~24hrs) and <5%RH, taped reel type

3.2 $100\pm3^{\circ}$ C x(45min~1hr), bulk type

3.3 130 \pm 3°C x(15~30min), bulk type





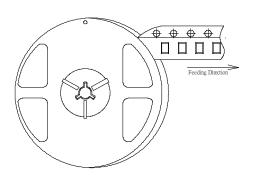
Test Items and Results of Reliability

Туре	Test Item	Test Conditions	Note	Number of Damaged
	Temperature Cycle	-40°C 30min ↑→(25°C/5min)↓ 100°C 30min	100 cycle	0/22
	Thermal Shock	-40℃ 15min ↑↓ 100℃ 15min	100 cycle	0/22
mental ence	High Humidity Heat Cycle	30℃⇔ 65℃ 90%RH 24hrs/1cycle	10 cycle	0/22
Environmental Sequence	High Temperature Storage	Ta=100˚C	1000 hrs	0/22
	Humidity Heat Storage	Ta=60℃ RH=95%	1000 hrs	0/22
	Low Temperature Storage	Ta=-40°C	1000 hrs	0/22
Operation Sequence	Life Test	Ta=25℃ IF=20mA	1000 hrs	0/22
	High Humidity Heat Life Test	60℃ RH=95% IF=10mA	500 hrs	0/22
	Low Temperature Life Test	Ta=-20℃ IF=20mA	1000 hrs	0/22

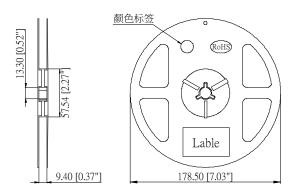


Series SMD Chip LED Lamps Packaging Specifications

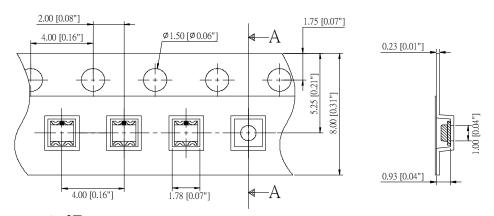
Feeding Direction



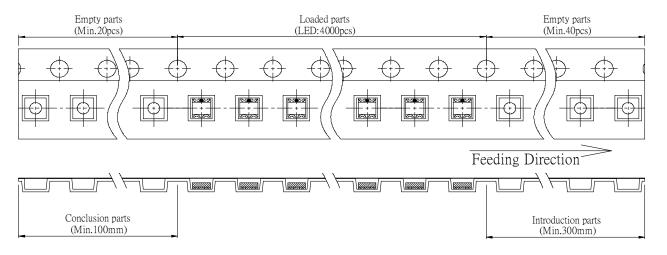
Dimensions of Reel (Unit: mm)



Dimensions of Tape (Unit: mm)



Arrangement of Tape



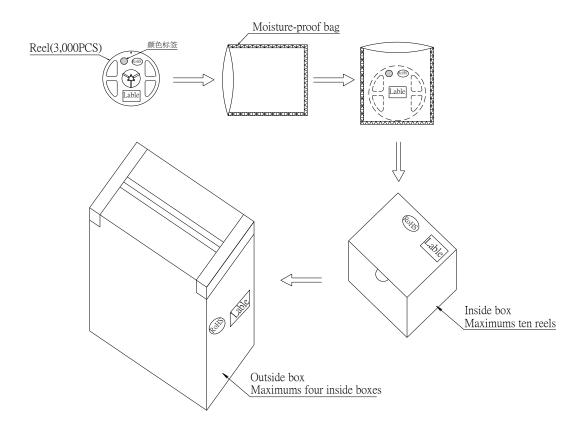
Notes:

- 1. Empty component pockets are sealed with top cover tape;
- 2. The maximum number of missing lamps is two;
- 3. The cathode is oriented towards the tape sprocket hole in accordance with ANSI/EIA RS-481 specifications.



Series SMD Chip LED Lamps Packaging Specifications

Packaging specifications



Notes:

Reeled products (numbers of products are 4,000pcs) packed in a seal off moisture-proof bag along with a desiccant one by one, ten moisture-proof bag of maximums (total maximum number of products are 40,000pcs) packed in an inside box (about size: 240x 220x 120mm) and four inside boxes of maximums are put in the outside box (about size: 460mm x 246mm x 250mm) Together with buffer material, and it is packed. (Part No., Lot No., quantity should appear on the label on the moisture-proof bag, part No. and quantity should appear on the label on the cardboard box.) The number of the loading steps of outside box (cardboard box) has it to three steps.