


High voltage resistance chip resistors

KTR series Datasheet

Features

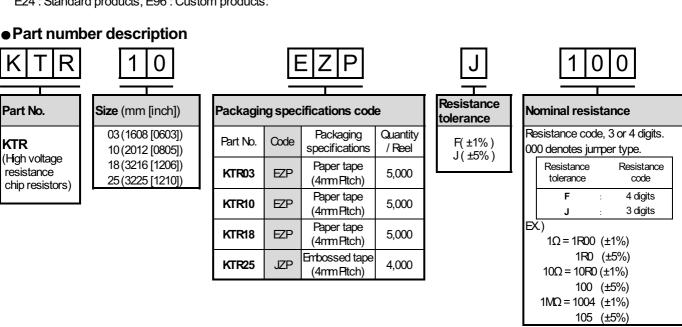
- 1) Twice the rated voltage of conventional products...
- 2) Perfect for use in high voltage circuit. (Camera Flash circuit, etc)
- 3) ROHM resistors have obtained ISO9001 / ISO / TS16949 certification.
- 4) Corresponds to AEC-Q200.



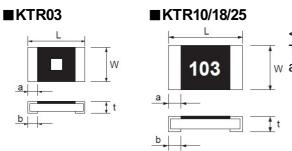
Products list

Part No.	Size		Rated power	Limiting plement	Temperature coefficient	Resistance tolerance	Resistano	ce range	Operating temperature	Automotive grade	
Tait No.	((in ala)	(70°C)	voltage	000111010111	10.0. 0.100			range	available	
	(mm)	(inch)	(W)	(V)	(ppm/°C)	(%)	Ω))	(°C)		
					±200	F(±1%)	1≦R≦10	(E24/96 series)			
KTR03	1608	1608 0603	0603 0.10	0.10	0.10 350	±100	F(±1%)	10≦R≦10M	(E24/96 series)	-55 ~ + 155	Yes
						±200	J(±5%)	1≦R≦10M	(E24 series)		
KTR10	2012	2012 0005	012 0805	0.125	400	±100	F(±1%)	1≦R≦10M	(E24/96 series)	-55 ~ +155	Yes
KIKIU		2012		0.125	400	±200	J(±5%)	1≦R≦10M	(E24 series)	-55 ~ +155	res
I/TD40	2246	1206	0.25	500	±100	F(±1%)	1≦R≦10M	(E24/96 series)	-55 ~ +155	Voc	
KTR18	3216	3210	1200	0.25	500	±200	J(±5%)	1≦R≦10M	(E24 series)	-55 ~ +155	Yes
I/TENS	2225	1210	0.22	600	±100	F(±1%)	1≦R≦10M	(E24/96 series)	EE 11EE	Yes	
KTR25	3225	3225	1210	0.33	600	±200	J(±5%)	1≦R≦10M	(E24 series)	-55 ~ +155	res

^{*} E24 : Standard products, E96 : Custom products.



Chip resistor dimensions and markings



<Marking method>

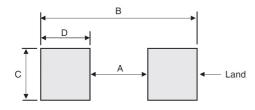
There are three or four digits used for the calculation number waccording to IEC code and "R" is used for the decimal point.

(Unit:mm)

Part No.	(mm)	(inch)	L	W	t	а	b	Marking existence
KTR03	1608	0603	1.60 ±0.10	0.80 ±0.10	0.45±0.10	0.30±0.20	0.30±0.20	No*
KTR10	2012	0805	2.00 ±0.10	1.25±0.10	0.55±0.10	0.30±0.20	0.40±0.20	Yes
KTR18	3216	1206	3.20±0.15	1.60 ±0.15	0.55±0.10	0.30±0.25	0.50±0.25	Yes
KTR25	3225	1210	3.20 ±0.15	2.50 ±0.15	0.55±0.10	0.30±0.25	0.50±0.25	Yes

*Only with spuare mark

● Land pattern example



(Unit:mm)

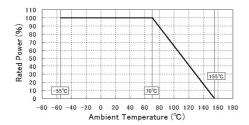
Dimensions Part No.	А	В	С	D
KTR03	1.0	2.0	0.8	0.5
KTR10	1.2	2.6	1.15	0.7
KTR18	2.2	4.0	1.5	0.9
KTR25	2.2	4.0	2.3	0.9

KTR series Datasheet

Derating curve

When the ambient temperature exceeds 70°C, power dissipation must be adjusted according to the derating curves below.

■KTR03/10/18/25



Characteristics

Test items	Guaranteed >	- Test conditions		
lestiterns	Resistor type			
Resistance	See P.1	20°C		
Variation of resistance with temperature	See P.1	Measurement: +25/-55, +25/+125°C		
Overload	±(2.0%+0.1Ω)	Test voltage is the smaller one of ① or ② ①Rated voltage(current)×2.5, 2s ②Maximum overload voltage ※		
Solderability	Anew uniform coating of minimum of 95% of the surface being immersed and no soldering damage.	Rosin-ethanol solution(25% weight) Soldering condition: 245±5°C Duration of immersion: 2.0±0.5s		
Resistance to soldering heat	$\pm (1.0\% + 0.05\Omega)$ No remarkable abnormality on the appearance.	Soldering condition: 260±5°C Duration of immersion: 10±1s		
Rapid change of temperature	±(1.0%+0.05Ω)	Test temp:-55°C∼+125°C 5cycle		
Damp heat, steady state	±(3.0%+0.1Ω)	40°C, 93%(Relative humidity) Test time: 1,000h		
Endurance at 70°C	±(3.0%+0.1Ω)	Rated voltage(current),70°C 1.5h:ON – 0.5h:OFF Test time: 1,000h		
Endurance	±(3.0%+0.1Ω)	155°C Test time : 1,000h		
Resistance to solvent	±(1.0%+0.05Ω)	23±5°C Immersion cleaning, Solvent: 2-propanol		
Bend strength of the end face plating	$\pm (1.0\% + 0.05\Omega)$ Without mechanical damage such as breaks.	-		

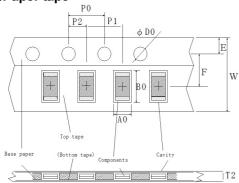
Compliance Standard(s): IEC60115-8

JISC 5201-8

71(11)	0.000.0	<u> </u>	<u> </u>
KTR03	KTR10	KTR18	KTR25
500V	800V	1000V	1200V

●Tape dimensions

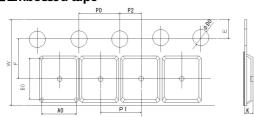
■Paper tape



					(Unit:mm)
Part No.	W	F	Е	A0	B0
KTR03	8.0±0.3	3.5±0.05	1.75±0.1	1.1±0.1	1.9±0.1
KTR10	8.0±0.3	3.5±0.05	1.75±0.1	1.65 ^{+0.2} -0.1	2.4 ^{+0.2} -0.1
KTR18	8.0±0.3	3.5±0.05	1.75±0.1	1.95 ^{+0.1} -0.05	3.5 ^{+0.15} _{-0.05}

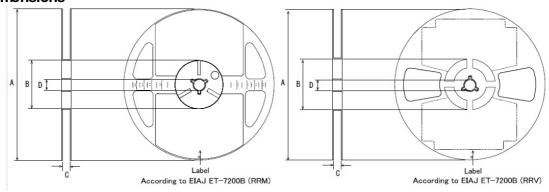
Part No.	D0	P0	P1	P2	K
KTR03	Ф1.5 ^{+0.1}	4.0±0.1	4.0±0.1	2.0±0.05	MAX1.1
KTR10	Ф1.5 ^{+0.1}	4.0±0.1	4.0±0.1	2.0±0.05	MAX1.1
KTR18	Φ1.5 ^{+0.1}	4.0±0.1	4.0±0.1	2.0±0.05	MAX1.1

■ Embossed tape



(Unit:mm) Part No. W F Ε A0 ВО 8.0 ± 0.3 3.5±0.05 1.75±0.1 3.0 ± 0.1 3.5±0.1 KTR25 D0 P0 P1 P2 Κ Ф1.5^{+0.1} 4.0±0.1 4.0±0.1 2.0±0.05 MAX 1.1

Reel dimensions



				(Unit:mm)
Part No.	А	В	С	D
KTR03				
KTR10	Ф180 ⁰ , _	Ф60 +1	9+1.0	Ф13±0.2
KTR18	-1.5	0	90	Ψ13±0.2
KTR25				

Notice

Precaution on using ROHM Products

1. If you intend to use our Products in devices requiring extremely high reliability (such as medical equipment (Note 1), aircraft/spacecraft, nuclear power controllers, etc.) and whose malfunction or failure may cause loss of human life, bodily injury or serious damage to property ("Specific Applications"), please consult with the ROHM sales representative in advance. Unless otherwise agreed in writing by ROHM in advance, ROHM shall not be in any way responsible or liable for any damages, expenses or losses incurred by you or third parties arising from the use of any ROHM's Products for Specific Applications.

(Note1) Medical Equipment Classification of the Specific Applications

JAPAN	APAN USA		CHINA
CLASSⅢ	OL ACOM	CLASS II b	
CLASSIV	CLASSⅢ	CLASSⅢ	CLASSⅢ

- 2. ROHM designs and manufactures its Products subject to strict quality control system. However, semiconductor products can fail or malfunction at a certain rate. Please be sure to implement, at your own responsibilities, adequate safety measures including but not limited to fail-safe design against the physical injury, damage to any property, which a failure or malfunction of our Products may cause. The following are examples of safety measures:
 - [a] Installation of protection circuits or other protective devices to improve system safety
 - [b] Installation of redundant circuits to reduce the impact of single or multiple circuit failure
- 3. Our Products are not designed under any special or extraordinary environments or conditions, as exemplified below. Accordingly, ROHM shall not be in any way responsible or liable for any damages, expenses or losses arising from the use of any ROHM's Products under any special or extraordinary environments or conditions. If you intend to use our Products under any special or extraordinary environments or conditions (as exemplified below), your independent verification and confirmation of product performance, reliability, etc, prior to use, must be necessary:
 - [a] Use of our Products in any types of liquid, including water, oils, chemicals, and organic solvents
 - [b] Use of our Products outdoors or in places where the Products are exposed to direct sunlight or dust
 - [c] Use of our Products in places where the Products are exposed to sea wind or corrosive gases, including Cl₂, H₂S, NH₃, SO₂, and NO₂
 - [d] Use of our Products in places where the Products are exposed to static electricity or electromagnetic waves
 - [e] Use of our Products in proximity to heat-producing components, plastic cords, or other flammable items
 - [f] Sealing or coating our Products with resin or other coating materials
 - [g] Use of our Products without cleaning residue of flux (even if you use no-clean type fluxes, cleaning residue of flux is recommended); or Washing our Products by using water or water-soluble cleaning agents for cleaning residue after soldering
 - [h] Use of the Products in places subject to dew condensation
- 4. The Products are not subject to radiation-proof design.
- 5. Please verify and confirm characteristics of the final or mounted products in using the Products.
- 6. In particular, if a transient load (a large amount of load applied in a short period of time, such as pulse. is applied, confirmation of performance characteristics after on-board mounting is strongly recommended. Avoid applying power exceeding normal rated power; exceeding the power rating under steady-state loading condition may negatively affect product performance and reliability.
- 7. De-rate Power Dissipation depending on ambient temperature. When used in sealed area, confirm that it is the use in the range that does not exceed the maximum junction temperature.
- 8. Confirm that operation temperature is within the specified range described in the product specification.
- 9. ROHM shall not be in any way responsible or liable for failure induced under deviant condition from what is defined in this document.

Precaution for Mounting / Circuit board design

- 1. When a highly active halogenous (chlorine, bromine, etc.) flux is used, the residue of flux may negatively affect product performance and reliability.
- 2. In principle, the reflow soldering method must be used on a surface-mount products, the flow soldering method must be used on a through hole mount products. If the flow soldering method is preferred on a surface-mount products, please consult with the ROHM representative in advance.

For details, please refer to ROHM Mounting specification

Precautions Regarding Application Examples and External Circuits

- 1. If change is made to the constant of an external circuit, please allow a sufficient margin considering variations of the characteristics of the Products and external components, including transient characteristics, as well as static characteristics.
- You agree that application notes, reference designs, and associated data and information contained in this document are presented only as guidance for Products use. Therefore, in case you use such information, you are solely responsible for it and you must exercise your own independent verification and judgment in the use of such information contained in this document. ROHM shall not be in any way responsible or liable for any damages, expenses or losses incurred by you or third parties arising from the use of such information.

Precaution for Electrostatic

This Product is electrostatic sensitive product, which may be damaged due to electrostatic discharge. Please take proper caution in your manufacturing process and storage so that voltage exceeding the Products maximum rating will not be applied to Products. Please take special care under dry condition (e.g. Grounding of human body / equipment / solder iron, isolation from charged objects, setting of lonizer, friction prevention and temperature / humidity control).

Precaution for Storage / Transportation

- 1. Product performance and soldered connections may deteriorate if the Products are stored in the places where:
 - [a] the Products are exposed to sea winds or corrosive gases, including Cl2, H2S, NH3, SO2, and NO2
 - [b] the temperature or humidity exceeds those recommended by ROHM
 - [c] the Products are exposed to direct sunshine or condensation
 - [d] the Products are exposed to high Electrostatic
- Even under ROHM recommended storage condition, solderability of products out of recommended storage time period
 may be degraded. It is strongly recommended to confirm solderability before using Products of which storage time is
 exceeding the recommended storage time period.
- 3. Store / transport cartons in the correct direction, which is indicated on a carton with a symbol. Otherwise bent leads may occur due to excessive stress applied when dropping of a carton.
- 4. Use Products within the specified time after opening a humidity barrier bag. Baking is required before using Products of which storage time is exceeding the recommended storage time period.

Precaution for Product Label

A two-dimensional barcode printed on ROHM Products label is for ROHM's internal use only.

Precaution for Disposition

When disposing Products please dispose them properly using an authorized industry waste company.

Precaution for Foreign Exchange and Foreign Trade act

Since concerned goods might be fallen under listed items of export control prescribed by Foreign exchange and Foreign trade act, please consult with ROHM in case of export.

Precaution Regarding Intellectual Property Rights

- 1. All information and data including but not limited to application example contained in this document is for reference only. ROHM does not warrant that foregoing information or data will not infringe any intellectual property rights or any other rights of any third party regarding such information or data.
- 2. ROHM shall not have any obligations where the claims, actions or demands arising from the combination of the Products with other articles such as components, circuits, systems or external equipment (including software).
- 3. No license, expressly or implied, is granted hereby under any intellectual property rights or other rights of ROHM or any third parties with respect to the Products or the information contained in this document. Provided, however, that ROHM will not assert its intellectual property rights or other rights against you or your customers to the extent necessary to manufacture or sell products containing the Products, subject to the terms and conditions herein.

Other Precaution

- 1. This document may not be reprinted or reproduced, in whole or in part, without prior written consent of ROHM.
- 2. The Products may not be disassembled, converted, modified, reproduced or otherwise changed without prior written consent of ROHM.
- In no event shall you use in any way whatsoever the Products and the related technical information contained in the Products or this document for any military purposes, including but not limited to, the development of mass-destruction weapons.
- 4. The proper names of companies or products described in this document are trademarks or registered trademarks of ROHM, its affiliated companies or third parties.

Notice-PAA-E Rev.003

General Precaution

- 1. Before you use our Products, you are requested to carefully read this document and fully understand its contents. ROHM shall not be in any way responsible or liable for failure, malfunction or accident arising from the use of any ROHM's Products against warning, caution or note contained in this document.
- 2. All information contained in this document is current as of the issuing date and subject to change without any prior notice. Before purchasing or using ROHM's Products, please confirm the latest information with a ROHM sales representative.
- 3. The information contained in this document is provided on an "as is" basis and ROHM does not warrant that all information contained in this document is accurate and/or error-free. ROHM shall not be in any way responsible or liable for any damages, expenses or losses incurred by you or third parties resulting from inaccuracy or errors of or concerning such information.

Notice – WE © 2015 ROHM Co., Ltd. All rights reserved. Rev.001



KTR18EZPF - Web Page

Distribution Inventory

Part Number	KTR18EZPF
Package	
Unit Quantity	5000
Minimum Package Quantity	5000
Packing Type	Taping
Constitution Materials List	inquiry
RoHS	Yes

Mouser Electronics

Authorized Distributor

Click to View Pricing, Inventory, Delivery & Lifecycle Information:

ROHM Semiconductor:

KTR18EZPF4993	KTR18EZPF4992	KTR18EZPF4994	KTR18EZPF3163	KTR18EZPF2553	KTR18EZPF2493
KTR18EZPF5762	KTR18EZPF8253	KTR18EZPF3321	KTR18EZPF1211	KTR18EZPF1911	KTR18EZPF3740
KTR18EZPF4870	KTR18EZPF3014	KTR18EZPF4420	KTR18EZPF9092	KTR18EZPF84R5	KTR18EZPF1020
KTR18EZPF1783	KTR18EZPF2804	KTR18EZPF5113	KTR18EZPF64R9	KTR18EZPF9762	KTR18EZPF4422
KTR18EZPF8452	KTR18EZPF2670	KTR18EZPF2100	KTR18EZPF61R9	KTR18EZPF1153	KTR18EZPF3572
KTR18EZPF2941	KTR18EZPF1272	KTR18EZPF2052	KTR18EZPF2152	KTR18EZPF35R7	KTR18EZPF1181
KTR18EZPF40R2	KTR18EZPF1910	KTR18EZPF5490	KTR18EZPF5112	KTR18EZPF1332	KTR18EZPF9090
KTR18EZPF4751	KTR18EZPF1650	KTR18EZPF1240	KTR18EZPF1183	KTR18EZPF4752	KTR18EZPF1781
KTR18EZPF23R2	KTR18EZPF4023	KTR18EZPF2610	KTR18EZPF2871	KTR18EZPF1273	KTR18EZPF2494
KTR18EZPF1023	KTR18EZPF2373	KTR18EZPF4320	KTR18EZPF76R8	KTR18EZPF3240	KTR18EZPF1400
KTR18EZPF2803	KTR18EZPF1580	KTR18EZPF2262	KTR18EZPF4641	KTR18EZPF6491	KTR18EZPF3481
KTR18EZPF6812	KTR18EZPF1433	KTR18EZPF54R9	KTR18EZPF1623	KTR18EZPF8871	KTR18EZPF17R8
KTR18EZPF44R2	KTR18EZPF2800	KTR18EZPF1912	KTR18EZPF1541	KTR18EZPF2101	KTR18EZPF6980
KTR18EZPF7320	KTR18EZPF3743	KTR18EZPF1151	KTR18EZPF3923	KTR18EZPF21R5	KTR18EZPF5361
KTR18EZPF3651	KTR18EZPF43R2	KTR18EZPF7871	KTR18EZPF7321	KTR18EZPF9311	KTR18EZPF4221
KTR18EZPF2552	KTR18EZPF1652	KTR18EZPF3160	KTR18EZPF6650	KTR18EZPF16R5	KTR18EZPF1621
KTR18EZPF4022	KTR18EZPF2490	KTR18EZPF2050	KTR18EZPF3483		