

DATASHEET

产品规格咨询热线:梁 SR 18148584520(微信同号)

Technical Data Sheet Chip Infrared LED With spherical top view Lens LKIR30102C-A02(DY)

Features

- Small double-end package
- Low forward voltage
- Good spectral matching to Si photo detector
- Pb free
- The product itself will remain within RoHS compliant version
- Compliance with EU REACH
- Compliance Halogen Free .(Br <900 ppm ,Cl <900 ppm , Br+Cl < 1500 ppm)

Description


• LKIR30102C-A02(DY) is an infrared emitting diode in miniature SMD package which is molded in a water clear epoxy with spherical top view lens. The device is spectrally matched with silicon photodiode and phototransistor

Applications

- PCB mounted infrared sensor
- Infrared emitting for miniature light barrier
- Floppy disk drive
- Optoelectronic switch
- Smoke detector

Device Selection Guide

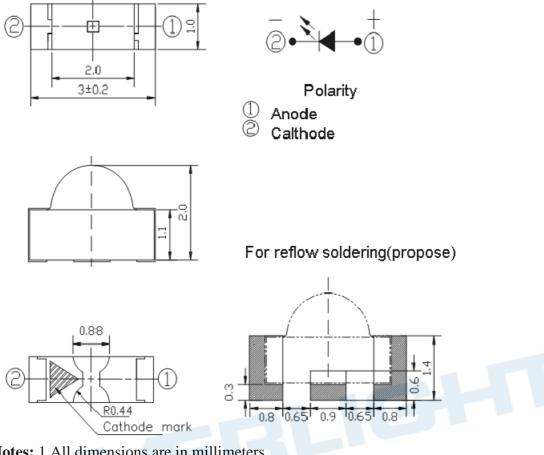
Device No.	Chip Material	Lens Color
IR	GaAlAs	Water Clear



EVERLIGHT

产品规格咨询热线:梁 SR 18148584520(微信同号)

Package Dimensions



Notes: 1.All dimensions are in millimeters 2.Tolerances unless dimensions ±0.1mm

Absolute Maximum Ratings (Ta=25°C)

Parameter	Symbol	Rating	Unit
Continuous Forward Current (IR)	lF	65	mA
Reverse Voltage	VR	5	V
Operating Temperature	T _{opr}	-25 ~ +85	°C
Storage Temperature	T _{stg}	-40 ~ +85	°C
Soldering Temperature *1	T _{sol}	260	°C
Power Dissipation at(or below) 25°CFree Air Temperature (IR)	Pc	130	mW
ESD	HBM	Min.2000	V
	MM	Min.200	V

Notes: *1: Soldering time≦5 seconds.

产品规格咨询热线:梁 SR 18148584520(微信同号)

Electro-Optical Characteristics (Ta=25°C unless specified otherwise)

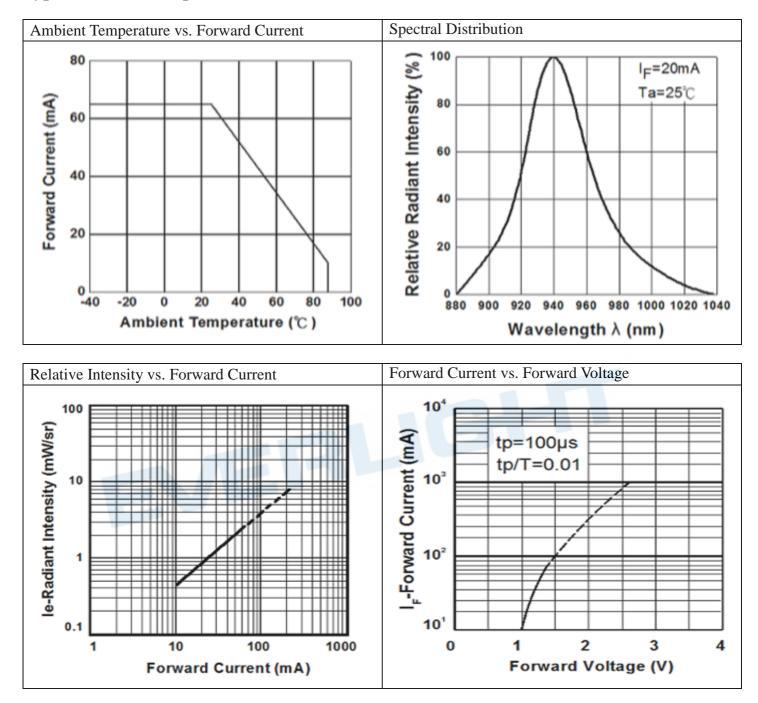
Parameter	Symbol	Min.	Тур.*	Max.	Unit	Condition
Radiant Intensity (IR)	le	0.85	1.00		mW/sr	I _F =20mA
Peak Wavelength (IR)	λp		940		nm	I⊧=20mA
Spectral Bandwidth (IR)	Δλ		45		nm	I⊧=20mA
Forward Voltage (IR)	VF		1.20	1.50	V	I⊧=20mA
Reverse Current (IR)	I _R			10	μA	V _R =5V
View Angle (IR)	20 _{1/2}		160		Deg.	I _F =20mA

le Rank

Condition : I_F=20mA Unit : mW/sr

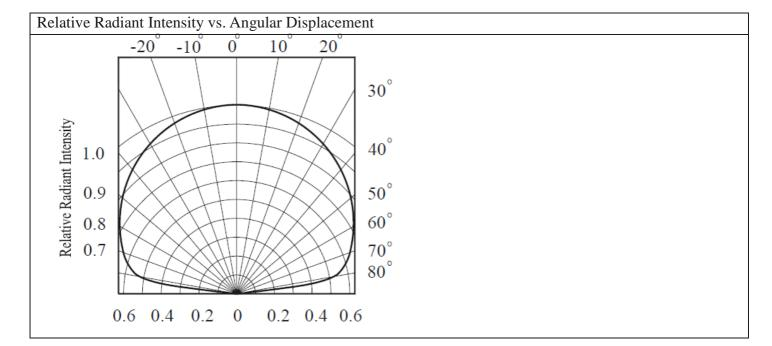
Bin Number	F	G	Н
Min	0.85	1.00	2.00
Max	1.50	2.50	

产品规格咨询热线:梁 SR 18148584520(微信同号) Typical Electrical/Optical/Characteristics Curves for IR



EVERLIGHT

产品规格咨询热线:梁 SR 18148584520(微信同号)



EVERLIGHT

产品规格咨询热线:梁 SR 18148584520(微信同号) Precautions For Use

1. Over-current-proof

Customer must apply resistors for protection, otherwise slight voltage shift will cause big current change

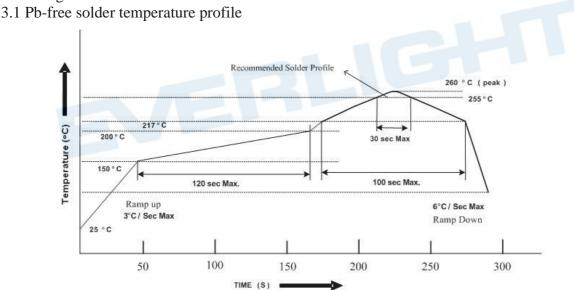
(Burn out will happen).

- 2. Storage
 - 2.1 Do not open moisture proof bag before the products are ready to use.
 - 2.2 Before opening the package, the LEDs should be kept at 30°C or less and 90%RH or less.
 - 2.3 The LEDs should be used within a year.
 - 2.4 After opening the package, the LEDs should be kept at 30°C or less and 60%RH or less.
 - 2.5 The LEDs should be used within 168 hours (7 days) after opening the package

2.6 If the moisture absorbent material (silica gel) has faded away or the LEDs have exceeded the storage time, baking treatment should be performed using the following conditions.

Baking treatment : 60 ± 5 °C for Min. 24 hours.

3. Soldering Condition



- 3.2 Reflow soldering should not be done more than two times.
- 3.3 When soldering, do not put stress on the LEDs during heating.
- 3.4 After soldering, do not warp the circuit board.

产品规格咨询热线:梁 SR 18148584520(微信同号)

4. Soldering Iron

Each terminal is to go to the tip of soldering iron temperature less than 350° C for 3 seconds within once in less than the soldering iron capacity 25W. Leave two seconds and more intervals, and do soldering of each terminal. Be careful because the damage of the product is often started at the time of the hand solder.

5. Repairing

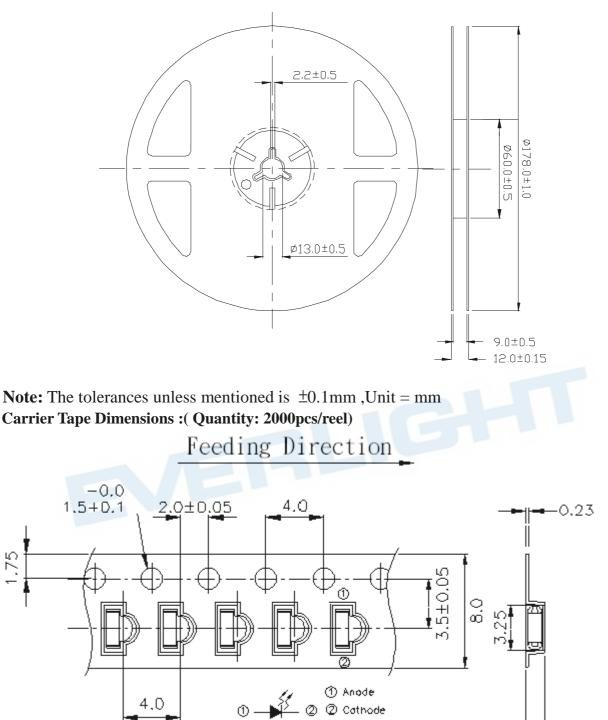
Repair should not be done after the LEDs have been soldered. When repairing is unavoidable, a double-head soldering iron should be used (as below figure). It should be confirmed beforehand whether the characteristics of the LEDs will or will not be damaged by repairing.

1.75

EVERLIGHT

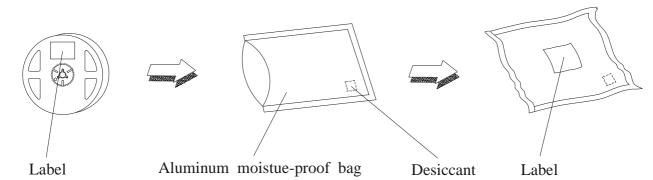
1,27

产品规格咨询热线:梁 SR 18148584520(微信同号) **Package Dimensions**




Note: The tolerances unless mentioned is ± 0.1 mm, Unit = mm

产品规格咨询热线:梁 SR 18148584520(微信同号) Packing Procedure



Label Form Specification



CPN: Customer's Production Number P/N : Production Number QTY: Packing Quantity CAT: Ranks HUE: Peak Wavelength REF: Reference LOT No: Lot Number Production Place: MADE IN XXXXXXX

DISCLAIMER

- 1. EVERLIGHT reserves the right(s) on the adjustment of product material mix for the specification.
- 2. The product meets EVERLIGHT published specification for a period of twelve (12) months from date of shipment.
- 3. The graphs shown in this datasheet are representing typical data only and do not show guaranteed values.
- 4. When using this product, please observe the absolute maximum ratings and the instructions for using outlined in these specification sheets. EVERLIGHT assumes no responsibility for any damage resulting from the use of the product which does not comply with the absolute maximum ratings and the instructions included in these specification sheets.
- 5. These specification sheets include materials protected under copyright of EVERLIGHT. Reproduction in any form is prohibited without obtaining EVERLIGHT's prior consent.
- 6. This product is not intended to be used for military, aircraft, automotive, medical, life sustaining or life saving applications or any other application which can result in human injury or death. Please contact authorized Everlight sales agent for special application request.