# **Surface Mount Fuses** NANO<sup>2®</sup> > Very Fast-Acting Fuse > 451/453 Series

# 451/453 Series Fuse
















#### **Agency Approvals**

AGENCY	AGENCY FILE NUMBER	AMPERE RANGE	
<b>71</b> 2	E10480	6.3A - 20A	
<b>(</b>	29862	0.062A - 15A	
PS	NBK030205-E10480A/B NBK101105-E184655	1A - 5A 6.3A - 15A	
(h)	E10480	0.062A - 5A	

# **Electrical Characteristics for Series**

% of Ampere Rating	Ampere Rating	Opening Time
100%	% 0.062 – 20 4 hours,	
2000/	0.062 – 10	5 sec., Maximum
200%	12 – 20	20 sec., Maximum

# **Description**

The Nano<sup>2®</sup> SMF Fuse is a very small, Wire-in-Air (WIA) square shape surface mount fuse which is very suitable for the secondary side circuit over-current protection applications and is designed for PCB using surface mount technology.

#### **Features**

- Very fast acting
- Small size
- Wide range of current rating available (0.062A to 20A)
- Wide operating temperature range
- Low temperature rerating
- RoHS compliant and Halogen Free

# **Applications**

- Notebook PC
- LCD/PDPTV
- LCD monitor
- LCD/PDP panel
- · LCD backlight inverter
- Portable DVD player
- Power supply
- Networking
- PC server
- · Cooling fan system

- Storage system
- Telecom system
- Wireless basestation
- White goods
- Game console
- Office Automation equipment
- Battery charging circuit protection
- Industrial equipment

# **Additional Information**



Datasheet 451 Series



Datasheet 453 Series



Resources 451 Series



Resources 453 Series



Samples 451 Series



Samples 453 Series

# **Surface Mount Fuses** $NANO^{2@}$ > Very Fast-Acting Fuse > 451/453 Series



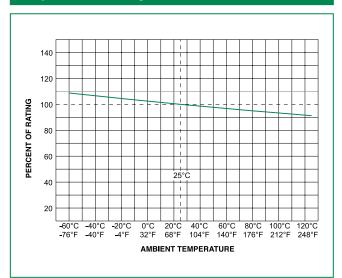
# **Electrical Specifications by Item**

		Max Voltage	Intormustina	Nominal Cold	al Nominal	Agency Approvals			
Rating (A)	Code	Rating (V)	Interrupting Rating	Resistance (Ohms)	sistance   Melting	<i>91</i>	<b>(</b>	PS	(Î)
0.062	.062	125		5.5000	0.00019		Х		Х
0.080	.080	125		4.0500	0.00033		х		Х
0.100	.100	125		3.1000	0.00138		X		Х
0.125	.125	125		1.7000	0.00286		х		Х
0.160	.160	125		1.2157	0.0048		X		Х
0.200	.200	125		0.8372	0.0089		X		Х
0.250	.250	125		0.5765	0.0158		X		Х
0.315	.315	125	50A @125VAC/VDC	0.3918	0.0311		х		Х
0.375	.375	125	300A @32VDC	0.6100	0.0442		X		Х
0.400	.400	125	PSE: 100A @100VAC	0.5600	0.0551		X		Х
0.500	.500	125		0.4200	0.0824		X		Х
0.630	.630	125		0.3050	0.1381		X		Х
0.750	.750	125		0.2450	0.2143		X		Х
0.800	.800	125		0.2120	0.2654		X		Х
1.00	001.	125		0.1530	0.6029		Х	Х	Х
1.25	1.25	125		0.0780	0.664		X	Х	Х
1.50	01.5	125		0.0630	0.853		X	Х	Х
1.60	01.6	125		0.0580	1.060		X	X	Х
2.00	002.	125		0.0367	0.530		X	X	Х
2.50	02.5	125		0.0286	1.029		X	Х	Х
3.00	003.	125	50A @125VAC/VDC 10,000A @75VDC	0.0227	1.650		X	X	X
3.15	3.15	125	300A @32VDC	0.0215	1.920		X	X	X
3.50	03.5	125	PSE: 100A @100VAC	0.0200	2.469		X	X	Х
4.00	004.	125		0.0160	3.152		X	X	Х
5.00	005.	125		0.0125	5.566		X	X	Х
6.30	06.3	125	50A @125VAC/VDC	0.0096	9.170	x	X	X	
7.00	007.	125	400A @32VDC	0.0090	10.32	X	X	X	
8.00	008.	125	PSE: 100A @100VAC	0.0077	20.23	х	X	X	
10.0	010.	125	35A @125 VAC/ 50A @125 VDC 400A @32 VDC PSE: 100A @100VAC	0.0056	26.46	×	x	x	
12.0	012.	65	150A @65VDC	0.0049	47.97	Х	Х	Х	
15.0	015.	65	100A @65VAC	0.0037	97.82	Х	Х	Х	
20.0	020.	65	400A @32VDC	0.00244	154	х			

Notes: - I<sup>2</sup>t calculated at 8ms. - Resistance is measured at 10% of rated current, 25°C



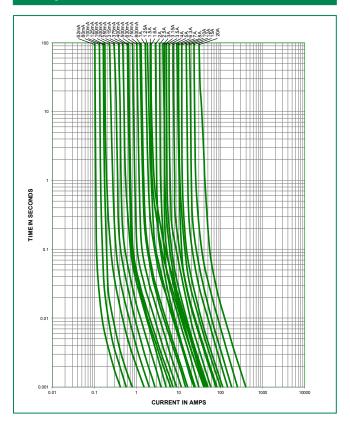
# **Temperature Re-rating Curve**



#### Note:

 Rerating depicted in this curve is in addition to the standard derating of 25% for continuous operation.

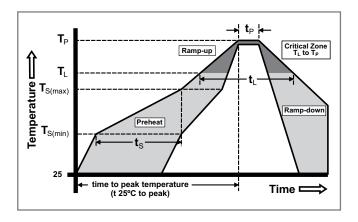
# **Average Time Current Curves**



# **Soldering Parameters**

Reflow Condition		Pb – Free assembly	
	-Temperature Min (T <sub>s(min)</sub> )	150°C	
Pre Heat	-Temperature Max (T <sub>s(max)</sub> )	200°C	
	-Time (Min to Max) (t <sub>s</sub> )	60 – 120 secs	
Average ra	amp up rate (LiquidusTemp k	5°C/second max.	
T <sub>S(max)</sub> to T <sub>L</sub> - Ramp-up Rate		5°C/second max.	
Reflow	-Temperature (T <sub>L</sub> ) (Liquidus)	217°C	
	-Temperature (t <sub>L</sub> )	60 - 90 seconds	
PeakTemperature (T <sub>P</sub> )		260 <sup>+0/–5</sup> °C	
Time within 5°C of actual peak Temperature (t <sub>p</sub> )		20 – 40 seconds	
Ramp-down Rate		5°C/second max.	
Time 25°C to peakTemperature (T <sub>P</sub> )		8 minutes max.	
Do not exceed		260°C	
Ways Cals	lovina Dovomatava	260°C Peak	

	260°C Peak
Wave Soldering Parameters	Temperature,
	10 seconds max.



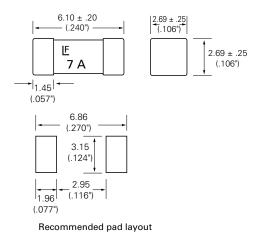


## **Product Characteristics**


	Body: Ceramic		
	Terminations:		
Materials	Gold-Plated Caps / Sn-dipped Silver Plated Caps (451 RoHS/HF series) SnPb Plated Caps (for 451 Non-RoHS series, 375mA-15A)		
	Silver-plated Caps (451MR RoHS ratings below 375mA and 453 RoHS Series)		
Product Marking	Brand, Ampere Rating		
Operating Temperature	–55°C to 125°C		
Moisture Sensitivity Level	Level 1, J-STD-020		
Solderability	MIL-STD-202, Method 208		
Insulation Resistance (after Opening)	MIL-STD-202, Method 302, Test Condition A (10,000 ohms minimum)		

Thermal Shock	MIL-STD-202, Method 107, Test Condition B, 5 cycles, -65°C / +125°C, 15 minutes @ each extreme		
Mechanical Shock	MIL-STD-202, Method 213, Test I: Deenergized. 100G's pk amplitude, sawtooth wave 6ms duration, 3 cycles XYZ+xyz = 18 shocks		
Vibration	MIL-STD-202, Method 201: 0.03" amplitude, 10-55 Hz in 1 min. 2hrs each XYZ=6hrs		
Moisture Resistance	MIL-STD-202, Method 106, 10 cycles		
Salt Spray	MIL-STD-202, Method 101, Test Condition B (48hrs)		
Resistance to Soldering Heat	MIL-STD-202, Method 210, Test condition B (10 sec at 260°C)		

#### **Dimensions**



# Part Numbering System



### NOTE: "L" suffix applies to 451 series only

- 451 series may be ordered as either "RoHS and HF" ("L" suffix) or non-RoHS (no suffix) version.
- 453 series is available only as RoHS compliant version and does not require "L" suffix. Please do not include "L" suffix within 453 series ordering instructions.

# **Packaging**

Packaging Option	Packaging Specification	Quantity	Quantity & Packaging Code
12mm Tape and Reel	EIA RS-481-2 (IEC 286, part 3)	5000	NR
12mm Tape and Reel	EIA RS-481-2 (IEC 286, part 3)	1000	MR