



SURFACE MOUNT SWITCHING DIODE

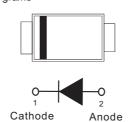
VOLTAGE 90 Volt POWER 200 mW

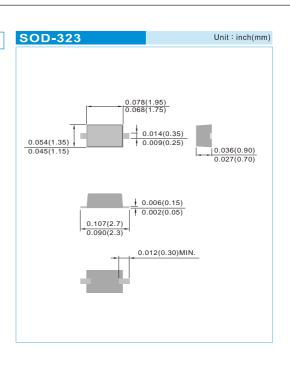
FEATURES

- Small surgace mounting type (SOD-323)
- High Speed (TRR=1.2ns Typ)
- High reliability with surge current handing capability
- Lead free in compliance with EU RoHS 2011/65/EU directive
- Green molding compound as per IEC61249 Std. . (Halogen Free)

MECHANICAL DATA

- Case: SOD-323 plastic
- Terminals: Solderable per MIL-STD-750, Method 2026
- Polarity: Color band denotes cathode end
- Approx Weight: 0.00014 ounces, 0.0041 grams
- Silicon epitaxial planar
- Marking: 355





MAXIMUM RATINGS

PARAMETER	SYMBOL	LIMITS	UNITS
Maximum Recurrent Peak Reverse Voltage	V _{RM}	90	V
Maximum DC Reverse Voltage	V _R	80	V
Maximum Peak Forward Current	I _{FM}	225	mA
Mean Rectifying Current	I _o	100	mA
Surge Current tp=1000ms(1sec)	I _{FSM}	0.5	Α
Operating Junction and Storage Temperature Range	T _J ,T _{STG}	-55 to + 150	°C

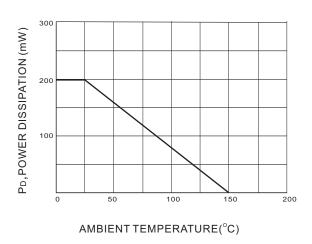
ELECTRICAL CHARACTERISTICS

PARAMETER	SYMBOL	MIN.	TYP.	MAX.	UNITS	CONDITONS
Forward Voltage	VF			1.2	V	IF=100mA
Reverse Current	lR			0.1	μА	V _R =80V
Capacitance Between Terminals	Ст			3	pF	VR=0V,f=1MHz
Reverse Recovery Time	Trr			4	ns	V _R =6V,I _F =10mA,R _L =100Ω

Note: 1. Mounted on min pad conditions using FR-4 PCB



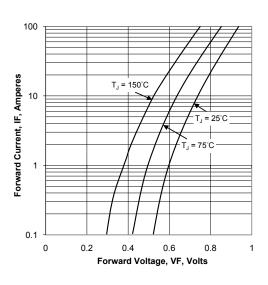




1.0 TJ=125°C TJ=75°C 0.001 0.001 0 20 40 60 80 100 REVERSE VOLTAGE, Volts

FIG. 1 POWER DERATING CURVE

FIG. 2-TYPICAL REVERSE CHARACTERISTICS



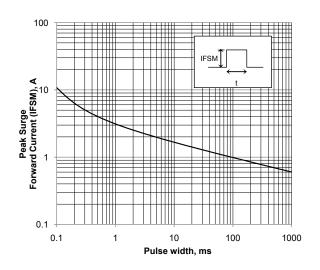


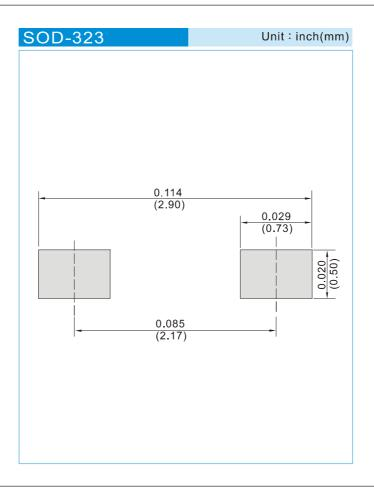
FIG. 3 TYPICAL FORWARD CHARACTERISTIC

FIG.4-SURGE CURRENT





MOUNTING PAD LAYOUT



ORDER INFORMATION

• Packing information

T/R - 12K per 13" plastic Reel

T/R - 5K per 7" plastic Reel





Part No_packing code_Version

1SS355_R1_00001 1SS355_R2_00001

For example : RB500V-40_R2_00001 Part No. Serial number Version code means HF Packing size code means 13" Packing type means T/R

Packing Code XX				Version Code XXXXX			
Packing type	1 st Code	Packing size code	2 nd Code	HF or RoHS	1st Code	2 nd ~5 th Code	
Tape and Ammunition Box (T/B)	Α	N/A	0	HF	0	serial number	
Tape and Reel (T/R)	R	7"	1	RoHS	1	serial number	
Bulk Packing (B/P)	В	13"	2				
Tube Packing (T/P)	Т	26mm	X				
Tape and Reel (Right Oriented) (TRR)	s	52mm	Υ				
Tape and Reel (Left Oriented) (TRL)	L	PANASERT T/B CATHODE UP (PBCU)	U				
FORMING	F	PANASERT T/B CATHODE DOWN (PBCD)	D				





Disclaimer

- Reproducing and modifying information of the document is prohibited without permission from Panjit International Inc..
- Panjit International Inc. reserves the rights to make changes of the content herein the document anytime without notification. Please refer to our website for the latest document
- Panjit International Inc. disclaims any and all liability arising out of the application or use of any product including damages incidentally and consequentially occurred.
- Panjit International Inc. does not assume any and all implied warranties, including warranties
 of fitness for particular purpose, non-infringement and merchantability.
- Applications shown on the herein document are examples of standard use and operation.
 Customers are responsible in comprehending the suitable use in particular applications.
 Panjit International Inc. makes no representation or warranty that such applications will be suitable for the specified use without further testing or modification.
- The products shown herein are not designed and authorized for equipments requiring high level of reliability or relating to human life and for any applications concerning life-saving or life-sustaining, such as medical instruments, transportation equipment, aerospace machinery et cetera. Customers using or selling these products for use in such applications do so at their own risk and agree to fully indemnify Panjit International Inc. for any damages resulting from such improper use or sale.
- Since Panjit uses lot number as the tracking base, please provide the lot number for tracking when complaining.