

# 晶创和立科技

**GL11537** 

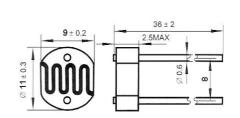
# MINIATURE CADMIUM SULPHIDE PHOTOCONDUCTIVE CELL



### **FEATURES**

- Miniature open frame package
- Epoxy coated
- Moisture resistant
- Spectral response similar to the human eye
- Applications include dusk-dawn lighting control

## LIGHT DEPENDENT RESISTOR



**Dimensions in millimetres** 

# SPECIFICATION AND PERFORMANCE

Model	Vmax (VDC)	Pmax (mW)	Ambient temp(°C)	Spectral peak (nm)	Light Resistance at 10Lux (KΩ)	Resistance	Gamm a value at 100- 10Lux	Response Time (ms)	
								Rise Time	Decay time
GL11537	250	200	-30~+70	540	20-30	5	0.6	30	30

# **Measuring Conditions**

### 1. Light resistance:

Measured at 10 Lux with standard light A (2854K color temperature) and 2hr illumination at 400-600 lux prior to testing.

### 2. Dark Resistance:

Measured 10 senconds after closed 10 lux.

3. Gamma Characteristic:
Between 10 lux ande 100 lux and given by

 $\gamma = Ig(R10/R100)$ R10. R100 Cell resistance at 10 lux and

R10 R100 Cell resistance at 10 lux and 100 lux.

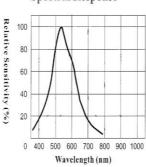
The error of  $\gamma$  is  $\pm$  0.1.

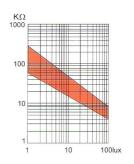
#### 4. Pmax:

### 5. Vmax:

Max. voltage in darkness that may be applied to the cell continuously.







SHENZHEN JINGCHUANGHELI TECHNOLOGY CO., LThttp://www.szjchl.com/

Tel:+86-755-23210829 Fax:+86-755-23210825

E-mail:mk0622@163.com