

# 晶创和立科技

**GL12516** 

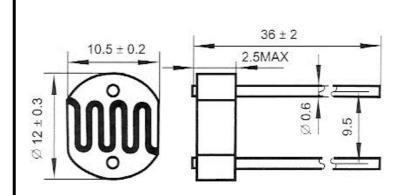
# MINIATURE CADMIUM SULPHIDE PHOTOCONDUCTIVE CELL



## **FEATURES**

- Miniature open frame package
- **Epoxy** coated
- Moisture resistant
- Spectral response similar to the human eye
- Applications include dusk-dawn lighting control

# LIGHT DEPENDENT RESISTOR



**Dimensions in millimetres** 

# SPECIFICATION AND PERFORMANCE

Model	Vmax (VDC)	Pmax (mW)	Ambient temp(°C)	Spectral peak (nm)	Resistance	Dark Resistance (MΩ)	Gamm a value at 100- 10Lux	Response Time (ms)	
								Rise Time	Decay time
GL12516	250	250	-30~+70	540	5-10	0.5	0.8	20	20

# **Measuring Conditions**

#### 1. Light resistance:

Measured at 10 Lux with standard light A (2854K color temperature) and 2hr illumination at 400-600 lux prior to testing.

#### 2. Dark Resistance:

Measured 10 senconds after closed 10 lux.

#### 3. Gamma Characteristic:

Between 10 lux ande 100 lux and given by y = Ig(R10/R100)

R10、R100 Cell resistance at 10 lux and 100

The error of y is  $\pm 0.1$ .

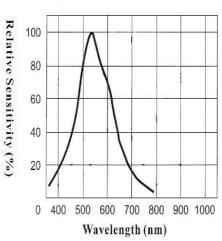
## 4. Pmax:

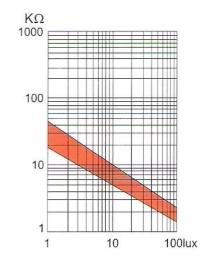
Max. power dissipation at ambient temperature of 25 ℃.

#### 5. Vmax:

Max. voltage in darkness that may be applied to the cell continuously.







SHENZHEN JINGCHUANGHELI TECHNOLOGY CO., L'Http://www.sz.jchl.com E-mail:heli@szjchl.com

Tel:+86-755-23210829 Fax:+86-755-23210825