

Features

- · Fast Switching Speed
- · High Conductance
- · Moisture Sensitivity Level 1
- Epoxy Meets UL 94 V-0 Flammability Rating
- Halogen Free Available Upon Request By Adding Suffix "-HF"
- Lead Free Finish/RoHS Compliant ("P" Suffix Designates RoHS Compliant. See Ordering Information)

Maximum Ratings

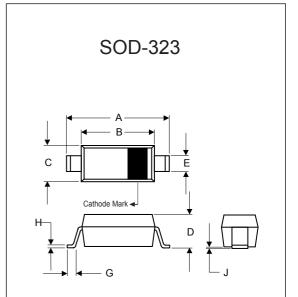
- Operating Junction Temperature Range: -65°C to +150°C
- Storage Temperature Range: -65°C to +150°C
- Thermal Resistance: 625°C/W Junction to Ambient

MCC Part Number		Device Marking		
	1N4448WX	T5		

Parameter	Symbol	Value	
Non-Repetitive Peak Reverse Voltage	V_{RM}	100V	
DC Reverse Voltage	V_R	75V	
Peak Repetitive Reverse Voltage	V_{RRM}	75V	
Working Inverse Voltage	V_{RWM}	75V	
RMS Reverse Voltage	$V_{R(RMS)}$	53V	
Forward Continuous Current (Note 1)	I _{FM}	500mA	
Average Forward Current	I _{F(AV)}	250mA	
Peak Forward Surge Current (t=1s)	ı	2A	
(t=1µs)	I _{FSM}	4A	
Power Dissipation	P_{D}	200mW	

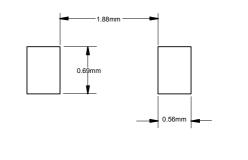
Notes: 1. Valid Provided that Terminals are Kept at Ambient Temperature

200mW High Speed Switching Diode



DIMENSIONS					
DIM	INCHES		MM		NOTE
	MIN	MAX	MIN	MAX	NOTE
Α	0.090	0.107	2.30	2.70	
В	0.063	0.071	1.60	1.80	
С	0.045	0.053	1.15	1.35	
D	0.031	0.045	0.80	1.15	
Е	0.010	0.016	0.25	0.40	
G	0.004	0.018	0.10	0.45	
Н	0.004	0.010	0.10	0.25	
J		0.006		0.15	

Suggested Solder Pad Layout





Electrical Characteristics @ 25°C (Unless Otherwise Specified)

Parameter	Symbol	Conditions	Min.	Тур.	Max.	Units
	V _F	I _F =5mA			0.72	V
Forward Voltage		I _F =10mA			0.855	V
Forward Voltage		I _F =100mA			1	V
		I _F =150mA			1.25	V
	I _R	V _R =20V			25	nA
Devene Coment		V _R =75V			2.5	μA
Reverse Current		V _R =25V, T _J =150°C			30	μA
		V _R =75V, T _J =150°C			50	μA
Junction Capacitance	Сл	$V_R = 0V$, $f = 1MHz$			4	pF
Reverse Recovery Time	t _{rr}	$I_F=I_R=10\text{mA},$ $I_{rr}=0.1\times I_R, R_L=100\Omega$			4	ns

^{*} Pulse Test: Pulse Width 300 µsec, Duty Cycle 2%



Curve Characteristics

Fig. 1 - Typical Instantaneous Forward Characteristics

1000

100

T_A=100°C

100

T_A=25°C

Instantaneous Forward Voltage (V)

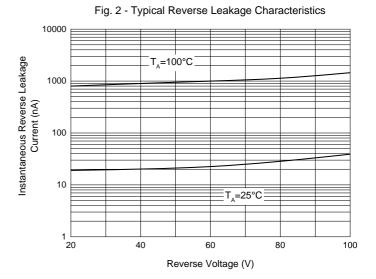


Fig. 3 - Power Derating Curve

250
200
150
150
0 25 50 75 100 125 150

Ambient Temperature (°C)



Ordering Information

Device	Packing
Part Number-TP	Tape&Reel: 3Kpcs/Reel

Note: Adding "-HF" Suffix For Halogen Free, eg. Part Number-TP-HF

IMPORTANT NOTICE

Micro Commercial Components Corp. reserves the right to make changes without further notice to any product herein to make corrections, modifications, enhancements, improvements, or other changes. **Micro Commercial Components Corp**. does not assume any liability arising out of the application or use of any product described herein; neither does it convey any license under its patent rights, nor the rights of others. The user of products in such applications shall assume all risks of such use and will agree to hold **Micro Commercial Components Corp**, and all the companies whose products are represented on our website, harmless against all damages.

LIFE SUPPORT

MCC's products are not authorized for use as critical components in life support devices or systems without the express written approval of Micro Commercial Components Corporation.

CUSTOMER AWARENESS

Counterfeiting of semiconductor parts is a growing problem in the industry. Micro Commercial Components (MCC) is taking strong measures to protect ourselves and our customers from the proliferation of counterfeit parts. MCC strongly encourages customers to purchase MCC parts either directly from MCC or from Authorized MCC Distributors who are listed by country on our web page cited below. Products customers buy either from MCC directly or from Authorized MCC Distributors are genuine parts, have full traceability, meet MCC's quality standards for handling and storage. MCC will not provide any warranty coverage or other assistance for parts bought from Unauthorized Sources. MCC is committed to combat this global problem and encourage our customers to do their part in stopping this practice by buying direct or from authorized distributors.