### Ceramic Capacitors For Smoothing

SMD

#### FEATURES

- Providing capacitance values in the range of electrolytic types and long service life, this product is recommended for highreliability power supply applications.
- Low ESR and excellent frequency characteristics make this capacitor a superior choice for high-frequency and high-density power supplies.

#### APPLICATIONS

DC to DC converters, switching power supplies.

#### PRODUCT IDENTIFICATION

С	3225	X7R	1E	105	Μ	
(1)	(2)	(3)	(4)	(5)	(6)	(7)

#### (1) Series name

#### (2) Dimensions L×W

( )		
3225	3.2×2.5mm	
4532	4.5×3.2mm	
5750	5.7×5.0mm	

#### (3) Capacitance temperature characteristics

Class 2

Temperature characteristics	Capacitance change	Temperature range
X7R	±15%	–55 to +125°C
X5R	±15%	–55 to +85°C
Y5V	+22, -82%	–30 to +85°C

#### (4) Rated voltage Edc

· · /	5	
0J	6.3V	
1A	10V	
1C	16V	
1E	25V	
1H	50V	

C Series

(5) Nominal capacitanceThe capacitance is expressed in three digit codes and in units of pico farads (pF).The first and second digits identify the first and second significant figures of the capacitance.The third digit identifies the multiplier.R designates a decimal point.

105 100000pF[1µF]

#### (6) Capacitance tolerance

· · ·		
к	±10%	
M	±20%	
Z	+80, -20%	

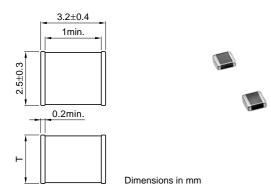
#### (7) Packaging style

Т	Taping (reel)		
В	Bulk		

# **Ceramic Capacitors**

For Smoothing SMD

#### C3225 (EIA:CC1210) TYPE SHAPES AND DIMENSIONS



#### CAPACITANCE RANGES: CLASS 2

#### TEMPERATURE CHARACTERISTICS: X7R(±15%), X5R(±15%) RATED VOLTAGE Edc: 50V

Capacitance (pF)	Tolerance	Thickness (mm)	Part No.	
	<u>±10%</u>	1.6±0.2	C3225X7R1H684K	
680000	±20%	1.6±0.2	C3225X7R1H684M	
1000000	±10%	1.6±0.2	C3225X7R1H105K	
[1µF]	±20%	1.6±0.2	C3225X7R1H105M	
1500000	±10%	2.0±0.2	C3225X7R1H155K	
[1.5µF]	±20%	2.0±0.2	C3225X7R1H155M	
2200000*	<u>±10%</u>	2.5±0.3	C3225X5R1H225K	
[2.5µF]	±20%	2.5±0.3	C3225X5R1H225M	
3300000*	±10%	2.5±0.3	C3225X5R1H335K	
[3.3µF]	±20%	2.5±0.3	C3225X5R1H335M	

\* X5R only

#### RATED VOLTAGE Edc: 25V

Capacitance (pF)	Tolerance	Thickness (mm)	Part No.
3300000	<u>±10%</u>	1.6±0.2	C3225X7R1E335K
[3.3µF]	±20%	1.6±0.2	C3225X7R1E335M
4700000	±10%	2.0±0.2	C3225X7R1E475K
[4.7µF]	±20%	2.0±0.2	C3225X7R1E475M

#### RATED VOLTAGE Edc: 16V

Capacitance (pF)	Tolerance	Thickness (mm)	Part No.
6800000	<u>±10%</u>	2.0±0.2	C3225X5R1C685K
[6.8µF]	±20%	2.0±0.2	C3225X5R1C685M
1000000	±10%	2.0±0.2	C3225X5R1C106K
[10µF]	±20%	2.0±0.2	C3225X5R1C106M

### C Series

#### TEMPERATURE CHARACTERISTICS: X5R(±15%)

RATED VOLTAGE Edc: 10V

Capacitance (pF)	Tolerance	Thickness (mm)	Part No.
15000000 [15μF]	±20%	2.3±0.2	C3225X5R1A156M
22000000 [22μF]	±20%	2.3±0.2	C3225X5R1A226M

#### RATED VOLTAGE Edc: 6.3V

Capacitance (pF)	Tolerance	Thickness (mm)	Part No.
22000000 [22µF]	±20%	2.5±0.3	C3225X5R0J226M
33000000 [33µF]	±20%	2.5±0.3	C3225X5R0J336M
47000000 [47µF]	±20%	2.5±0.3	C3225X5R0J476M

#### TEMPERATURE CHARACTERISTICS: Y5V(+22, -82%)

#### RATED VOLTAGE Edc:50V

Capacitance (pF)	Tolerance	Thickness (mm)	Part No.	
4700000 [4.7µF]	+80, -20%	1.6±0.2	C3225Y5V1H475Z	

#### RATED VOLTAGE Edc:25V

Capacitance (pF)	Tolerance	Thickness (mm)	Part No.
10000000 [10μF]	+80, -20%	1.6±0.2	C3225Y5V1E106Z

#### RATED VOLTAGE Edc:16V

Capacitance (pF)	Tolerance	Thickness (mm)	Part No.
22000000 [22µF]	+80, -20%	2.0±0.2	C3225Y5V1C226Z

#### RATED VOLTAGE Edc:10V

Capacitance (pF)	Tolerance	Thickness (mm)	Part No.
47000000 [47µF]	+80, -20%	2.0±0.2	C3225Y5V1A476Z

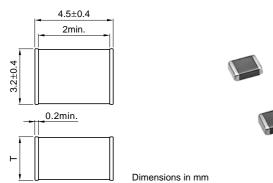
- For more information about products with other capacitance or other data, please contact us.
- Please contact us for the capacitance tolerance  $\pm 10\%$  products over  $10\mu$ F. with temperature characteristics B, X7R and X5R.

• All specifications are subject to change without notice.

# **Ceramic Capacitors**

For Smoothing SMD

# C4532 (EIA:CC1812) TYPE SHAPES AND DIMENSIONS



#### CAPACITANCE RANGES:

#### CLASS 2

# TEMPERATURE CHARACTERISTICS: X7R(±15%), X5R(±15%)

RATED VOLTAGE Edc: 50V

Capacitance (pF)	Tolerance	Thickness (mm)	Part No.
2200000	<u>±10%</u>	1.6±0.2	C4532X7R1H225K
[2.2µF]	±20%	1.6±0.2	C4532X7R1H225M
3300000	±10%	2.0±0.2	C4532X7R1H335K
[3.3µF]	±20%	2.0±0.2	C4532X7R1H335M

#### RATED VOLTAGE Edc: 25V

Capacitance (pF)	Tolerance	Thickness (mm)	Part No.
4700000	±10%	1.6±0.2	C4532X7R1E475K
[4.7µF]	±20%	1.6±0.2	C4532X7R1E475M
6800000	±10%	2.0±0.2	C4532X7R1E685K
[6.8µF]	±20%	2.0±0.2	C4532X7R1E685M
1000000	±10%	2.5±0.3	C4532X7R1E106K
[10µF]	±20%	2.5±0.3	C4532X7R1E106M
15000000 [15µF]	±20%	2.8±0.3	C4532X5R1E156M

#### RATED VOLTAGE Edc: 16V

Capacitance (pF)	Tolerance	Thickness (mm)	Part No.
15000000 [15μF]	±20%	2.5±0.3	C4532X5R1C156M
22000000 [22µF]	±20%	2.5±0.3	C4532X5R1C226M

### C Series

#### TEMPERATURE CHARACTERISTICS: X5R(±15%)

RATED VOLTAGE Edc: 6.3V

Capacitance (pF)	Tolerance	Thickness (mm)	Part No.
47000000 [47µF]	±20%	2.5±0.3	C4532X5R0J476M
68000000 [68µF]	±20%	2.8±0.3	C4532X5R0J686M
100000000 [100µF]	±20%	2.8±0.3	C4532X5R0J107M

#### TEMPERATURE CHARACTERISTICS: Y5V(+22, -82%)

#### RATED VOLTAGE Edc:50V

Capacitance (pF)	Tolerance	Thickness (mm)	Part No.
10000000 [10μF]	+80, -20%	2.0±0.2	C4532Y5V1H106Z

#### RATED VOLTAGE Edc:25V

Capacitance (pF)	Tolerance	Thickness (mm)	Part No.
22000000 [22µF]	+80, -20%	2.0±0.2	C4532Y5V1E226Z

#### RATED VOLTAGE Edc:16V

Capacitance (pF)	Tolerance	Thickness (mm)	Part No.
47000000 [47μF]	+80, -20%	2.5±0.3	C4532Y5V1C476Z

#### RATED VOLTAGE Edc:10V

Capacitance (pF)	Tolerance	Thickness (mm)	Part No.
100000000 [100µF]	+80, -20%	2.5±0.3	C4532Y5V1A107Z

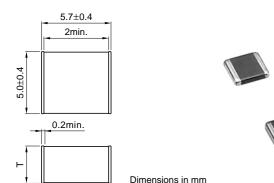
- For more information about products with other capacitance or other data, please contact us.
- Please contact us for the capacitance tolerance ±10% products over 10µF. with temperature characteristics B, X7R and X5R.

• All specifications are subject to change without notice.

# **Ceramic Capacitors**

For Smoothing SMD

#### C5750 (EIA:CC2220) TYPE SHAPES AND DIMENSIONS



#### CAPACITANCE RANGES: CLASS 2 (TEMPERATURE STABLE) TEMPERATURE CHARACTERISTICS: X7R(±15%), X5R(±5%)

#### RATED VOLTAGE Edc: 50V

Capacitance (pF)	Tolerance	Thickness (mm)	Part No.
4700000	±10%	2.0±0.2	C5750X7R1H475K
[4.7µF]	±20%	2.0±0.2	C5750X7R1H475M
6800000	±10%	2.5±0.3	C5750X7R1H685K
[6.8µF]	±20%	2.5±0.3	C5750X7R1H685M
10000000*	±10%	2.3±0.2	C5750X5R1H106K
[10µF]	±20%	2.3±0.2	C5750X5R1H106M
* X5R only			

\* X5R only

#### RATED VOLTAGE Edc: 25V

Capacitance (pF)	Tolerance	Thickness (mm)	Part No.
1000000	<u>±10%</u>	2.0±0.2	C5750X7R1E106K
[10µF]	±20%	2.0±0.2	C5750X7R1E106M
15000000 [15µF]	±20%	2.3±0.2	C5750X7R1E156M
22000000 [22µF]	±20%	2.5±0.3	C5750X7R1E226M

### C Series

#### **TEMPERATURE CHARACTERISTICS: X5R(±15%)**

RATED VOLTAGE Edc: 16V

Capacitance (pF)	Tolerance	Thickness (mm)	Part No.
33000000 [33µF]	±20%	2.0±0.2	C5750X5R1C336M
47000000 [47µF]	±20%	2.3±0.2	C5750X5R1C476M

#### RATED VOLTAGE Edc: 10V

Capacitance (pF)	Tolerance	Thickness (mm)	Part No.
68000000 [68µF]	±20%	2.3±0.2	C5750X5R1A686M

#### RATED VOLTAGE Edc: 6.3V

Capacitance (pF)	Tolerance	Thickness (mm)	Part No.
100000000 [100μF]	±20%	2.8±0.3	C5750X5R0J107M

#### TEMPERATURE CHARACTERISTICS: Y5V(+22, -82%)

#### RATED VOLTAGE Edc:50V

Capacitance (pF)	Tolerance	Thickness (mm)	Part No.
22000000 [22µF]	+80, -20%	2.0±0.2	C5750Y5V1H226Z

#### RATED VOLTAGE Edc:25V

Capacitance (pF)	Tolerance	Thickness (mm)	Part No.
47000000 [47μF]	+80, -20%	2.0±0.2	C5750Y5V1E476Z

#### RATED VOLTAGE Edc:16V

Capacitance (pF)	Tolerance	Thickness (mm)	Part No.
100000000 [100µF]	+80, -20%	2.5±0.3	C5750Y5V1C107Z

• For more information about products with other capacitance or other data, please contact us.

• Please contact us for the capacitance tolerance  $\pm 10\%$  products over  $10\mu F$  . with temperature characteristics B, X7R and X5R.

• All specifications are subject to change without notice.