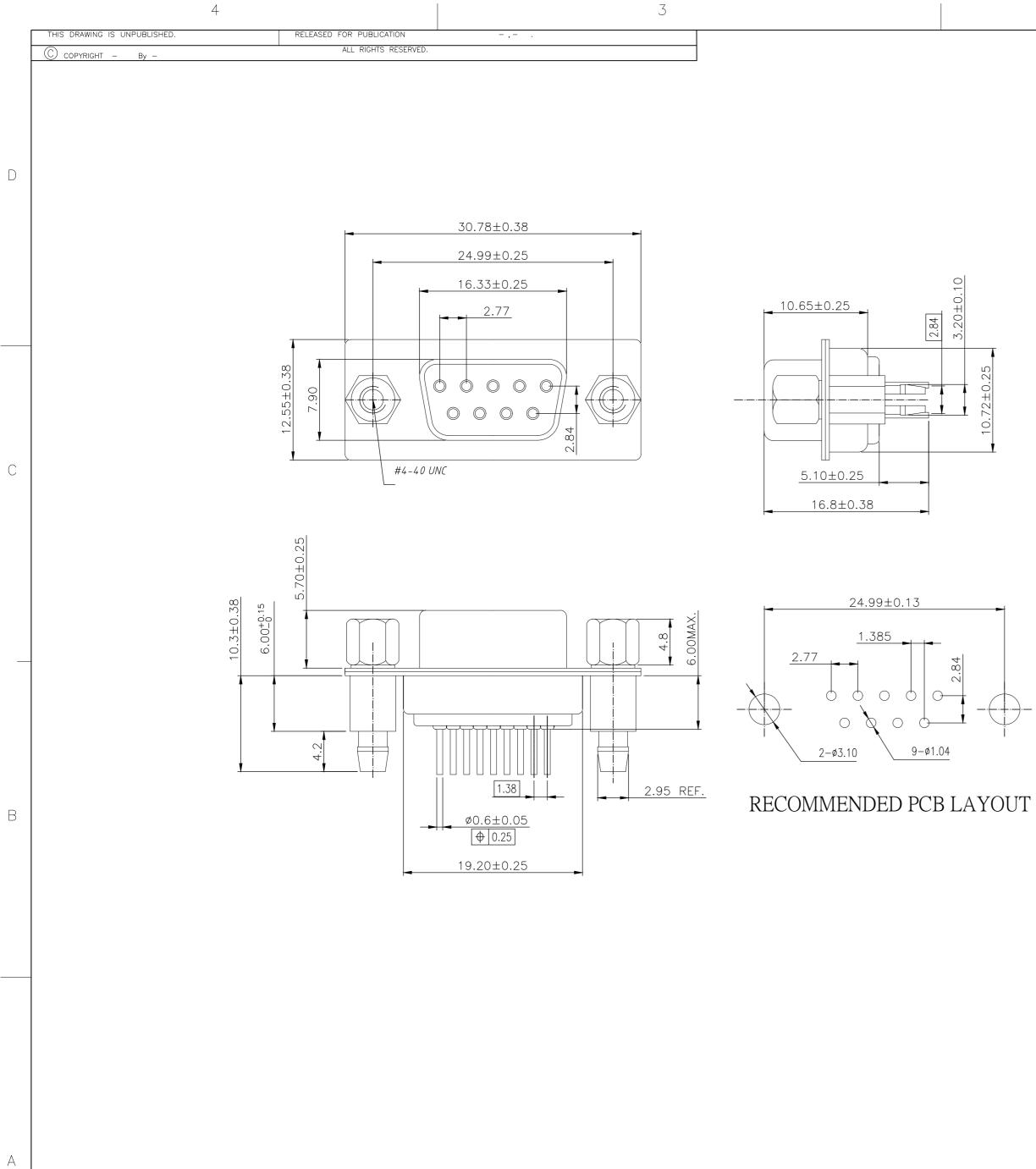


1471-9 (1/15)

2					1			
	P LT	R		REVISIO			DATE DWN	APVD
	E	REVIS	ED PER ECO)-18-0018	82	1	13FEB2018 AP	DG
NOTE: 1. MATERIAL: HOUSING: PBT V CONTACTS: PHO				94 V-0), BLACH	(COL(DR	D
SHELL:STEEL. SCREW:BRASS. SCREW LOCK:BF	RASS							
SCREW TORQUE	E:5kgi	f–cm	MAX.					
2. FINISH: CONTACTS: GOL	_D PL	ATEC	on coi	NTACI	ΓAREA,			
0.375µm 2.54µm UNDERPL FRONT SHELL: 2 REAR SHELL: 1.2 2	η [1 [1] ΑΤΕΕ 2.54μ 27μπ 54μ	5µ″ 00µ″ 1.27, [1 [50µ m [100	MIN. 1 , WITH um [50 00µ"] ;''] MIN)µ''] MI	MATTE HENTI D <i>µ"</i>]] MIN. NICKEI N BRIC	E TIN ON RE CONT MIN. NIC NICKEL L UNDEF GHT TIN	N SOLE TACT KEL. PLATE RPLAT PLAT	ED. E.	C
SCREW LOCK: 1. BOARDLOCK: 1.2	/		/					
					e tin pl		L .	
3. WAVE SOLDER 109-202, CONDI			TO 265°	°CPEF	R TE TES	st spi	EC.	g 2301838
			9w [& 4-40 inser	ts 15u'' gold	d 2301838-1 TE PART	
СНК	H PAI	06FEB20		-		TE Ca	onnectivity	A
mm O PLC ± - PRODUCT PRODUCT		06FEB20	17 NAME		D-SUB 9P SKT CO			
)8-13 TION SPEC	0013		E CODE DRAW		_	RESTRICT	ED TO
MATERIAL FINISH WEIGHT))RAWING	A2 00)779 C ₌	■2301838 scale	8 1:1 ^{Sheet}	T 1 OF 4 REV	E



1471-9 (1/15)

2			1			
			REVISIONS			
-	Р	LTR	DESCRIPTION	DATE	DWN	APVD
		_	SEE SHEET 1	_	_	—
			·			

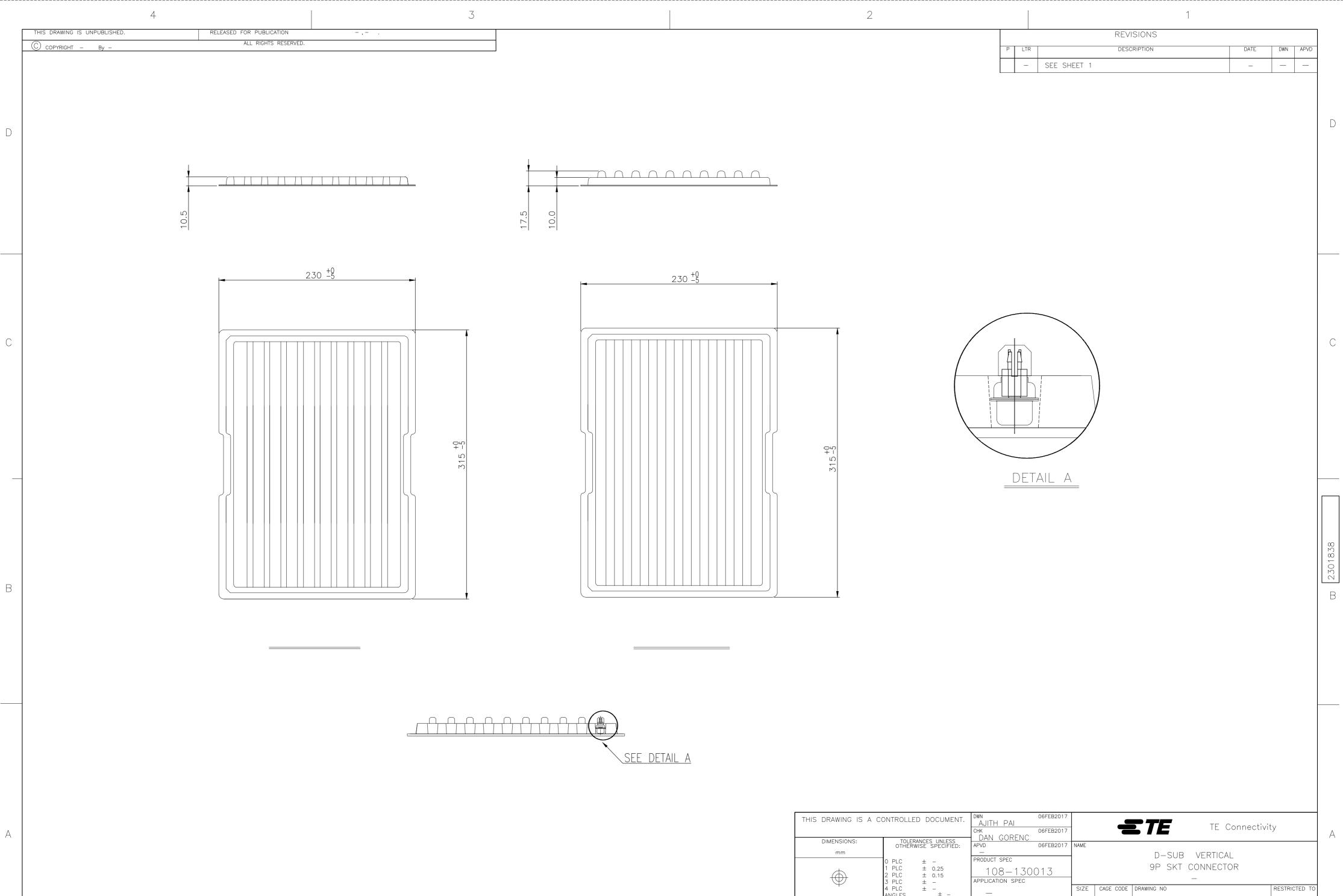
D

С

g 2301838

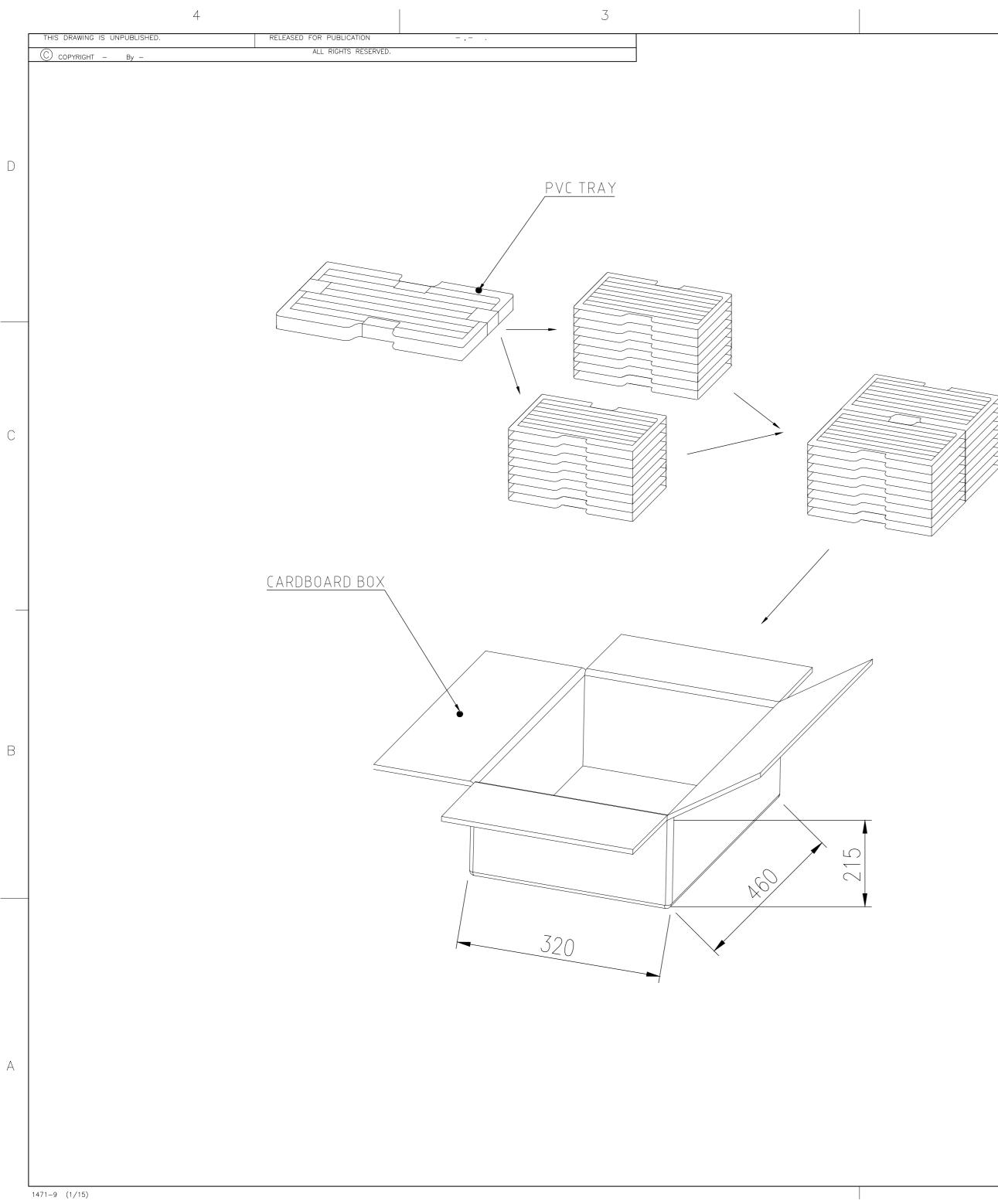
А

					9w D skt W	/ B/L & 4-4	0 s/lock 15u'	' gold	230	1838-2
			Γ			DESCRIPT	ION		TE F	PART NO
THIS DRAWING IS A C	ONTROLLED DOCUMENT.	AJITH PAI	6FEB2017 6FEB2017		ł	E TE	' T	E Conn	ectivity	/
DIMENSIONS:	TOLERANCES UNLESS OTHERWISE SPECIFIED:		6FEB2017	NAME						
mm		-				D-S	SUB VERT	ICAL		
\bigcirc	0 PLC ± - 1 PLC ± 0.25 2 PLC ± 0.15 3 PLC ± -	PRODUCT SPEC 108-13001 APPLICATION SPEC	13			9P S	KT CONNE —	ECTOR		
т	4 PLC ± - ANGLES ± -	_		SIZE	CAGE CODE	DRAWING NO				RESTRICTED TO
MATERIAL	FINISH	WEIGHT O	/	A2	00779	C- 230	1838			—
_		CUSTOMER DRAV	VING				scale 1:1	SHEET	2 OF 4	REV



MATERIAL

)-	1 PLC ± 0.25 2 PLC ± 0.15 3 PLC ± -		108-	9P SKT CONNECTOR 								
	4 PLC ANGLES	±	- ± -	_		SIZE	CAGE CODE	DRAWING NO				RESTRICTED
	FINISH	_		WEIGHT	0	A2	00779	C- 23	01838			
				CUSTOME	R DRAWING				SCALE 1 · 1	SHEET	3 OF∠	1 REV



2			1			
			REVISIONS			
	Р	LTR	DESCRIPTION	DATE	DWN	APVD
		_	SEE SHEET 1	—	_	—

D

С

2301838

В

А

		16.9		14	4.400	90	20	1800	2301838-2
			14.279	1	1.700	90	20	1800	2301838-1
			GROSS WEIGHT (Kg)		WEIGHT (Kg)	PCS/TRAY	TRAYS /CARTON	QUANTITY PCS	PART NUMBER
THIS DRAWING IS A CO	ONTROLLED DOCUMENT.	DWN AJITH PAI	06FEB2017 06FEB2017		-	ETE	Т	E Connecti	vity
DIMENSIONS:	TOLERANCES UNLESS OTHERWISE SPECIFIED:	DAN GORENC		NAME					
mm	0 PLC ± - 1 PLC ± 0.25 2 PLC ± 0.15 3 PLC ± -	PRODUCT SPEC 108-13 APPLICATION SPEC	0013			D-S 9P S	UB VERT KT CONNE –		
MATERIAL	4 PLC ± – ANGLES ± – FINISH),		cage code	drawing no	1838		RESTRICTED TO
_		CUSTOMER D	RAWING				scale 1:1	SHEET 4 C	F 4 REV E