

TVS/ESD Arrays

RLST23AxxxC Series





Features

- 350 Watts peak pulse power (tp = 8/20µs)
- Two devices protect two high-speed line pairs
- Low leakage current
- Low operating and clamping voltages
- Solid-state EPD TVS process technology
- Transient protection for high speed data lines to IEC 61000-4-2 (ESD) ± 15 kV (air), ± 8 kV (contact) IEC 61000-4-4 (EFT) 40A (5/50ns) IEC 61000-4-5 (Lightning) 24A (8/20 μ s)



Mechanical Characteristics

- JEDEC SOT-23 Package
- Molding Compound Flammability Rating: UL 94V-0
- Weight 8.0 Milligrams (Approximate)
- Quantity Per Reel: 3,000pcs
- Reel Size : 7 inchLead Finish : Lead Free

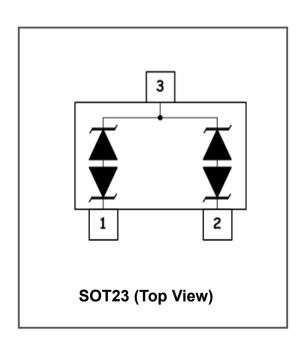
Applications

- Cellular Handsets and Accessories
- Portable Electronics
- Industrial Controls
- Set-Top Box
- · Servers, Notebook, and Desktop PC

Life Support Note

- Not Intended for Use in Life Support or Life Saving Applications
- The products shown herein are not designed for use in life sustaining or life saving applications unless otherwise expressly indicated

Pinout and Functional Block Diagram





Absolute Maximum Rating

Rating	Symbol	Value	Units
Peak Pulse Power (tp =8/20µs)	Ppk	350	Watts
Lead Soldering Temperature	TL	260 (10 sec.)	°C
Operating Temperature	Tj	-55 to +150	°C
Storage Temperature	T _{STG}	-55 to +150	°C

Electrical Characteristics Per Lin (@ 25°C Unless Otherwise Specified)

	Peak Power Dissipation @8/20µS Pppm	Reverse Stand-Off Voltage	Peak Pulse Voltage @8/20µS	Peak Pulse Current @8/20µS	Reverse Leakage @Vrwm	Maximum Capacitance @1MHZ
Type Number		V _{rwm}	V-@IDD	IPP	IR@Vrwm	Со
		Max	Vc@IPP		Max	Max
	W	V	V	А	μΑ	pF
RLST23A032C	350	3.3	7	20	40	300
RLST23A052C	350	5	9.8	17	10	120
RLST23A082C	350	8	13.4	12	1	75
RLST23A122C	350	12	19	11	1	60
RLST23A152C	350	15	24	10	1	60
RLST23A182C	350	18	29	9	1	55
RLST23A242C	350	24	43	7	1	40
RLST23A362C	400	36	60	5	1	30



Typical Characteristics

Fig1. 8/20 s Pulse Waveform

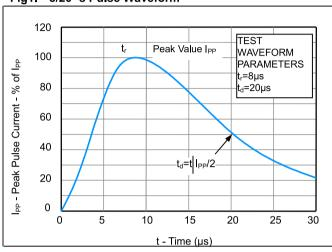


Fig3. ESD Clamping (+8KV Contac per IEC61000-4-2)

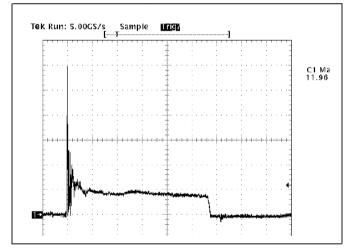


Fig2. ESD Pulse Waveform (according to IEC 61000-4-2)

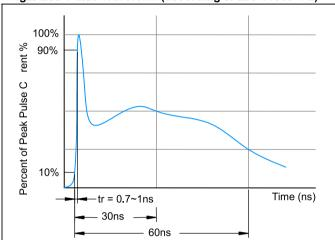
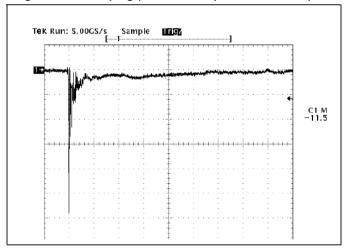
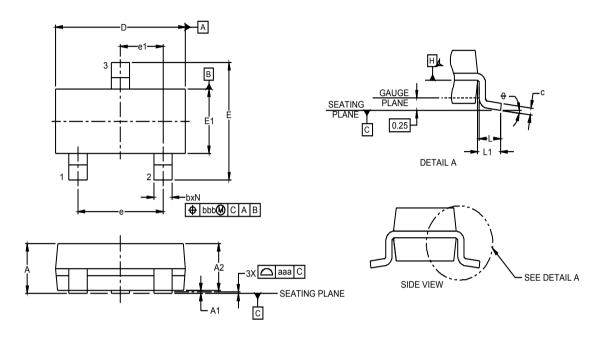


Fig4. ESD Clamping (-8KV Contac per IEC61000-4-2)





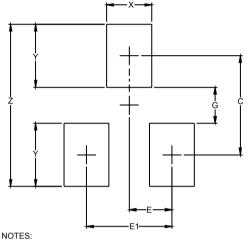
Package dimension SOT-23



Dimensions						
DIM	Inches		Millimeters			
DIM	Min	Nom	Max	Min	Nom	Max
А	.035	-	.044	0.89	-	1.12
A1	-	-	.004	0.01	-	0.10
A2	.035	.037	.040	0.01	-	0.10
b	.012	-	.020	0.30	-	0.51
С	.003	-	.007	0.08	-	0.18
D	.110	.114	.120	2.80	2.90	3.04
Е	.082	.093	.104	2.10	2.37	2.64
E1	0.47	.051	.055	1.20	1.30	1.40
е		.075			1.90 BCS	
e1		.037			0.95 BCS	
L	.015	.020	.024	0.40	0.50	0.60
L1		.022			(0.55)	
N		3			3	



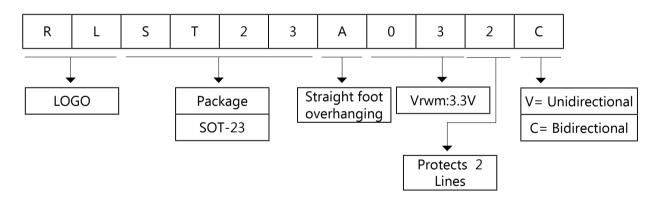
Recommended soldering footprint



DIMENSIONS				
DIM	INCHES	MILLIMETERS		
С	(.087)	(2.20)		
E	.037	0.95		
E1	.075	1.90		
G	.031	0.80		
Χ	.039	1.00		
Υ	.055	1.40		
Z	.141	3.60		

- 1. THIS LAND PATTERN IS FOR REFERENCE PURPOSES ONLY CONSULT YOUR MANUFACTURING GROUP TO ENSURE YOUR COMPANY'S MANUFACTURING GUIDELINES ARE MET.
- 2. REFERENCE IPC-SM-782A.

Part Number Code



Ordering Information

Part Number	Package	Min. Order Qty.
RLST23AxxxC	SOT-23	3000pcs





RuiLongYuan Electronics Co., Ltd.

- Reproducing and modifying information of the document is prohibited without permission from Ruilongyuan International Inc.
- Ruilongyuan International Inc. reserves the rights to make changes of the content herein the document anytime without notification. Please refer to our website for the latest document.
- Ruilongyuan International Inc. disclaims any and all liability arising out of the application or use of any product including damages incidentally and consequentially occurred.
- Ruilongyuan International Inc. does not assume any and all implied warranties, including warranties of fitness for particular purpose, non-infringement and merchantability.
- Applications shown on the herein document are examples of standard use and operation. Customers are responsible
 in comprehending the suitable use in particular applications. Ruilongyuan International Inc. makes no representation or
 warranty that such applications will be suitable for the specified use without further testing or modification.
- The products shown herein are not designed and authorized for equipments requiring high level of reliability or relating to human life and for any applications concerning life-saving or life-sustaining, such as medical instruments, transportation equipment, aerospace machinery et cetera. Customers using or selling these products for use in such applications do so at their own risk and agree to fullyindemnify Ruilongyuan International Inc. for any damages resulting from such improper use or sale.

Tel: +86-755-8290 8296 Fax: +86-755-8290 8002 E-mail: jack@ruilon.com

