| CUSTOMER: | DATE: |
|-----------|-------|
| | |

APPROVAL SPECIFICATION

| PRODUCT NAME: | SMD power inductor |
|----------------|--------------------|
| YOUR PART NO.: | |
| OUR PART NO.: | MPIT6028-series |

| RECEPTION | | | | |
|--------------------------------------|------|------|--|--|
| THE SPECIFICATION HAS BEEN ACCEPTED. | | | | |
| | | | | |
| DATE: COMPANY: | | | | |
| CFMD | CHKD | RCVD | | |
| | | | | |

MANUFACTURING NAME

深圳市麦捷微电子科技股份有限公司

SHENZHEN MICROGATE TECHNOLOGY CO., LTD

Address: Yuxing road, Golf Street, Guanlan Town

Bao' an District Shenzhen P.R.C

Postcode:518110

TEL: 86-755-28085000 FAX: 86-755-28085605

| CFMD. | СНКД. | DSGD. |
|-------|-------|-------|
| 胡潞乐 | 王玉生 | 刘维 |

SHENZHEN MICROGATE TECHNOLOGY CO.,LTD.

Add: Yuxing Road, Golf Street, Guanlan Town, Bao'an District, Shenzhen

1. Scope

This specification applies to the MPIT series of SMD power inductors.

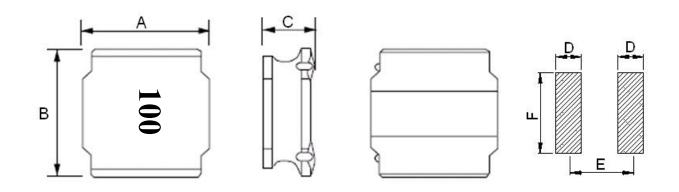
2. Product Identification

$$\frac{\mathsf{MPIT}}{\textcircled{1}} \qquad \frac{6028}{\textcircled{2}} - \qquad \frac{100}{\textcircled{3}} \quad \frac{\mathsf{M}}{\textcircled{4}} \quad - \quad \underline{\mathsf{LF}}$$

- 1 Series name
- 2 Product dimensions
- ③ Inductance Value: (6R3:6.3uH 100: 10uH; 101:100uH)
- 4 Inductance Tolerance: (K:10%; M:20%; N:30%)
- ⑤ Lead free products

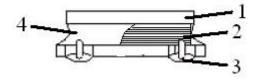
3. Construction

3.1 Shape and dimensions



| Dimensions in mm | | | | | |
|--|--|--|--|--|--|
| Model A B C D E F | | | | | |
| MPIT6028 6.0±0.3 6.0±0.3 3.0 Max. 1.6 ref. 4.7 ref. 5.7 ref. | | | | | |

3.2 Material List



| No. | Item | Material |
|-----|---------|----------------------|
| 1 | DR Core | Ferrite |
| 2 | Wire | Enameled Copper Wire |
| 3 | Solder | Sn99.7-Cu0.3 |
| 4 | Epoxy | Epoxy Adhesive |

4. Testing Conditions

Unless otherwise specified

Temperature : Ordinary Temperature ($5 \text{ to } 35^{\circ}\text{C}$) Humidity : Ordinary Humidity (25 to 85% RH)

Atmospheric Pressure : 86 to 106 kPa

In case of doubt Temperature : $20\pm2\,^{\circ}\text{C}$ Humidity : 60 to 75% RH

Atmospheric Pressure : 86 to 106 kPa

5. Electrical Characteristics And Test Instruments

Operating temperature:-40~85°C

Storage temperature and Humidity Range: -40~125°C & 30% to 70%

| Microgate Part No. | Customer Part No. | Inductance (uH) | DCR (mΩ)max | Isat (A) max | Irms (A) max |
|--------------------|-------------------|-----------------|----------------|-----------------|-----------------|
| MPIT6028-0R9N-LF | | 0.9±30% | 16.9 | 6.6 | 4.6 |
| MPIT6028-1R5N-LF | | 1.5±30% | 20.8 | 5.0 | 4.2 |
| MPIT6028-2R2N-LF | | 2.2±30% | 26 | 4.2 | 3.7 |
| MPIT6028-3R0N-LF | | 3.0±30% | 29.9 | 3.6 | 3.4 |
| MPIT6028-4R7M-LF | | 4.7±20% | 40.3 | 2.7 | 3.0 |
| MPIT6028-6R8M-LF | | 6.8±20% | 54.7 | 2.2 | 2.5 |
| MPIT6028-100M-LF | | 10±20% | 84.5 | 1.9 | 1.9 |
| MPIT6028-150M-LF | | 15±20% | 123.5 | 1.6 | 1.8 |
| MPIT6028-220M-LF | | 22±20% | 175.5 | 1.3 | 1.4 |
| MPIT6028-330M-LF | | 33±20% | 286 | 1.1 | 1.1 |
| MPIT6028-470M-LF | | 47±20% | 390 | 0.95 | 0.92 |
| MPIT6028-680M-LF | | 68±20% | 546 | 0.76 | 0.77 |
| MPIT6028-101M-LF | | 100±20% | 780 | 0.62 | 0.66 |

^{*} CHROMA 3302 meter for L adn DCR.

The part must be allowed high temperature : 125°C

Add: Yuxing Road, Golf Street, Guanlan Town, Bao'an District, Shenzhen

^{*} CHROMA 3302 and 1320 meter for IDC.

^{*} L test condition: 100KHz/1V.

^{*} IDC: $|L0A-L3.0A|/L0A \le 30\%$ and temperature rise: Irms = 2.5A $\triangle T \le 40^{\circ}C$

6. Reliability and Test Condition

| Item | Specifications | Test Method/Condition |
|---------------------------------|---|---|
| Operating temperature range | –25°C ~+85°C | Including tempeature rise due to self-generated heat |
| Terminal strength-pull test | Terminal shall not be loosened or ruptured | A 5N. load shall be applied to both terminals in the axis direction for 60 sec. |
| Solderability test | The terminal shall be at least 90% covered with solder. | After fluxing, Inductor shall be dipped in a melted solder bath at 230±5 ℃ for 5 seconds. |
| Resistance to solvent test | There shall be no case deformation change in appearance obliteration of marking. | MIL-STD-105E II |
| Vibration test (low frequency) | 1.Inductors shall be no | 1.Amplitude:1.5mm. 2.Frequency:10~55~10Hz/min. 3.Direction:X.Y.Z. 4.Duration:2 hrs/X.Y.Z. |
| Shock test | evidence of electrical and mechanical damage. 2.Inductance shall not chance more than=5%. | Inductors shall be dropped 10from a height of 1m onto 3cm wooden board. |
| Resistance to soldering heat | 3.Q shall not change more than=20% | Temp:260±5°C,Time:10±1sec |
| High temperature load life test | There shall be no evidence of | 1. temp:85±2℃. 2. time: 1000±12 hours. 3. load: allowed DC current. |
| Humidity load life | Short or open circuiting. | 1. temp: 40±2℃. 2. R.H: 90-95%. 3. time: 1000±12 hours. 4. load: allowed DC current. |

Add: Yuxing Road, Golf Street, Guanlan Town, Bao'an District, Shenzhen

| Item | Required Characteristics | Test Method/Condition |
|-------------------------------|---|--|
| Temperature characteristic | | –25℃ ~ +85℃ |
| Humidity test | | 1. Temp:40±2℃. 2. R.H:90-95%. 3. Time:96±2 hours. |
| Cold test | 1. Inductors shall be no evidence of electrical and mechanical danage 2. Inductance shall not change more than±5%. | 1. Temp:-40±2°C. 2. Time:96±2 hours. |
| Thermal shock test | 3. Q shall not change more than ±30%. | room temp - 40±2°C 15mins 30mins room temp 85±2°C →15mins 30mins total:5 |
| Dry heat test | | 1. temp:85±2°C 2. time: 96±2 hours |

Add: Yuxing Road, Golf Street, Guanlan Town, Bao'an District, Shenzhen

7. Recommended Soldering Conditions

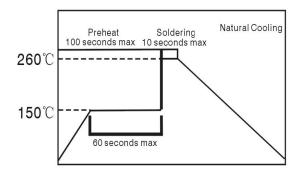
Product can be applied to flow and reflow soldering.

(1) Flux, Solder

- ① Use rosin-based flux. Don't use highly acidic flux with halide content exceeding 0.2wt% (chlorine conversion value).
 - ② Use Sn solder.

(2) Flow soldering conditions

- ① Pre-heating should be in such a way that the temperature difference between solder and product surface is limited to 150°C max. Cooling into solvent after soldering also should be in such a way that temperature difference is limited to 100°C max. Unwrought pre-heating may cause cracks on the product, resulting in the deterioration of products quality.
- ② Standard soldering profile.



| Pre-heating | 150°C,1 minute min |
|-------------|----------------------|
| Peak | 260°C,10 seconds max |

Postcode: 518110

(3)Reflow soldering conditions

| Profile Feature | | Lead-Free Assembly |
|--------------------------------------|-----------------------------|--------------------|
| Average Ram | p-Up Rate (Ts max. to Tp) | 3°C C/second max. |
| | - Temperature Min (Ts min.) | 150 ℃ |
| Preheat | Temperature Max (Ts max.) | 200 ℃ |
| | - Time (ts min to ts max.) | 60-180 seconds |
| Time maintained | - Temperature (TL) | 217 °C |
| above | - Time (tL) | 60-150 seconds |
| Peak/Classification Temperature (Tp) | | 260 °C |
| Peak/Classification Time (Tp) | | 3-4 seconds |
| Time within 5 °C of actual Peak | | 20-40 seconds |
| Temperature (tp) | | 20-40 seconds |
| F | Ramp-Down Rate | 6°C/second max. |
| Time 25 | °C to Peak Temperature | 8 minutes max. |

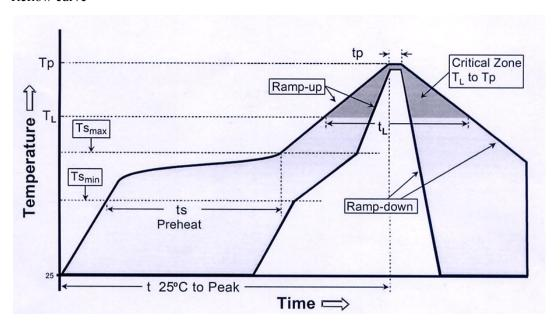
Note 1: All temperatures refer to topside of the package, measured on the package body surface.

6

Add: Yuxing Road, Golf Street, Guanlan Town, Bao'an District, Shenzhen

Tel: +86-755-28085000 Fax: +86-755-28085605

Reflow curve



(4) The method on Re-work with using the iron:

The following conditions must be strictly followed when using a soldering iron

| Pre-heating | 150°C, 1 minute |
|-----------------------|-----------------|
| Tip temperature | 280°C max |
| Soldering iron output | 20w max |
| End of soldering iron | Ф1mm max |
| Soldering time | 3 seconds max |

8. Cleaning Conditions

Products shall be cleaned on the following conditions.

- (1) Cleaning temperature shall be limited to 60°C max.(40°C max for fluoride and alcohol type cleaner.)
- (2) Ultrasonic cleaning shall comply with the following conditions with avoiding the resonance phenomenon at the mounted products and P.C.B.

Power : 20W/t max Frequency: below 40 kHz Time : 5 minutes max

- (3) Cleaner
 - a) Alternative cleaner Isopropyl alcohol (IPA)

HCFC-225

Postcode: 518110

b) Aqueous agent

Surface Active Agent Type (CLEANTHROUGH 750H)
Hydrocarbon Type (TECHNOCLEANER 335)
Higher Alcohol Type (PINE ALPHA ST-100S)
Alkali Saponification Type (*AQUACLEANER 240)

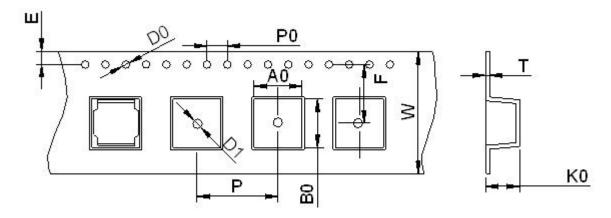
- (4) Thee shall be no residual flux and residual cleaner after cleaning. In the case of using aqueous agent, products shall be dried completely after rinse with de-ionized water in order to remove the cleaner.
- (5) Other cleaning Please contact us.

7

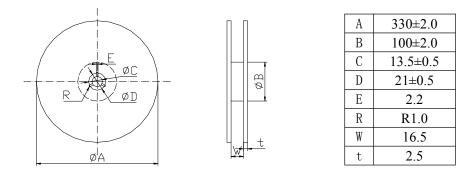
Add: Yuxing Road, Golf Street, Guanlan Town, Bao'an District, Shenzhen

Tel: +86-755-28085000 Fax: +86-755-28085605

9. Package Information (Unit: mm)



| 16.0±0.3 | 6.4±0.10 | 6.4±0.10 | 4.80±0.10 | 1 | 1.75±0.10 | 7.5±0.10 | 12.0±0.10 | 4.00±0.10 | 1.50±0.10 | 1.50±0.30 | 0.35±0.05 |
|----------|----------|----------|-----------|------------|-----------|----------|-----------|-----------|-----------|-----------|-----------|
| W | A0 | В0 | K0 | K 1 | Е | F | Р | P0 | D0 | D1 | Т |

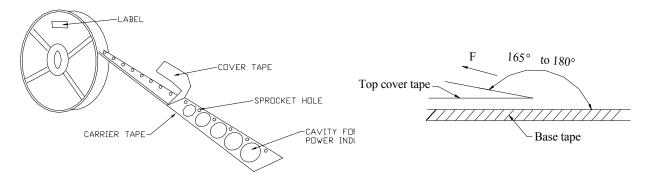


Packing quantity: 2000pcs/rell

9.1 Peeling strength of cover tape:

The force tearing off cover tape is 30 to60 grams in the arrow direction under the following conditions.

| Room Temp. $(^{\circ}C)$ | Room Humidity (%) | Room aim (hpa) | Peel Speed Mm/min | | |
|--------------------------|-------------------|----------------|-------------------|--|--|
| 5-35 | 45-85 | 860-1060 | 300 | | |



SHENZHEN MICROGATE TECHNOLOGY CO.,LTD.

Add: Yuxing Road, Golf Street, Guanlan Town, Bao'an District, Shenzhen

10. Products Storage

(1) Storage period

Products which inspected in MICROGATE over 6 months ago should be examined and used, which can be confirmed with inspection No. marked on the container. Solderability should be checked if this period is exceeded.

(2) Storage conditions

Products should be storage in the warehouse on the following conditions:

Temperature: -10 ~+ 40°C

Humidity : Less than 80% relative and humidity

No rapid change on temperature and humidity

- (3) Don't keep products in corrosive gases such as sulfur, chlorine gas or acid, or it may cause oxidization of electrode, resulting in poor solderability.
- (4) Products should be storage on the palette for the prevention of the influence from humidity, dust and so on
- (5) Products should be storage in the warehouse without heat shock, vibration, direct sunlight and so on.
- (6) Products should be storage under the airtight packaged condition.