

晶创和立科技

GL48539

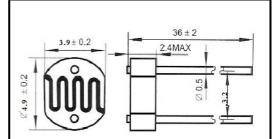
MINIATURE CADMIUM SULPHIDE PHOTOCONDUCTIVE CELL



FEATURES

- Miniature open frame package
- Epoxy coated
- Moisture resistant
- Spectral response similar to the human eye
- Applications include dusk-dawn lighting control

LIGHT DEPENDENT RESISTOR



Dimensions in millimetres

SPECIFICATION AND PERFORMANCE

	Model	Vmax (VDC)	Pmax (mW)	Ambient temp(°C)	Spectral peak (nm)	Light Resistance at 10Lux (KΩ)	Dark Resistance (MΩ)	Gamm a value at 100- 10Lux	Response Time (ms)	
									Rise Time	Decay time
ĺ	GL48539	150	90	-30~+70	540	30-90K	10	0.7	30	30

Measuring Conditions

1. Light resistance:

Measured at 10 Lux with standard light A (2854K color temperature) and 2hr illumination at 400-600 lux prior to testing.

2. Dark Resistance:

Measured 10 senconds after closed 10 lux.

3. Gamma Characteristic:

Between 10 lux ande 100 lux and given by $\gamma = \lg(R10/R100)$

R10 R100 Cell resistance at 10 lux and 100 lux.

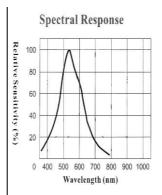
The error of γ is \pm 0.1.

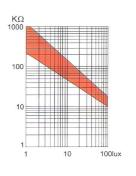
4. Pmax:

Max. power dissipation at ambient temperature of 25 $^{\circ}$ C.

5. Vmax:

Max. voltage in darkness that may be applied to the cell continuously.





SHENZHEN JINGCHUANGHELI TECHNOLOGY CO., LTI Http://www.sz.jchl.com

Tel:+86-755-23210829 Fax:+86-755-23210825 E-mail::mk0622@163.com