

## 251/253 Series, PICO® II, Very Fast-Acting Fuse





#### Description

The PICO® II Very Fast-Acting Fuse is designed to meet an extensive array of performance characteristics in a space-saving subminiature package.

#### **Features**

- Very fast-acting
- Small size
- Wide current rating range (62mA- 15A)
- Halogen-free available
- Wide operating temperature range
- Low temperature re-rating

#### **Agency Approvals**

Agency	Agency File Number	Ampere Range			
<i>71</i> 2	E10480	62mA - 15A			
<b>(1)</b>	LR 29862	62mA - 15A			
PS	JET1896-31007-1004	1A - 5A			
<b>A</b>	J50158379	500mA - 10A			
QPL	FM10	62mA - 15A			
(M)	2009010207366577 – 500mA to 5A	500mA, 1A, 2A, 2.5A, 3A, 4A, 5A			

#### **Applications**

Secondary protection for space constrained applications

- Flat-panel display TV
- Power supply
- LCD monitor
- Audio/Video system
- LCD backlight inverter
- Lighting system
- Office machines
- Medical equipment

### **Additional Information**



Datasheet 251 Series



Datasheet 253 Series



Resources 251 Series



Resources 253 Series



Samples 251 Series



Samples 253 Series

#### **Electrical Characteristics for Series**

% of Ampere Rating	Ampere Rating	OpeningTime		
100%	62mA - 15A	4 Hours, Min.		
	62mA - 7A	1 Second, Max.		
200%	10A	3 Seconds, Max.		
	12 - 15A	10 Seconds, Max.		
275%	500mA, 1A, 2A, 2.5A, 3A, 4A, 5A, 7A, 10A	300 msecs., Max.		
400%	500mA, 1A, 2A, 2.5A, 3A, 4A, 5A, 7A, 10A	30 msecs., Max.		
1000%	500mA, 1A, 2A, 2.5A, 3A, 4A, 5A, 7A, 10A	4 msecs., Max.		

# Axial Lead & Cartridge Fuses PICO® II > Very Fast-Acting > 251/253 Series

Electric	Electrical Specifications by Item													
Ampere		Ordorina	Ordering	Max		Nominal	Nominal	Nom	Agency Approvals					
Rating (A)	Amp Code	Number (Std.)	Number (Mil.)	Voltage Rating (V)	Interrupting Rating	Cold Resistance (Ohms)	Melting I <sup>2</sup> t (A <sup>2</sup> sec)	Voltage Drop (V)	<i>81</i>	<b>(</b>	(PS)	TUV	QPL	<b>(W)</b>
.062	.062	251.062	253.062	125		7.000	0.000113	1.4	Х	Х			Х	
.125	.125	251.125	253.125	125		1.700	0.00174	0.285	X	Х			×	
.200	.200	251.200	253.200	125		1.011	0.0048	0.345	Х	Х				
.250	.250	251.250	253.250	125		0.665	0.0116	0.24	X	Х			×	
.375	.375	251.375	253.375	125		0.395	0.0296	0.215	Х	Х			×	
.500	.500	251.500	253.500	125	300 A @ rated	0.280	0.0598	0.2165	Х	Х		×	×	X
.630	.630	251.630		125	voltage DC	0.205	0.094	0.188	Х	Х				
.750	.750	251.750	253.750	125		0.175	0.153	0.176	X	Х		×	×	
1.00	001.	251001.	253001.	125	50 A @ rated voltage AC	0.128	0.256	0.194	Х	Х	×	×	×	X
1.25	1.25	2511.25		125	voitage AC	0.100	0.390	0.2	Х	Х	×			
1.50	01.5	25101.5	25301.5	125	For CCC 7A:	0.0823	0.587	0.21	X	Х	×	×	×	
2.00	002.	251002.	253002.	125	70 A @ rated	0.0473	0.405	0.141	Х	Х	×	×	×	X
2.50	02.5	25102.5		125	voltage AC	0.0360	0.721	0.132	Х	Х	×	×		×
3.00	003.	251003.	253003.	125	For CCC 10A:	0.0290	1.19	0.131	X	Х	X	X	X	X
3.50	03.5	25103.5		125	100 A @ rated	0.0240	1.58	0.1205	Х	Х	×	×		
4.00	004.	251004.	253004.	125	voltage AC	0.0204	2.45	0.114	Х	Х	Х	Х	Х	Х
5.00	005.	251005.	253005.	125		0.0155	4.14	0.11	Х	Х	Х	Х	Х	Х
7.00	007.	251007.	253007.	125		0.0105	10.4	0.102	Х	Х		Х	Х	
10.0	010.	251010.	253010.	125		0.00705	25.5	0.1	Х	Х		Х	Х	
12.0	012.	251012.		32		0.0055	45.2	0.0878	Х	Х				
15.0	015.	251015.	253015.	32		0.00446	68.8	0.071	X	X			×	

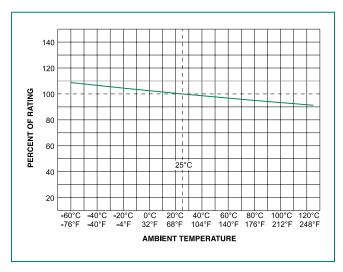
Note: Higher ampere ratings are available. Please contact Littelfuse Technical Support or your Littelfuse products representative for assistance.

# **Axial Lead & Cartridge Fuses**

PICO® II > Very Fast-Acting > 251/253 Series



#### **Temperature Re-rating Curve**



#### Note:

 Re-rating depicted in this curve is in addition to the standard re-rating of 25% for continuous operation.

#### **Soldering Parameters**

#### **Recommended Process Parameters:**

Wave Parameter	Lead-Free Recommendation for 251 Series only			
Preheat:				
(Depends on Flux Activation Temperature)	(Typical Industry Recommendation)			
Temperature Minimum:	100° C			
Temperature Maximum:	150° C			
Preheat Time:	60-180 seconds			
Solder Pot Temperature:	260° C Maximum			
Solder DwellTime:	2-5 seconds			

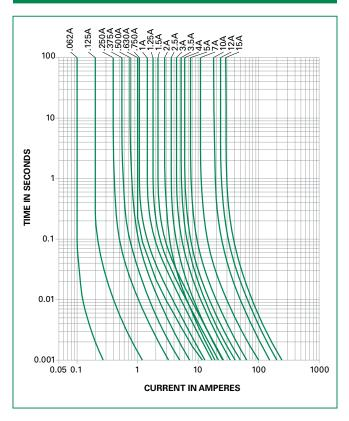
#### **Recommended Hand Soldering Parameters:**

Solder Iron Temperature: 350° C +/- 5°C

Heating Time: 5 seconds max.

Note: These devices are not recommended for IR or Convection Reflow process

#### **Average Time Current Curves**





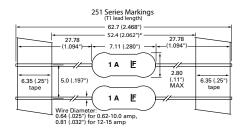
# **Axial Lead & Cartridge Fuses** PICO® II > Very Fast-Acting > 251/253 Series

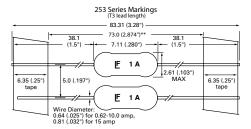
#### **Product Characteristics**

Materials	Encapsulated, Epoxy-Coated <b>Body:</b> Pure Tin-coated Copper wire leads		
Solderability	MIL-STD-202, Method 208		
Lead Pull Force	MIL-STD-202, Method 211, Test Condition A (will withstand a 7lbs. axial pull test)		
Fuses To MIL SPEC	251/253 Series is available in FM10 on QPL for MIL-PRF-23419. To order, change 251 to 253		
Operating Temperature	−55°C to +125°C		


Vibration	MIL-STD-202, Method 201 (10–55 Hz); Method 204, Test Condition C (55–2000 Hz at 10 G's Peak)		
Shock	MIL-STD-202, Method 213, Test Condition I (100 G's peak for 6 msecs.)		
Insulation Resistance (After Opening):	MIL-STD-202, Method 302, Test Condition A (10,000 ohms minimum at 100 volts)		
Moisture Resistance	MIL-STD-202, Method 106		
Resistance to Soldering Heat	Withstands 60 seconds above 200°C and up to 260°C, maximum		
Flammability Rating	UL 94V-0		

#### **Dimensions**





#### **Part Numbering System**



Blank = 52.4mm (2.062") for 251 series\* or 73mm (2.874") for 253 series\*\*

#### **Option Codes**

L = RoHS + HF (Only applies to 251 Series)

#### **Packaging**

Packaging Option	Packaging Specification	Quantity & Packaging Code		
*T1: 52.4mm (2.062") Tape and Reel	EIA 296	Please refer to available quantities		
**T3: 73mm (2.874') Tape and Reel	EIA 296	above in "Part Numbering System"		

The default lead length for both ammo pack and loose pack is T1 for 251 and is T3 for 253

\* T1 dimension is defined as the length of the component between the two tapes. The full component length is 62.7mm (2.468"). T1 length is for 251 series only. Notes: