

Multilayer Diplexer

For 2.4GHz W-LAN & Bluetooth / 5GHz W-LAN

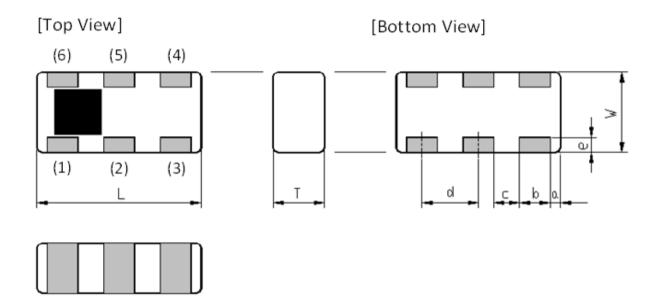
DPX Series 1.6x0.8mm [EIA 0603] TYPE

P/N: **DPX165950DT-8148A1**



DPX165950DT-8148A1

SHAPES AND DIMENSIONS



Dimensions (mm)

| L | W | Т | а | b | С | d | е |
|---------|---------|---------|---------|---------|---------|---------|---------|
| 1.60 | 0.80 | 0.60 | 0.10 | 0.30 | 0.25 | 0.55 | 0.15 |
| +/-0.15 | +/-0.15 | +/-0.10 | +/-0.10 | +/-0.10 | +/-0.10 | +/-0.10 | +/-0.10 |

Terminal functions

| (1) | (1) Low-Band Port | | | | | | |
|-----|-------------------|--|--|--|--|--|--|
| (2) | GND | | | | | | |
| (3) | High-Band Port | | | | | | |

| (4) | GND |
|-----|-------------|
| (5) | Common Port |
| (6) | GND |

TEMPERATURE RANGE

| Operating temperature | Storage temperature |
|-----------------------|---------------------|
| –40 to +85 °C | −40 to +85 °C |

DPX165950DT-8148A1

ELECTRICAL CHARACTERISTICS

(Measurement)

Low-Band

| Parameter | Frequency (MHz) | | | TDK Spec | | | |
|---------------------|-----------------|----|------|----------|------|------|--|
| rarameter | | | | Min. | Тур. | Max. | |
| Insertion Loss (dB) | 2400 | to | 2500 | - | 0.23 | 0.35 | |
| Insertion Loss (dB) | 2400 | to | 2500 | - | 0.30 | 0.45 | |
| (-40 to +85 °C) | | | | | | | |
| VSWR | 2400 | to | 2500 | 1 | 1.14 | 1.6 | |
| Attenuation (dB) | 4800 | to | 5000 | 21 | 25 | - | |
| | 5000 | to | 5950 | 23 | 27 | - | |
| | 7200 | to | 7500 | 25 | 36 | - | |

 $Ta = +25 + /-5 ^{\circ}C$

High-Band

| Parameter | Parameter Frequency (MHz | | /N/U-/ | TDK Spec | | |
|---------------------|--------------------------|----|--------|----------|------|------|
| Farameter | riequelicy (Minz) | | | Min. | Тур. | Max. |
| Insertion Loss (dB) | 4900 | to | 5950 | ı | 0.45 | 0.60 |
| Insertion Loss (dB) | 4900 | to | 5950 | - | 0.50 | 0.67 |
| (-40 to +85 °C) | | | | | | |
| VSWR | 4900 | to | 5950 | - | 1.28 | 1.7 |
| Attenuation (dB) | 824 | to | 2170 | 27 | 32 | - |
| | 2400 | to | 2500 | 32 | 42 | - |
| | 8100 | to | 8900 | 10 | 12 | - |
| | 9800 | to | 11900 | 25 | 29 | - |

 $Ta = +25 + /-5 ^{\circ}C$

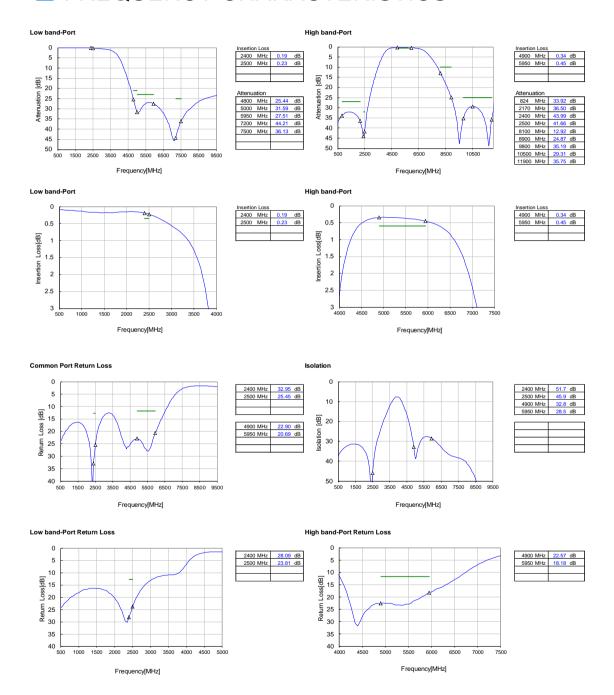
Common

| Parameter | Eroguo | nov | /MILI-1 | TDK Spec | | |
|-------------|-----------------|-----|---------|----------|------|------|
| raiailletei | Frequency (MHz) | | | Min. | Тур. | Max. |
| VSWR | 2400 | to | 2500 | - | 1.11 | 1.6 |
| | 4900 | to | 5950 | ı | 1.20 | 1.7 |



DPX165950DT-8148A1

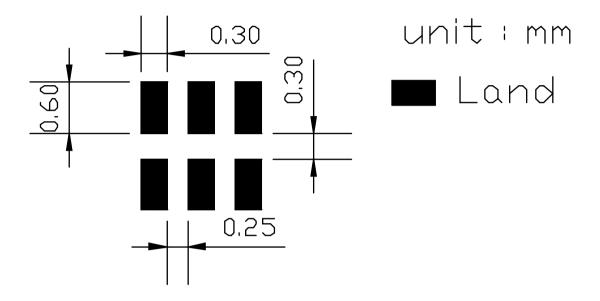
■ FREQUENCY CHARACTERISTICS





DPX165950DT-8148A1

RECOMMENDED LAND PATTERN



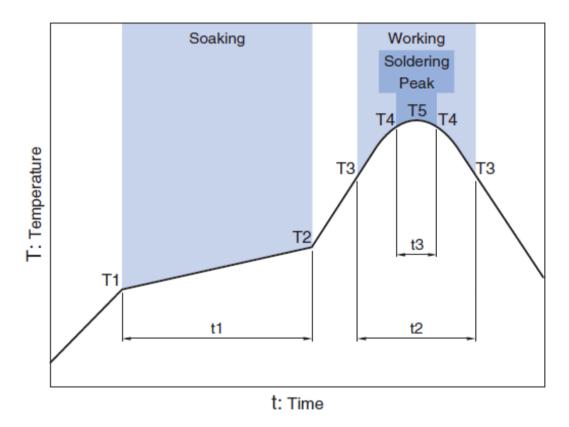
ENVIRONMENT INFORMATION

RoHS Statement RoHS Compliance

DPX165950DT-8148A1

■ RECOMMENDED REFLOW PROFILE

Pb free solder



| l | Soaking | | V | Vorking | Sold | Peak | | |
|---|---------|-------|--------------|---------|-----------------|--------------|--------------|------------|
| | Temp. | | Time | Temp. | Temp. Time | | Temp. Time | |
| | T1 T2 | | t1 | T3 | t2 | T4 | t3 | T5 |
| | 150°C | 180°C | 60 to 120sec | 230°C | more than 30sec | 247 to 253°C | within 10sec | 260°C Max. |



REMINDERS FOR USING THESE PRODUCTS

Before using these products, be sure to request the delivery specifications.

SAFETY REMINDERS

Please pay sufficient attention to the warnings for safe designing when using these products.

↑ REMINDERS

The products listed on this specification sheet are intended for use in general electronic equipment (AV equipment, telecommunications equipment, home appliances, amusement equipment, computer equipment, personal equipment, office equipment, measurement equipment, industrial robots) under a normal operation and use condition.

The products are not designed or warranted to meet the requirements of the applications listed below, whose performance and/or quality require a more stringent level of safety or reliability, or whose failure, malfunction or trouble could cause serious damage to society, person or property. Please understand that we are not responsible for any damage or liability caused by use of the products in any of the applications below or for any other use exceeding the range or conditions set forth in this specification sheet.

- 1. Aerospace/Aviation equipment
- 2. Transportation equipment (cars, electric trains, ships, etc.)
- 3. Medical equipment
- 4. Power-generation control equipment
- 5. Atomic energy-related equipment
- 6. Seabed equipment
- 7. Transportation control equipment
- 8. Public information-processing equipment
- 9. Military equipment
- 10. Electric heating apparatus, burning equipment
- 11. Disaster prevention/crime prevention equipment
- 12. Safety equipment
- 13. Other applications that are not considered general-purpose applications

When using this product in general-purpose applications, you are kindly requested to take into consideration securing protection circuit/equipment or providing backup circuits, etc., to ensure higher safety.