





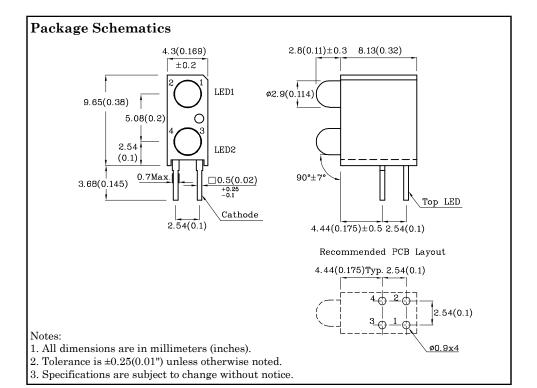
Features

- Housing material: Type 66 Nylon
- Black casing provides superior contrast
- Housing UL rating: 94V-0
- Reliable & robust
- Custom color combinations available
- RoHS Compliant

Dec 05,2020







Absolute Maximum Ratings (T _A =25°C)		Red (GaAsP/GaP)	Unit		
Reverse Voltage	V_{R}	5	V		
Forward Current	I_{F}	30	mA		
Forward Current (Peak) 1/10 Duty Cycle 0.1ms Pulse Width	ifs	160	mA		
Power Dissipation	P_{D}	75	mW		
Operating Temperature	T _A -40 ~ +85		°C		
Storage Temperature	Tstg	-40 ~ +85	-0		
Lead Solder Temperature [2mm Below Package Base]	260°C For 3 Seconds				
Lead Solder Temperature [5mm Below Package Base]	260°C For 5 Seconds				

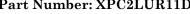
A Relative Humidity between 40% and 60% is recommended in ESD-protected work areas to reduce static build up during assembly process (Reference JEDEC/JESD625-A and JEDEC/J-STD-033)

Operating Characteristics (T _A =25°C)		Red (GaAsP/GaP)	Unit
Forward Voltage (Typ.) (I _F =10mA)	V_{F}	1.9	V
Forward Voltage (Max.) (I _F =10mA)	V_{F}	2.3	V
Reverse Current (Max.) $(V_R=5V)$	I_R	10	μА
Wavelength of Peak Emission CIE127-2007* (Typ.) (I _F =10mA)	λР	627*	nm
Wavelength of Dominant Emission CIE127-2007* (Typ.) $(I_F=10\text{mA})$	λD	617*	nm
Spectral Line Full Width At Half-Maximum (Typ.) (I _F =10mA)	Δλ	45	nm
Capacitance (Typ.) (V _F =0V, f=1MHz)	С	15	pF

Part Number	Emitting Color	Emitting Material	Lens-color	$\begin{array}{c} Luminous\ Intensity\\ CIE127\text{-}2007*\\ (I_F\text{=}10\text{mA})\\ mcd \end{array}$		Wavelength CIE127-2007* nm λP	Viewing Angle 20 1/2
				min.	typ.		
XPC2LUR11D	Red	GaAsP/GaP	Red Diffused	12 10*	29 19*	627*	50°

^{*}Luminous intensity value and wavelength are in accordance with CIE127-2007 standards.

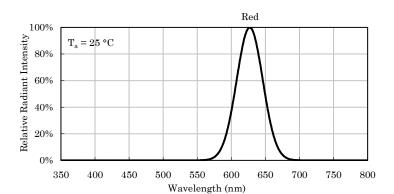
XDSA7822 V7-X Layout: Maggie L.

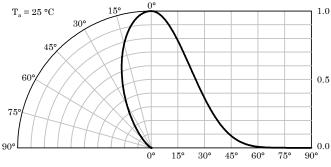


3mm Two Position CBI Housing



www.SunLEDusa.com

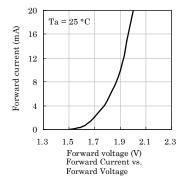


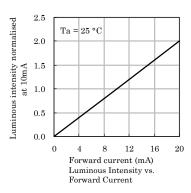


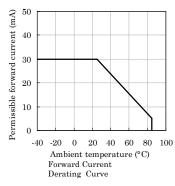
Spatial Distribution

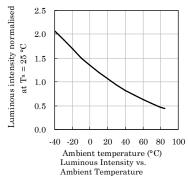
Relative Intensity Vs. CIE Wavelength

❖ Red

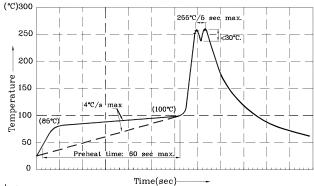








Wave Soldering Profile For Thru-Hole Products (Pb-Free Components)



Notes:

- 1.Recommend pre-heat temperature of 105°C or less (as measured with a thermocouple attached to the LED pins) prior to immersion in the solder wave with a maximum solder bath temperature of 260°C 2.Peak wave soldering temperature between 245°C ~ 255°C for 3 sec
- (5 sec max).
- 3.Do not apply stress to the epoxy resin while the temperature is above $85\,^\circ\text{C}.$ 4.Fixtures should not incur stress on the component when mounting and
- during soldering process. 5.SAC 305 solder alloy is recommended.
- 6. No more than one wave soldering pass

Remarks:

If special sorting is required (e.g. binning based on forward voltage, luminous intensity / luminous flux, or wavelength),

the typical accuracy of the sorting process is as follows:

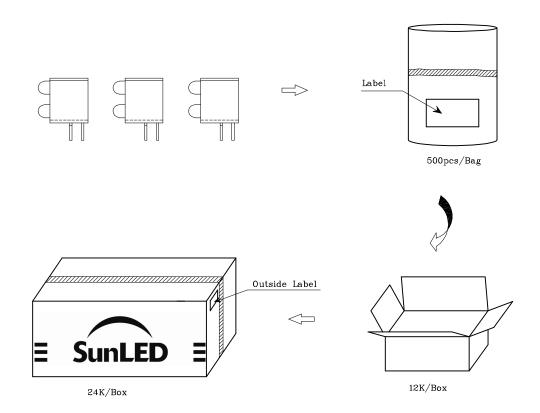
- 1. Wavelength: +/-1nm
- 2. Luminous Intensity / Luminous Flux: +/-15%
- 3. Forward Voltage: +/-0.1V

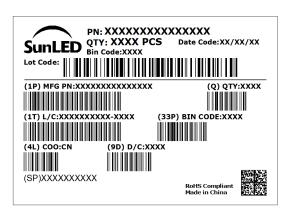
Note: Accuracy may depend on the sorting parameters.





PACKING & LABEL SPECIFICATIONS





TERMS OF USE

- 1. Data presented in this document reflect statistical figures and should be treated as technical reference only.
- $2. \ Contents \ within this \ document \ are \ subject \ to \ improvement \ and \ enhancement \ changes \ without \ notice.$
- 3. The product(s) in this document are designed to be operated within the electrical and environmental specifications indicated on the datasheet. User accepts full risk and responsibility when operating the product(s) beyond their intended specifications.
- 4. The product(s) described in this document are intended for electronic applications in which a person's life is not reliant upon the LED. Please consult with a SunLED representative for special applications where the LED may have a direct impact on a person's life.
- 5. The contents within this document may not be altered without prior consent by SunLED.
- 6. Additional technical notes are available at https://www.SunLEDusa.com/TechnicalNotes.asp

XDSA7822 V7-X Layout: Maggie L.