## **Panasonic**

### 2.6 mm×1.6 mm SMD Light Touch Switches





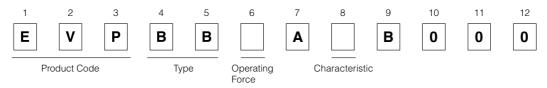
### Features

- External dimensions: 2.6 mm× 1.6 mm, Height 0.50 mm, 0.53 mm, 0.55 mm
- High operability
- Equipped with an actuator (push plate)
- IP67

### Recommended Applications

• Opearation switches for Smartphone, Wearable devices (Smartwatch, Headset, Hearing aid)

### Explanation of Part Numbers



### Specifications

Туре		Snap action/Push-on type SPST					
Electrical	Rating	10 µA 2 V DC to 20 mA 15 V DC (Resistive load)					
	Contact Resistance	500 mΩ max.					
	Insulation Resistance	50 MΩ min. (at 100 V DC)					
	Dielectric Withstanding Voltage	250 V AC for 1 minute					
	Bouncing	10 ms max. (ON, OFF)					
Mechanical	Operating Force	0.7 N	1.0 N	1.6 N, 2.4 N			
	Travel	0.08 mm	0.08 mm	0.11 mm			
Endurance	Operating Life	200,000 cycles min. 500,000 cycles min.					
Protective Structure		IP67(*1) Water resistance : 4 types of talc 8 h, Water resistance : Immersion depth 1 m 30 min.					
Operating Temperature		-40 °C to +85 °C					
Storage Temperature		-40 °C to +85 °C (Bulk) -20 °C to +60 °C (Taping)					
Minimum Quantity/Packing Unit		10,000 pcs. Embossed Taping (Reel Pack)					
Quantity/Carto	n	50,000 pcs.					

Note: Non washable

(\*1) IP67 : Switch shall not be operated during test.

Water or dust ingress shall be limited enough to prevent deleterious effect to the switch function. However, IP67 shall be guaranteed under single product state, then there is a possibility that IP67 performance become impaired depending on your mounting condition or usage.

So, please ask us in advance, if the switch is applied to important usage for water and dust resistant.

Design and specifications are each subject to change without notice. Ask factory for the current technical specifications before purchase and/or use. Should a safety concern arise regarding this product, please be sure to contact us immediately.

# Panasonic

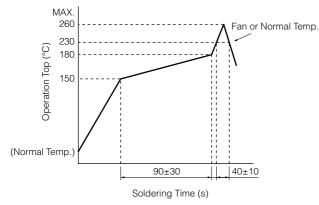
### Dimensions in mm (not to scale)

EVPBB						
(Embossed Taping)	General dimension toleran ( )dimensions are referenc					
	$ \begin{array}{c} \downarrow \\ \downarrow $					
		A No solde A (2) Land patter Soldering thickness	ring B B B C B C C C C C C C C C C C C C C			
		our recommended ster ZZZ :Recommended I SXX :No soldering are • Any land patter provided at XXX • If it's necessary via holes at XXXX please apply re metal part com • If their metal pa	a n or via holes shall not be area. / to design land pattern or area, sist to them to protect their			
		it may cause sw solder-ability or after reflow sold • Therefore, plea: additional land txxarea in adv	se study any influence of pattern or via holes at			
Part Numbers	Operating Force	H=Height	Operating Life			
EVPBB0AAB000	0.7 N	0.50 mm	200,000 cycles			
EVPBB1AAB000	1.0 N	0.50 mm	500,000 cycles			
EVPBB2A9B000	1.6 N	0.53 mm	500,000 cycles			
EVPBB4A9B000	2.4 N	0.55 mm	500,000 cycles			

Design and specifications are each subject to change without notice. Ask factory for the current technical specifications before purchase and/or use. Should a safety concern arise regarding this product, please be sure to contact us immediately.

## Panasonic

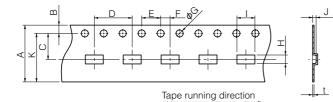
#### Recommended Reflow Soldering Conditions



Reflow temperature may vary by location even in the same reflow condition. Please check the reflow temperature at terminals and at the top of a switch to make sure the both temperatures are within the specification. If even one of them is out of the specifications, please adjust.

#### • Embossed Carrier Taping

Tape width=12.0 mm



 Taping condition : Lack of products in the middle of taping should be one MAX, but total quantity specified in the specifications should be secured.
Peeling off strength of top tape : It should be within 0.2N to 1.0N at 165 degree in peeling off angle.
Joint of carrier tape : One joint per one reel may exist.

Unit: mm

Part No.	Height	A	В	С	D	E	F	G	Н	I	J	K	t
EVPBB	0.50												
	0.53	12.0±0.3	1.75±0.10	5.5±0.1	8.0±0.1	4.0±0.1	2.0±0.1	1.5±0.3	1.95±0.20	3.3±0.2	0.7±0.2	(10.25)	0.3+0.15
	0.55												

Design and specifications are each subject to change without notice. Ask factory for the current technical specifications before purchase and/or use. Should a safety concern arise regarding this product, please be sure to contact us immediately.

### **Requests to customers**

Please refer to "the latest product specifications" when designing your product. Requests to customers : https://industrial.panasonic.com/ac/e/salespolicies/

# Safety Precautions

When using our products, no matter what sort of equipment they might be used for, be sure to confirm the applications and environmental conditions with our specifications in advance.

Please contact .....

### **Panasonic Corporation**

Electromechanical Control Business Division 1006, Oaza Kadoma, Kadoma-shi, Osaka 571-8506, Japan industrial.panasonic.com/ac/e/



©Panasonic Corporation 2019

### **Mouser Electronics**

Authorized Distributor

Click to View Pricing, Inventory, Delivery & Lifecycle Information:

Panasonic:

EVP-BB2A1B000 EVP-BB2A9B000 EVP-BB4A9B000 EVP-BB1AAB000 EVP-BB0AAB000