

# POWER TRANSFORMER PC Mount: Single Primary

## F-137P

### **Electrical Specifications (@25C)**

1. Maximum Power: 1.5 VA 2. Primary: 115V 50/60 Hz

3. Secondary: Series: 40.0V CT @ 0.038 Amps Parallel: 20.0V CT @ 0.076 Amps

### **Description:**

The F-137P is part of a wide selection of plug-in types that meet the needs of PC boards and solid state power supply design. This transformer can satisfy power as well as control and instrumentation applications.

#### Construction:

Wound on a single channel nylon bobbin. Materials are UL recognized, Class B (130 $^{\circ}$  C) rated.

#### Safety:

These products are 100% hipot tested with an insulation of 1500V between primary and secondary windings.

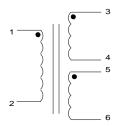
Units: In inches

Dimensions:

А	В	С	D	Е
1.187	1.390	1.562	0.312	1.00

Pin length: 0.187 in. Pin size: 0.20 x .041 in. Weight: 3.5 oz

#### **Schematic:**




Primary: 1 to 2

Secondary: Series - 3 to 6, Jumper 4 to 5

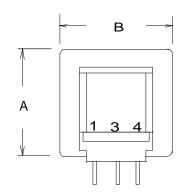
Parallel - 3 to 6, Jumper 3 to 5 and 4 to 6

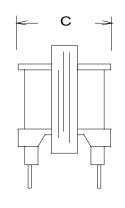
**RoHS Compliance:** As of manufacturing date February 2016, all standard products meet the requirements of 2015/863/EU, known as the RoHS 3 initiative.

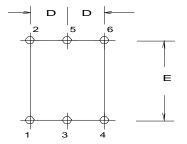
\*Upon printing, this document is considered "uncontrolled". Please contact Triad Magnetics website for the most current version. For soldering and washing information please see http://www.triadmagnetics.com/faq.html











Publish Date: May 21, 2019