

POWER TRANSFORMER Chassis Mount: Single Secondary

F-219X

Electrical Specifications (@25C)

- 1. Maximum Power: 48.0 VA
- 2. Primary: 115V 60 Hz
- 3. Secondary: 12.0V @ 4.00 Amps
- 4. Voltage Regulation: 15 % TYP @ full load to no load
- 5. Temperature Rise: 35C TYP (45C MAX allowed)

Description:

The F-219X is part of a series which has a long history of reliable service in the field, made from a proven design and constructed with UL recognized materials.

Construction:

Wound on a single channel nylon bobbin. Materials are UL recognized, Class B (130° C) rated.

Safety:

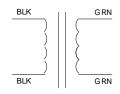
These products are 100% hipot tested with an insulation of 1500V between primary and secondary windings as well as between the primary / secondary windings and the core.

Dimensions:		Units: In inches	
А	В	С	D

2.562	4.00	2.250	3.562			
Mounting Hole Diameter: .187 in						
Lead length: 7.		0 inches <u>+</u> 1 inch				

Schematic:

Weight: 2.30 lbs



Primary: Black to Black Secondary: Green to Green

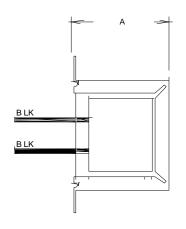
RoHS Compliance: As of manufacturing date February 2016, all standard products meet the requirements of 2015/863/EU, known as the RoHS 3 initiative.

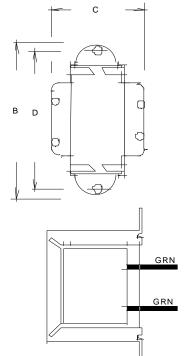
* Upon printing, this document is considered "uncontrolled". Please contact Triad Magnetics' website for the most current version.

Web: www.TriadMagnetics.com Phone 951-277-0757 Fax 951-277-2757

460 Harley Knox Blvd. Perris, California 92571







Publish Date: May 21, 2019