

# POWER TRANSFORMER **Chassis Mount: Single Secondary**

# F-3185U

## **Electrical Specifications (@25C)**

1. Maximum Power: 56.0 VA

2. Primary:

Series: 230V 50/60 Hz Parallel: 115V 50/60 Hz 3. Secondary: 28.0VCT @ 2.0 Amps

4. Voltage Regulation: 10 % TYP @ full load to no load 5. Temperature Rise: 35C TYP (45C MAX allowed)

### **Description:**

The F-3185U is part of a series which has a long history of reliable service in the field, made from a proven design and constructed with UL recognized materials.

#### **Construction:**

Wound on a single channel nylon bobbin. Materials are UL recognized, Class B (130° C) rated.

#### Safety:

These products are 100% hipot tested with an insulation of 1500V between primary and secondary windings as well as between the primary / secondary windings and the core.

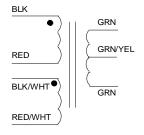
**Dimensions:** Units: In inches

Α	В	С	D	Е
3.0625	2.50	2.437	2.00	2.406

Lead length: 7.0 inches + 1 inch

Weight: 2.90 lbs

### Schematic:



Primary:

Series: BLK to RED/WHT, Jumper RED to BLK/WHT

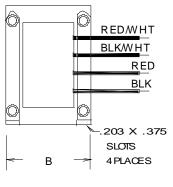
Parallel: BLK to RED, Jumper BLK to BLK/WHT and RED to RED/WHT

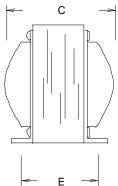
Secondary: GRN to GRN

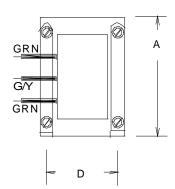
RoHS Compliance: As of manufacturing date February 2016, all standard products meet the requirements of 2015/863/EU, known as the RoHS 3 initiative.

\* Upon printing, this document is considered "uncontrolled". Please contact Triad Magnetics' website for the most current version.









Publish Date: May 29, 2019