

# Spinning Motors with the DRV10975, DRV10983, DRV10983-Q1, DRV10987





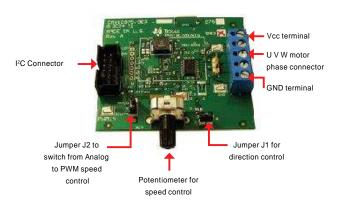
Here is a quick list of what you will find in the box.

USB2ANY I2C tool

- + USB Cable
- + I<sup>2</sup>C Ribbon Cable



DRV10975, DRV10983, DRV10983-Q1, or DRV10987 Board





www.ti.com Getting Started

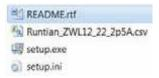
## 1 Getting Started

1.1 Download the GUI from www.ti.com/tool/DRV10975EVM, www.ti.com/tool/DRV10983EVM, www.ti.com/tool/DRV10983Q1EVM, or www.ti.com/tool/DRV10987EVM

Download and install DRV109xxEVM Software

DRV109xx Software (ZIP, 40295KB) 08 Jun 2017

The LabView Runtime Engine is required please install this after the GUI is installed (refer to the 'README.rtf' in the GUI download folder)



#### 1.2 Connect the Hardware

Make sure the potentiometer is turned counterclockwise until it stops, and Jumper J2 is in the analog
position.



Figure 1. Jumper 2

 Connect the USB2ANY to the computer via the USB cable and to the EVM with the I<sup>2</sup>C ribbon cable. With a 3 phase motor, connect the motor phases, USB2ANY, V<sub>cc</sub> and ground as shown in Figure 2 then apply 24 V for the DRV10975EVM and DRV10983EVM. Apply 6.2 V - 24 V for DRV10983Q1EVM and DRV10987EVM.




Figure 2. Motor Phases



Start the GUI www.ti.com

#### 2 Start the GUI

Select the device pop up menu (see Figure 3) then click "OK".

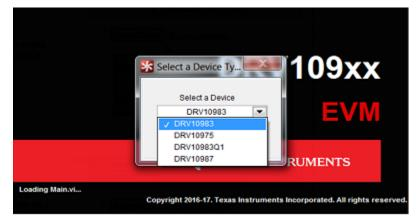


Figure 3. DRV10983 GUI

Click Enable Configuration, it will turn green verifying the device is connected.



 With the motor parameters, populate the "Motor parameters" - See section 8.4.1 of the data sheet (SLVSCP6) for more details.

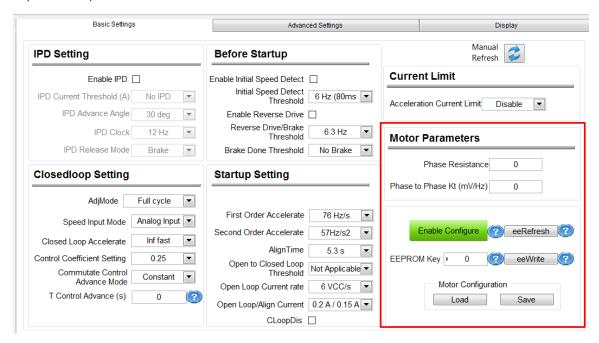


Figure 4. Motor Parameters



www.ti.com Run the Motor

#### 3 Run the Motor

Under display tab, check "OverRide" and enter the speed between 1 to 511 to spin the motor

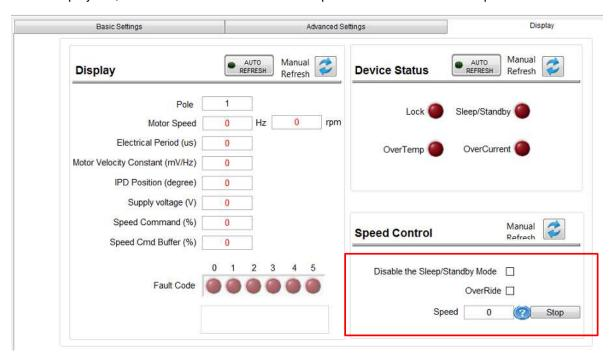


Figure 5. Display

Turn the potentiometer to control the speed of the motor.

### 4 Explore More information for DRV10975, DRV10983, DRV10983-Q1, or DRV10987

On www.ti.com on the DRV10975, DRV10983, DRV10983-Q1, or DRV10987 product pages these additional resources can be found.

- DRV10975, DRV10983, DRV10983-Q1, or DRV10987 EVM User Guide
  - An in depth explanation about how to use the EVM and associated GUI. Refer to this guide for questions about the EVM and GUI.
- DRV10975, DRV10983, DRV10983-Q1, or DRV10987 Tuning Guide
  - A detailed guide about finding the best parameters and settings for your specific motor. Using the GUI you can enter these parameters to verify them and see the operation of the DRV109xx with your motor.
- DRV10975, DRV10983, DRV10983-Q1, or DRV10987 Datasheets
  - A standard document describing the characteristics of the part and details of its operation.



#### 5 Trademarks

All trademarks are the property of their respective owners.



Revision History www.ti.com

# **Revision History**

NOTE: Page numbers for previous revisions may differ from page numbers in the current version.

Changes from Original (October 2014) to A Revision	Page
Changed the document to a TI user's guide format	
Changed the DRV10983EVM software link in Section 1.1	
Changed Section 2	
Changed Section 3	5
Revision History	
Changes from A Revision (January 2018) to B Revision	Page
Changed the document title added DRV10975 and DRV10987 devices	1
Revision History	
Changes from B Revision (February 2018) to C Revision	Page
Added device DRV10983-Q1 to the document	1
Added test to the second bulleted item in Section 1.2	3

#### IMPORTANT NOTICE FOR TI DESIGN INFORMATION AND RESOURCES

Texas Instruments Incorporated ("TI") technical, application or other design advice, services or information, including, but not limited to, reference designs and materials relating to evaluation modules, (collectively, "TI Resources") are intended to assist designers who are developing applications that incorporate TI products; by downloading, accessing or using any particular TI Resource in any way, you (individually or, if you are acting on behalf of a company, your company) agree to use it solely for this purpose and subject to the terms of this Notice.

TI's provision of TI Resources does not expand or otherwise alter TI's applicable published warranties or warranty disclaimers for TI products, and no additional obligations or liabilities arise from TI providing such TI Resources. TI reserves the right to make corrections, enhancements, improvements and other changes to its TI Resources.

You understand and agree that you remain responsible for using your independent analysis, evaluation and judgment in designing your applications and that you have full and exclusive responsibility to assure the safety of your applications and compliance of your applications (and of all TI products used in or for your applications) with all applicable regulations, laws and other applicable requirements. You represent that, with respect to your applications, you have all the necessary expertise to create and implement safeguards that (1) anticipate dangerous consequences of failures, (2) monitor failures and their consequences, and (3) lessen the likelihood of failures that might cause harm and take appropriate actions. You agree that prior to using or distributing any applications that include TI products, you will thoroughly test such applications and the functionality of such TI products as used in such applications. TI has not conducted any testing other than that specifically described in the published documentation for a particular TI Resource.

You are authorized to use, copy and modify any individual TI Resource only in connection with the development of applications that include the TI product(s) identified in such TI Resource. NO OTHER LICENSE, EXPRESS OR IMPLIED, BY ESTOPPEL OR OTHERWISE TO ANY OTHER TI INTELLECTUAL PROPERTY RIGHT, AND NO LICENSE TO ANY TECHNOLOGY OR INTELLECTUAL PROPERTY RIGHT OF TI OR ANY THIRD PARTY IS GRANTED HEREIN, including but not limited to any patent right, copyright, mask work right, or other intellectual property right relating to any combination, machine, or process in which TI products or services are used. Information regarding or referencing third-party products or services does not constitute a license to use such products or services, or a warranty or endorsement thereof. Use of TI Resources may require a license from a third party under the patents or other intellectual property of TI.

TI RESOURCES ARE PROVIDED "AS IS" AND WITH ALL FAULTS. TI DISCLAIMS ALL OTHER WARRANTIES OR REPRESENTATIONS, EXPRESS OR IMPLIED, REGARDING TI RESOURCES OR USE THEREOF, INCLUDING BUT NOT LIMITED TO ACCURACY OR COMPLETENESS, TITLE, ANY EPIDEMIC FAILURE WARRANTY AND ANY IMPLIED WARRANTIES OF MERCHANTABILITY, FITNESS FOR A PARTICULAR PURPOSE, AND NON-INFRINGEMENT OF ANY THIRD PARTY INTELLECTUAL PROPERTY RIGHTS.

TI SHALL NOT BE LIABLE FOR AND SHALL NOT DEFEND OR INDEMNIFY YOU AGAINST ANY CLAIM, INCLUDING BUT NOT LIMITED TO ANY INFRINGEMENT CLAIM THAT RELATES TO OR IS BASED ON ANY COMBINATION OF PRODUCTS EVEN IF DESCRIBED IN TI RESOURCES OR OTHERWISE. IN NO EVENT SHALL TI BE LIABLE FOR ANY ACTUAL, DIRECT, SPECIAL, COLLATERAL, INDIRECT, PUNITIVE, INCIDENTAL, CONSEQUENTIAL OR EXEMPLARY DAMAGES IN CONNECTION WITH OR ARISING OUT OF TI RESOURCES OR USE THEREOF, AND REGARDLESS OF WHETHER TI HAS BEEN ADVISED OF THE POSSIBILITY OF SUCH DAMAGES.

You agree to fully indemnify TI and its representatives against any damages, costs, losses, and/or liabilities arising out of your non-compliance with the terms and provisions of this Notice.

This Notice applies to TI Resources. Additional terms apply to the use and purchase of certain types of materials, TI products and services. These include; without limitation, TI's standard terms for semiconductor products <a href="http://www.ti.com/sc/docs/stdterms.htm">http://www.ti.com/sc/docs/stdterms.htm</a>), evaluation modules, and samples (<a href="http://www.ti.com/sc/docs/sampterms.htm">http://www.ti.com/sc/docs/sampterms.htm</a>).

Mailing Address: Texas Instruments, Post Office Box 655303, Dallas, Texas 75265 Copyright © 2018, Texas Instruments Incorporated