### **Features**

- Wide input range 85-264VAC
- Standby mode optimized PSU (ENER Lot 6)
- Ultra-high efficiency over entire load range
- Operating temperature range: -40°C to +85°C
- Class II installations (without FG)

### Regulated Converter

- EMC compliant without external components
- No load power consumption 40mW typ.

#### Description

The RAC15-K series are highly efficient PCB-mount power conversion modules with ultra-low energy losses especially in light load conditions, making them a benchmark for always-on and standby mode operations, which are typically coming along with IoT and smart applications. The power supply units cover worldwide mains input range of 85VAC up to 264VAC and come with international safety certifications for industrial, AV and ITE as well as household standards. These AC/DC modules operate in a temperature range of -40°C to +85°C and offer fully protected single or dual outputs as well as EMC class B compliance without the need of any external components.

Selection Guide						
Part Number	Input Voltage Range	Output Voltage	Output Current	Efficiency typ <sup>(1)</sup>	Max. Capacitive Load <sup>(2)</sup>	
	[VAC]	[VDC]	[mA]	[%]	[μF]	
RAC15-05SK	85-264	5	3000	84	10000	
RAC15-12SK	85-264	12	1250	86	8000	
RAC15-15SK	85-264	15	1000	86	1500	
RAC15-24SK	85-264	24	615	85	1000	

#### Notes:

Note1: Efficiency is tested at 230VAC input and constant resistive load at +25°C ambient Note2: Max Cap Load is tested at nominal input and full resisitive load

#### **Model Numbering**



Ordering Examples: RAC15-05SK 5Watt 5Vout

Single Output

#### Specifications (measured @ Ta= 25°C, nom. Vin, full load and after warm-up unless otherwise stated)

Parameter	Condition		Min.	Тур.	Max.
Internal Input Filter					Pi type
Innut Valtaga Danga (34)	nom. Vin = 230VAC		85VAC	230VAC	264VAC
Input Voltage Range (3,4)			120VDC		370VDC
logut Current	115VAC				400mA
Input Current	230VAC				350mA
Inruch Current	Current cold start at +25°C	115VAC			20A
Inrush Current		230VAC			40A

continued on next page



#### RAC15-K





IEC/EN62368-1 certified UL62368-1 certified CAN/CSA-C22.2 No. 62368-1-14 certified IEC/EN60335 certified IEC/EN61558-1 certified IEC/EN61558-2-16 certified IEC/EN61204-3 compliant EN55032/14 compliant EN55024 compliant CB Report

# RAC15-K Series

Specifications (measured @ Ta= 25°C, nom. Vin, full load and after warm-up unless otherwise stated)

Parameter	Condition	Min.	Тур.	Max.
No Load Power Consumption	230VAC		40mW	
ErP Lot 6 Standby Mode Conformity (Output Load Capability)	0.5W Input Power = 1.0W 2.0W			0.3W 0.7W 1.6W
Input Frequency Range	AC Input	47Hz		63Hz
Minimum Load		0%		
Power Factor	115VAC 230VAC	0.6 0.5		
Start-up Time			150ms	
Rise Time			40ms	
Hold-up Time	115VAC 230VAC		15ms 90ms	
Internal Operating Frequency				100kHz
Output Ripple and Noise (5)	20MHz BW		100mVp-p	

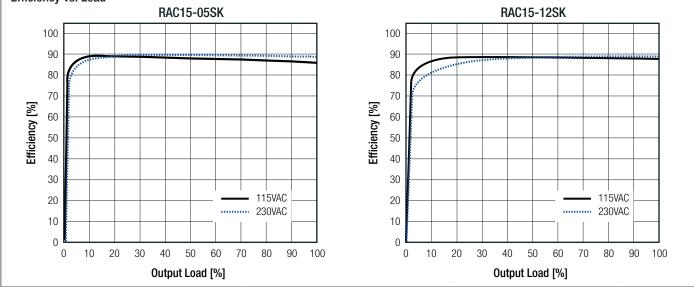
Notes:

Note3: The products were submitted for safety files at AC-Input operation

Note4: Refer to "Line Derating"

Note5: Measurements are made with a  $1.0\mu F$  MLCC across output (low ESR)

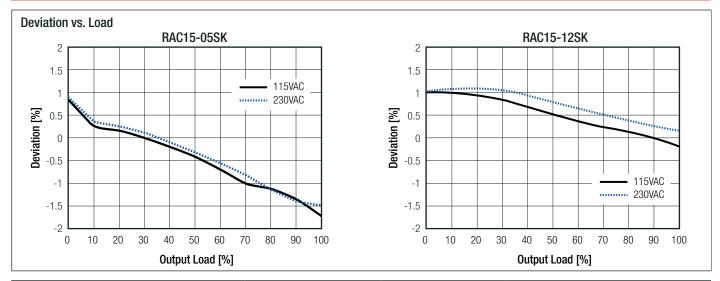
#### Efficiency vs. Load



Parameter	Condition	Value
Output Accuracy		±2.0% typ.
Line Regulation	low line to high line	±1.0% typ.
Load Regulation <sup>(6)</sup>	10% to 100% load	1.0% typ.
Transient Response	25% load step change	4.0% max.
	recovery time	500µs typ.

# RAC15-K Series

Specifications (measured @ Ta= 25°C, nom. Vin, full load and after warm-up unless otherwise stated)



PROTECTIONS			
Parameter	Т	уре	Value
Input Fuse <sup>(7)</sup>	internal		T3.15A, slow blow type
Short Circuit Protection (SCP)	below 100mΩ		hiccup, auto recovery
Over Voltage Protection (OVP)			150% - 195%, latch off mode
Over Current Protection (OCP)			150% - 195%, hiccup mode
Over Voltage Category			OVCII
Class of Equipment			Class II
Isolation Voltage <sup>(8)</sup>	I/P to O/P	tested for 1 minute	3kVAC
Isolation Resistance	I/P 10 0/P	$V_{iso} = 500VDC$	$1G\Omega$ min.
Isolation Capacitance			100pF max.
Insulation Grade			reinforced
Leakage Current			0.25mA max.

Notes:

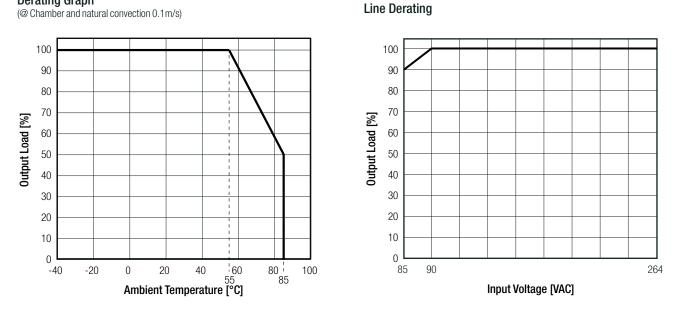
Note7: Refer to local safety regulations if input over-current protection is also required Note8: For repeat Hi-Pot testing, reduce the time and/or the test voltage

ENVIRONMENTAL				
Parameter	Condition		Value	
Operating Temperature Depage	natural convection 0.1m/a	full load	-40°C to +55°C	
Operating Temperature Range	natural convection 0.1m/s	refer to derating graph	-40°C to +85°C	
Maximum Case Temperature			+95°C	
Temperature Coefficient			0.05%/K	
Operating Altitude			3000m	
Operating Humidity	non-condensing		20% - 90% RH max.	
IP Rating			IP20	
Pollution Degree			PD2	
Vibration	according to MIL-STD-202G		10-500Hz, 2G 10min./1cycle, period 60min. along x,y,z axes	
Desire Lifetines	+25°C		300 x 10 <sup>3</sup> hours	
Design Lifetime	+55°C		40 x 10 <sup>3</sup> hours	
MTBF	according to MIL-HDBK-217F, G.B.	+25°C	>1196 x 10 <sup>3</sup> hours	
IVIIDF		+40°C	>955 x 10 <sup>3</sup> hours	

# RAC15-K Series

#### Specifications (measured @ Ta= 25°C, nom. Vin, full load and after warm-up unless otherwise stated)





Certificate Type (Safety)	Report / File Number	Standard
Audio/Video, information and communication technology equipment - Safety requirements	E224736	UL62368-1, 2nd Edition, 2014 CAN/CSA C22.2 Nr. 62368-1-14, 2nd Ed. 2014
Audio/Video, information and communication technology equipment - Safety requirements (CB Scheme)		
Audio/Video, information and communication technology equipment - Safety requirements (LVD)	E491400-A0000-CD-1	EN62368-1:2014 + A11:2017
Household and similar electrical appliances – Safety – Part 1: General requirements	LCS180508046AS	IEC60335-1:2010 + AMD2:2016 + COR1:2016 EN60335-1:2012 + A11:2014 + A13:2017
Safety of power transformers, power supplies, reactors and similar products for supply voltages up to 1100 V (CB Scheme)	F010000001	IEC61558-1:2005 2nd Edition + A1:2009
Safety of power transformers, power supplies, reactors and similar products for supply voltages up to 1100 V	50198090 001	EN61558-1:2005 + A1:2009
Safety of power transformers, power supplies, reactors and similar products for supply voltages up to 1100 V Part 2: Particular requirements (CB Scheme)	50100000 001	IEC61558-2-16:2009 1st Edition + A1:2013
Safety of power transformers, power supplies, reactors and similar products for supply voltages up to 1100 V Part 2: Particular requirements	50198090 001	EN61558-2-16:2009 + A1:2013
EAC	RU-AT.03.67361	TP TC 004/2011
RoHS2+		RoHS-2011/65/EU + AM-2015/863
EMC Compliance	Condition	Standard / Criterion
Low voltage power supplies, d.c. output Part 3: Electromagnetic compatibility (EMC)		IEC/EN61204-3:2018, Class B
Electromagnetic compatibility of multimedia equipment - Emission requirements	without external filter	EN55032:2015, Class B
Electromagnetic compatibility of household appliances, electric tools and similar apparatus - Emission Requirements		EN55014-1:2006 + A2:2011
Information technology equipment - Immunity characters - Limits and methods of measurement		EN55024:2010 + A1:2015
Electromagnetic compatibility of household appliances, electric tools and similar apparatus - Immunity Requirements		EN55014-2:2015

continued on next page

# RAC15-K Series

Specifications (measured @ Ta= 25°C, nom. Vin, full load and after warm-up unless otherwise stated)

EMC Compliance	Condition	Standard / Criterion
ESD Electrostatic discharge immunity test	Air ±8kV, Contact ±4kV	EN61000-4-2:2009, Criteria B
Radiated, radio-frequency, electromagnetic field immunity test	80MHz - 6GHz: 10V/m	
	1.4GHz - 2GHz: 3V/m	EN61000-4-3:2006 + A1:2008, Criteria A
	2.0GHz - 2.7GHz: 1V/m	
Fast Transient and Burst Immunity	AC Port: ±2.0kV	EN61000-4-4:2012. Criteria B
	DC Port: ±2.0kV	
Surge Immunity	AC Port: L-N ±1.0kV	EN61000-4-5:2014 + A1:2017, Criteria B
Surge minunity	DC Port: ±0.5kV	
Immunity to conducted disturbances, induced by radio-frequency fields	AC Port: 10V	EN61000-4-6:2014, Criteria A
	DC Port: 10V	
Power Magnetic Field Immunity	50Hz, 30A/m	EN61000-4-8:2010, Criteria A
	Voltage Dips 20%	EN61000-4-11:2004 + A1:2017, Criteria C
	Voltage Dips 30%	EN61000-4-11:2004 + A1:2017, Criteria C
Voltage Dips and Interruptions	Voltage Dips 60%	EN61000-4-11:2004 + A1:2017, Criteria C
	Voltage Dips 100%	EN61000-4-11:2004 + A1:2017, Criteria B
	Voltage Interruptions > 95%	EN61000-4-11:2004 + A1:2017, Criteria C
Limits of Voltage Fluctuations & Flicker		EN61000-3-3:2013
Limitations on the amount of electromagnetic interference allowed from digital and		FOO 47 OFD Dart 15 Outprart D. Class D.
electronic devices		FCC 47 CFR Part 15 Subpart B, Class B
American National Standard for Methods of Measurement of Radio-Noise Emissions		ANSI C63.4-2014. Class B
from Low-Voltage Electrical and Electronic Equipment in the Range of 9kHz to 40GHz		ANSI C63.4-2014, Class B
Notes:		
Note9: If output is connected to GND, please of	ontact RECOM tech support for	r advice

Parameter	Туре	Value
	case	black plastic, (UL94V-0)
Na-t	potting	silicone, (UL94V-0)
Material	PCB	FR4, (UL94V-0)
	baseplate	black plastic, (UL94V-0)
Dimension (LxWxH)		52.5 x 27.4 x 23.0mm
Weight		60g typ.

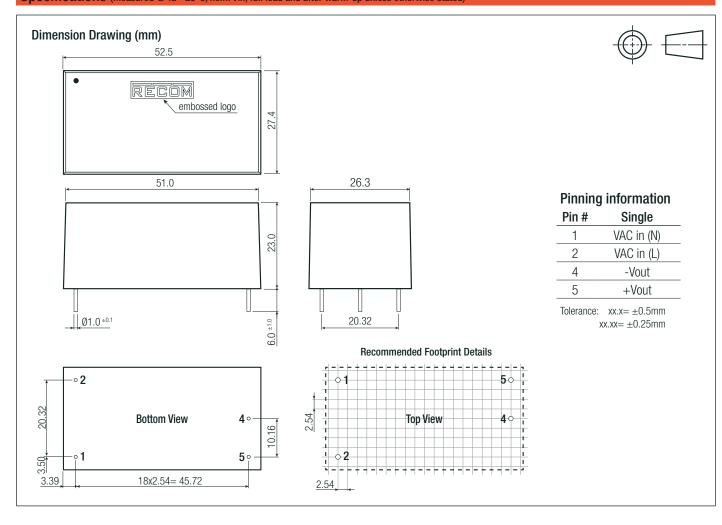
continued on next page



# RAC15-K/W

Specifications (measured @ Ta= 25°C, nom. Vin, full load and after warm-up unless otherwise stated)

#### **Series**



PACKAGING INFORMATION				
Parameter	Туре	Value		
Packaging Dimension (LxWxH)	tube	490.0 x 56.0 x 40.0mm		
Packaging Quantity	tube	15pcs		
Storage Temperature Range		-40°C to +85°C		
Storage Humidity	non-condensing	20% to 90% RH max.		

The product information and specifications may be subject to changes even without prior written notice. The product has been designed for various applications; its suitability lies in the responsibility of each customer. The products are not authorized for use in safety-critical applications without RECOM's explicit written consent. A safety-critical application is an application where a failure may reasonably be expected to endanger or cause loss of life, inflict bodily harm or damage property. The applicant shall indemnify and hold harmless RECOM, its affiliated companies and its representatives against any damage claims in connection with the unauthorized use of RECOM products in such safety-critical applications.