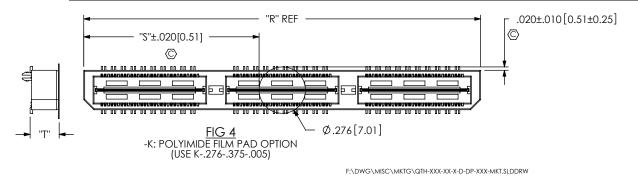


FIG 3

-A: ALIGNMENT PIN OPTION
(GTH-060-05-X-D-DP-A SHOWN)
(FOR -03 THRU -08 LEAD STYLE ONLY)
(SEE TABLE 4, SHT 3)
(DIFFERENT AS SHOWN, OTHERWISE SAME AS FIG 1)

TABLE 5										
No OF POS	"R"				"S"					
	-A, -LC, -FL	-GP	-RT1	-L	-A, -LC, -FL	-GP	-RT1	-L		
-020	.788 [20.00]	1.305 [33.15]	1.438 [36.53]	.906 [23.00]	.256 [6.50]	.515 [13.07]	.581 [14.76]	.315 [7.99]		
-040	1.575 [40.01]	2.093 [53.15]	2.226 [56.53]	1.693 [43.00]	.650 [16.50]	.908 [23.07]	.975 [24.76]	.709 [18.00]		
-060	2.363 [60.01]	2.880 [73.15]	3.013 [76.53]	2.481 [63.00]	1.043 [26.50]	1.302 [33.07]	1.369 [34.76]	1.103 [28.00]		
-080	3.150 [80.01]	3.668 [93.15]	N/A	N/A	1.437 [36.50]	1.696 [43.07]	N/A	N/A		
-100	3.938 [100.01]	4.455 [113.16]	N/A	N/A	1.831 [46.50]	2.090 [53.07]	N/A	N/A		

TABLE 6					
STYLE	"T"				
-01	.173[4.39]				
-02	.291[7.39]				
-03	.409[10.39]				
-04	.605[15.37]				
-09	.527[13.39]				
-10	.566[14.39]				



* PROPRIETARY NOTE * THIS DOCUMENT CONTAINS CONFIDENTIAL AND PROPRIETARY INFORMATION AND ALL DESIGN, MANUFACTURING, REPRODUCTION, USE, PATENT RIGHTS AND SALES RIGHTS ARE EXPRESTLY RESERVED BY SAMTEC, INC. THIS DOCUMENT SHALL NOT BE DISCLOSED, IN WHOLE OR PART. TO ANY UNAUNTHORIZED PERSON OR REITING.

INC. THIS DUCUMENT SHALL NOT BE DISCLUSE, IN WHOLE
OR PART, TO ANY UNAUTHORIZED PERSON OR ENTITY NOR
REPRODUCED, TRANSFERRED OR INCORPORATED IN ANY
OTHER PROJECT IN ANY MANNER WITHOUT THE EXPRESS
WRITTEN CONSENT OF SAMTEC. INC.

DO NOT SCALE DRAWING

SHEET SCALE: 1.75:1



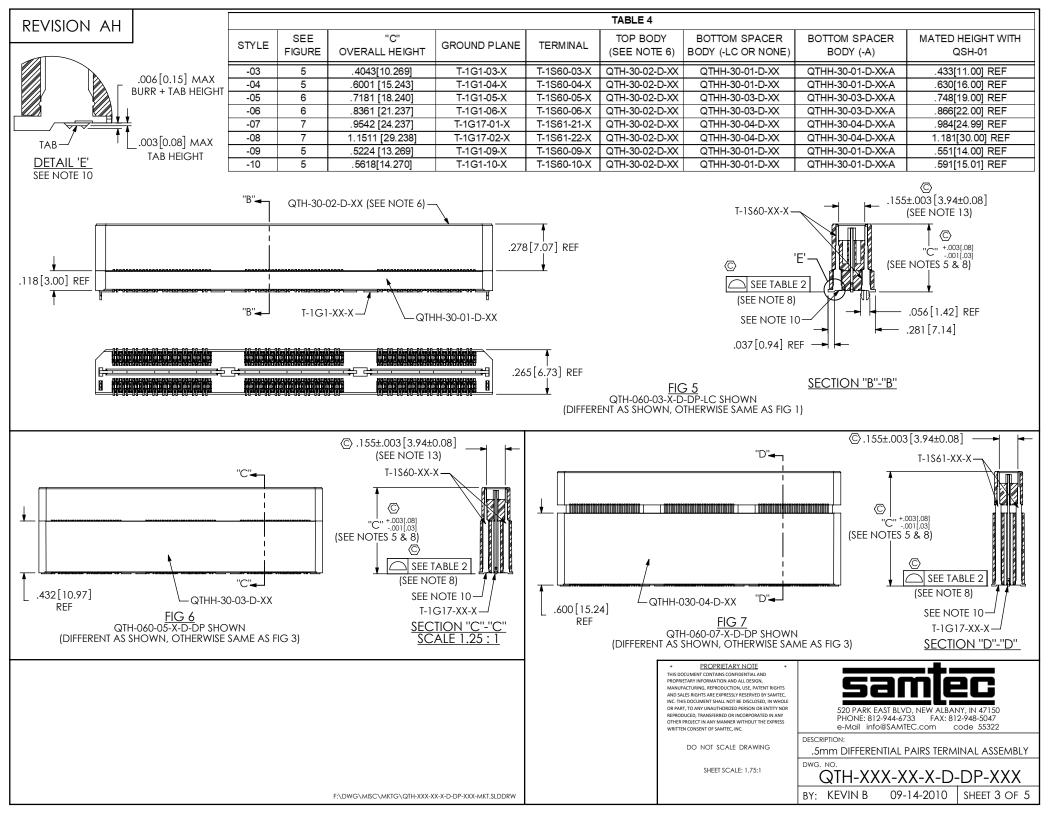
520 PARK EAST BLVD, NEW ALBANY, IN 47150 PHONE: 812-944-6733 FAX: 812-948-5047 e-Mail info@SAMTEC.com code 55322

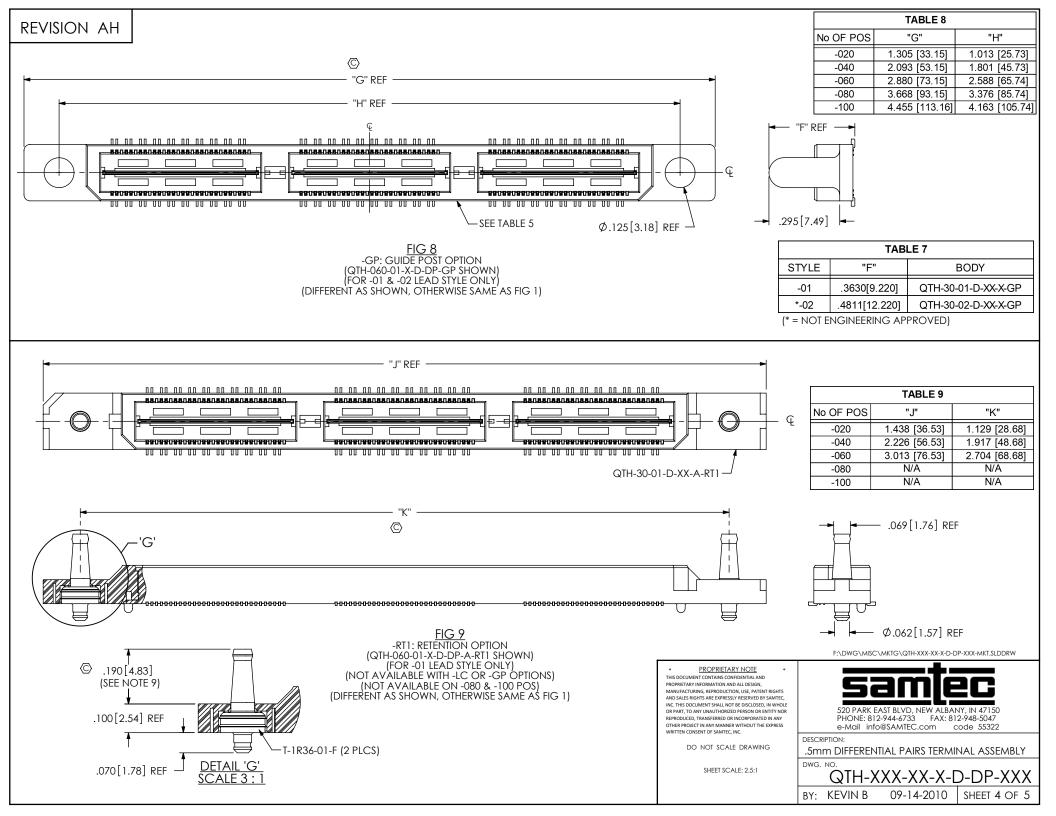
DESCRIPTION:

.5mm DIFFERENTIAL PAIRS TERMINAL ASSEMBLY

QTH-XXX-XX-X-D-DP-XXX

BY: KEVIN B 09-14-2010 SHEET 2 OF 5







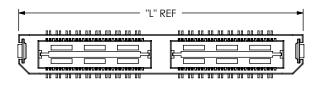
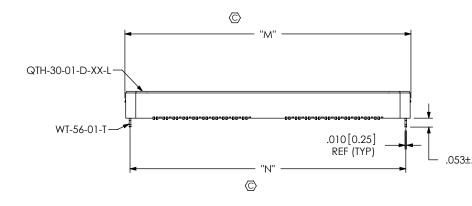


FIG 10

-L: LATCHING OPTION
(QTH-040-01-X-DP-L SHOWN)
(AVAILABLE ON -01 LEAD STYLE ONLY)
(NOT AVAILABLE WITH -LC, -GP, -FL, OR -RT1 OPTIONS)
(40 POS MAX)
(DIFFERENT AS SHOWN, OTHERWISE SAME AS FIG 1)



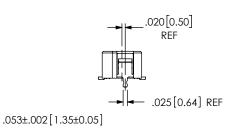
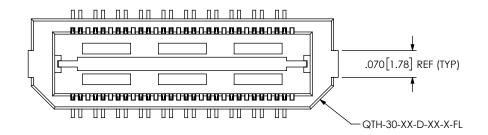
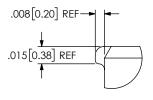
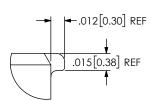


TABLE 10									
No OF POS	"L"	"M"	"N"						
-020	.906 [23.01]	.915 [23.24]	.854 [21.69]						
-040	1.694 [43.01]	1.703 [43.24]	1.642 [41.69]						
*-060	2.481 [63.02]	2.490 [63.25]	2.429 [61.70]						
-080	N/A	N/A	N/A						
-100	N/A	N/A	N/A						

* = NOT RELEASED







DETAIL 'H' SCALE 12: DETAIL 'J' SCALE 12 :

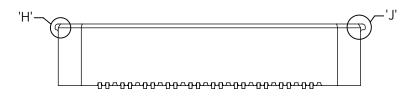


FIG 11
-FL: FRICTION LOCKS
(NOT AVAILABLE WITH -GP OPTION)
(DIFFERENT AS SHOWN, OTHERWISE SAME AS FIG 1)

PROPRIETARY NOTE

THIS DOCUMENT CONTAINS CONTRIBETAL AND
PROPRIETARY INFORMATION AND ALL DESIGN.

MARKINATURING, PERPODUCTION, USE, PATENT RIGHTS
AND SALES RIGHTS ARE EXPRESSLY RESERVED BY SAMTE,
INC. THIS DOCUMENT SHALL NOT BE DISCLOSED, BY MERCE
OR PART, TO ANY UNAUTHORIZED PERSON OR ENTITY NOR
PERPODULET THANSESPERFOR DISCROPRIETATION AND
PERPODULETS THANSESPERFOR DISCROPRIETATION AND

REPRODUCED, TRANSFERRED OR INCORPORATED IN ANY OTHER PROJECT IN ANY MANNER WITHOUT THE EXPRESS WRITTEN CONSENT OF SAMTEC, INC.

DO NOT SCALE DRAWING

SHEET SCALE: 2.5:1



520 PARK EAST BLVD, NEW ALBANY, IN 47150 PHONE: 812-944-6733 FAX: 812-948-5047 e-Mail info@SAMTEC.com code 55322

DESCRIPTION:

.5mm DIFFERENTIAL PAIRS TERMINAL ASSEMBLY

DWG NO

QTH-XXX-XX-X-D-DP-XXX

BY: KEVIN B 09-14-2010 SHEET 5 OF 5

F:\DWG\MISC\MKTG\QTH-XXX-XX-D-DP-XXX-MKT.SLDDRW