572 SERIES

WATERPROOF WIRE TO WIRE & WIRE TO BOARD CONNECTORS

Features:

- 5.8mm pitch, rated current: 10A max
- Fully waterproof with double latch solution
- Available in wire to wire and wire to board options
- Available in 1, 2, or 3 positions
- True crimp and poke solution
- Internal polarization to prevent mismating
- Available with wire already installed
- Wide range of wire sizes available
- Waterproof Grade: IP67 Certified

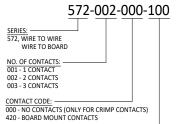
Specifications:

F HS
COMPLIANT



No. of Positions	1, 2, 3	
Pitch	5.8 mm	
Rated Voltage	300 V	
Rated Current	10 amps maximum	
Withstanding Voltage	1700 V AC (rms)	
Contact Resistance	10 milliohms maximum	
Insulation Resistance	1000 megaohms minimum/DC 500 V	
Operating Temperature	-40°C to +105°C	
PCB Thickness	1.6 mm	

Ordering Code:



STYLE:

 SIYLE:

 101 - WHITE MALE HOUSING (ONLY FOR BOARD MOUNT CONTACTS)

 301 - BLUE MALE HOUSING (ONLY FOR BOARD MOUNT CONTACTS)

 100 - WHITE MALE HOUSING FOR CRIMP CONTACTS

 300 - BLUE MALE HOUSING FOR CRIMP CONTACTS

 200 - WHITE FEMALE HOUSING FOR CRIMP CONTACTS

 200 - WHITE FEMALE HOUSING FOR CRIMP CONTACTS

 400 - BLUE FEMALE HOUSING FOR CRIMP CONTACTS

Materials:

Crimp & Poke	Housing	PBT, UL 94V-0
	Contact	Ph. Brz. or Brass
PCB Header	Housing	PBT with Glass, UL 94V-0
	Contact	Brass
Contact Plating		Tin Plating
Wire & Housing Seals		Silicone Rubber

Wire Seal:

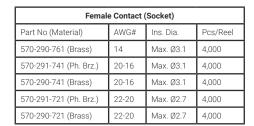
Part No.	Wire O.D.	Color	AWG#	Ø Dia.	Height
570-260-001	Ø1.7~Ø2.1	Black	22	Ø 5.0	6.0
570-260-002	Ø2.1~Ø2.7	Light Blue	22-20	Ø 5.0	6.0
570-260-003	Ø2.1~Ø2.7	Blue	22-20	Ø 5.0	6.7
570-260-004	Ø2.7~Ø3.1	Brown	20-14	Ø 4.9	5.0

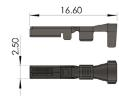
Crimp Contact:

1.53

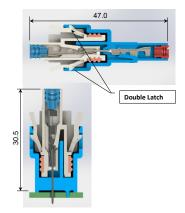
Male Contact (Pin)			
Part No (Material)	AWG#	Ins. Dia.	Pcs/Reel
570-290-751 (Brass)	14	Max. Ø3.1	4,000
570-291-731 (Ph. Brz.)	20-16	Max. Ø3.1	4,000
570-290-731 (Brass)	20-16	Max. Ø3.1	4,000
570-290-711 (Brass)	22-20	Max. Ø2.7	4,000

23





Assembly Layout:



O DIA		HEIGHT
570-260-001	570-260-003	

570-260-004

570-260-002



572 SERIES

WIRE TO WIRE / WIRE TO BOARD 5.8MM PITCH



Male Housing:



572-003-000-XXX



572-005-000-XXX



Male Housing:


Housing Color:	XXX:
White	100
Blue	300

Female Housing:

572-002-000-XXX



572-003-000-XXX



572-005-000-XXX




Female Housing:


Housing Color:	YYY:
White	200
Blue	400

PCB Header


572-002-420-XXX



572-003-420-XXX



572-005-420-XXX



PCB Header:

Housing Color:	XXX:
White	101
Blue	301

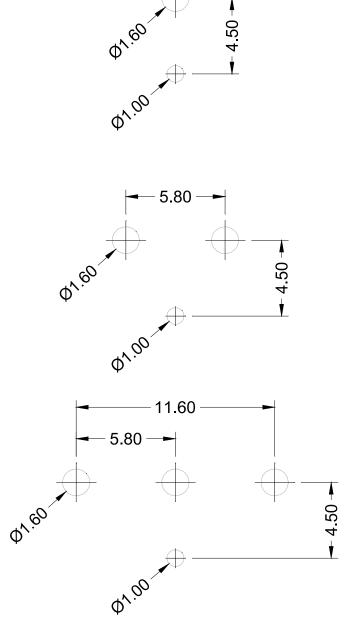




Recommended PCB Layout

572 SERIES - 1P





572 SERIES - 3P