








SMT Power Inductors - DO3316H Series





Part number ¹	L² (µH)	% tol ³	DCR max (Ohms)	SRF ⁴ typ (MHz)	Isat⁵ (A)	Irms ⁶ (A)
DO3316H-121ML_	0.12	20	0.0015	200	28	17
DO3316H-331ML_	0.33	20	0.002	200	20	16
DO3316H-681ML_	0.68	20	0.005	200	13	12
DO3316H-102ML_	1.0	20	0.006	100	11	10
DO3316H-152ML_	1.5	20	0.008	90	9.0	9.0
DO3316H-222_L_	2.2	20 ,10	0.011	80	7.8	7.4
DO3316H-272_L_	2.7	20 ,10	0.012	65	7.0	6.6
DO3316H-332_L_	3.3	20 ,10	0.014	60	6.4	5.9
DO3316H-392_L_	3.9	20 ,10	0.015	50	5.9	5.3
DO3316H-472_L_	4.7	20 ,10	0.018	45	5.4	4.8

Soldered self-leaded construction for excellent solderability.

• Very low DCR values and excellent current handling

Designer's Kit C326 contains 3 of each part

Core material Ferrite

Core and winding loss See www.coilcraft.com/coreloss Terminations RoHS compliant tin-silver-copper over copper. Other terminations available at additional cost. Weight 0.95– 1.25 g

Ambient temperature -40°C to +85°C with Irms current Maximum part temperature +125°C (ambient + temp rise). Derating. Storage temperature Component: -40°C to +125°C. Tape and reel packaging: -40°C to +80°C

Resistance to soldering heat Max three 40 second reflows at +260°C, parts cooled to room temperature between cycles Moisture Sensitivity Level (MSL) 1 (unlimited floor life at <30°C / 85% relative humidity)

Failures in Time (FIT) / Mean Time Between Failures (MTBF)38 per billion hours / 26,315,789 hours, calculated per Telcordia SR-332Packaging750 per 13" reelPlastic tape: 24 mm wide,0.35 mm thick, 12 mm pocket spacing, 6.4 mm pocket depthPCB washingTested to MIL-STD-202 Method 215 plus an additionalaqueous wash. See Doc787_PCB_Washing.pdf.

1. When ordering, specify tolerance, termination and packaging codes:

DO3316H-472前亡

- Tolerance:M = 20%, K = 10% (Table shows stock tolerances in bold.)Termination:L = RoHS compliant tin-silver-copper over copper.
- Special order: S = non-RoHS tin-lead (63/37).
- Packaging:
 D = 13" machine-ready reel. EIA-481 embossed plastic tape (750 parts per full reel).
 - B = Less than full reel. In tape, but not machine ready.
 To have a leader and trailer added (\$25 charge), use code letter C instead.
- Inductance tested at 100 kHz, 0.1 Vrms, 0 Adc using an Agilent/HP 4263B LCR meter or equivalent.
- 3. Tolerances in bold are stocked for immediate shipment.
- 4. SRF measured using Agilent/HP 8753D network analyzer.
- 5. DC current at 25°C that causes an inductance drop of 10% (typ) from its value without current. Click for temperature derating information.
- Current that causes a 40°C temperature rise from 25°C ambient. This information is for reference only and does not represent absolute maximum ratings. Click for temperature derating information

7. Electrical specifications at 25°C.

Refer to Doc 362 "Soldering Surface Mount Components" before soldering.



 US
 +1-847-639-6400
 sales@coilcraft.com

 UK
 +44-1236-730595
 sales@coilcraft-europe.com

 Taiwan
 +886-2-2264
 3646
 sales@coilcraft.com.tw

 China
 +86-21-6218
 8074
 sales@coilcraft.com.cn

 Singapore
 + 65-6484
 8412
 sales@coilcraft.com.sg



Document 196-1 Revised 02/20/17

© Coilcraft Inc. 2017 This product may not be used in medical or high risk applications without prior Coilcraft approval. Specification subject to change without notice. Please check web site for latest information.



100

10

0.1

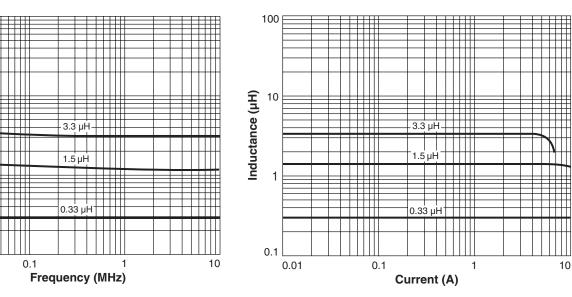
0.01

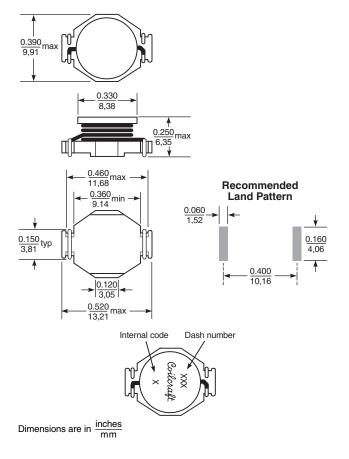
Inductance (µH)

SMT Power Inductors - DO3316H Series



Typical Lvs Current







US +1-847-639-6400 sales@coilcraft.com UK +44-1236-730595 sales@coilcraft-europe.com Taiwan +886-2-2264 3646 sales@coilcraft.com.tw China +86-21-6218 8074 sales@coilcraft.com.cn Singapore + 65-6484 8412 sales@coilcraft.com.sg Document 196-2 Revised 02/20/17

© Coilcraft Inc. 2017 This product may not be used in medical or high risk applications without prior Coilcraft approval. Specification subject to change without notice. Please check web site for latest information.